

Document Title	SOME/IP Service Discovery Protocol Specification
Document Owner	AUTOSAR
Document Responsibility	AUTOSAR
Document Identification No	802

Document Status	Final
Part of AUTOSAR Standard	Foundation
Part of Standard Release	1.4.0

Document Change History			
Date Release Changed by Description		Description	
2018-03-29	1.4.0	AUTOSAR Release Management	 No content changes
2017-12-08	1.3.0	AUTOSAR Release Management	 minor changes
2017-10-27	1.2.0	AUTOSAR Release Management	 Editorial changes
2017-03-31	1.1.0	AUTOSAR Release Management	 Configuration Parameters SD_PORT and SD_MULTICAST_IP are added and defined Rules relating to Options are reordered
2016-11-30	1.0.0	AUTOSAR Release Management	Initial Release



Disclaimer

This work (specification and/or software implementation) and the material contained in it, as released by AUTOSAR, is for the purpose of information only. AUTOSAR and the companies that have contributed to it shall not be liable for any use of the work.

The material contained in this work is protected by copyright and other types of intellectual property rights. The commercial exploitation of the material contained in this work requires a license to such intellectual property rights.

This work may be utilized or reproduced without any modification, in any form or by any means, for informational purposes only. For any other purpose, no part of the work may be utilized or reproduced, in any form or by any means, without permission in writing from the publisher.

The work has been developed for automotive applications only. It has neither been developed, nor tested for non-automotive applications.

The word AUTOSAR and the AUTOSAR logo are registered trademarks.



Table of Contents

1	Introduction and overview	5
	 1.1 Protocol purpose and objectives	5 5 5
	1.3 Dependencies 1.3.1 Dependencies to other protocol layers	5 5
2	Protocol Requirements	7
	2.1 Requirements Traceability	7
3	Acronyms and Abbreviations	15
4	Protocol specification	17
	 4.1 SOME/IP Service Discovery (SOME/IP-SD) 4.1.1 General 4.1.1 Terms and Definitions 4.1.2 SOME/IP-SD Message Format 4.1.2 General Requirements 4.1.2.1 General Requirements 4.1.2.2 SOME/IP-SD Header 4.1.2.3 Entry Format 4.1.2.4 Options Format 4.1.2.5 Service Entries 4.1.2.6 Endpoint Handling for Services and Events 4.1.3 Service Discovery Messages 4.1.4 Service Discovery Communication Behavior 4.1.4.1 Startup Behavior 4.1.4.2 Server Answer Behavior 4.1.4.3 Shutdown Behavior 4.1.4.4 State Machines 4.1.4.5 SOME/IP-SD Mechanisms and Errors 4.1.4.6 Error Handling 4.1.5 Announcing non-SOME/IP protocols with SOME/IP-SD 4.1.6 Publish/Subscribe with SOME/IP and SOME/IP-SD 4.1.7 Reserved and special identifiers for SOME/IP and SOME/IP-SD 	$\begin{array}{c} 17\\17\\17\\17\\20\\23\\26\\39\\42\\45\\47\\48\\49\\51\\55\\57\\66\\\end{array}$
5	Configuration Parameters	68
6	Protocol Usage	69
	 6.1 Security Considerations for SOME/IP-SD Options 6.2 Mandatory Feature Set and Basic Behavior 6.3 Migration and Compatibility 6.3.1 Supporting multiple versions of the same service. 	69 69 72 72



AUTOSAR SOME/IP Service Discovery Protocol Specification AUTOSAR FO Release 1.4.0

7 References

74



Introduction and overview 1

This protocol specification specifies the format, message sequences and semantics of the Protocol SOME/IP Service Discovery (SOME/IP-SD).

The main tasks of the Service Discovery Protocol are communicating the availability functional entities called services in the in-vehicle communication as well as controlling the send behavior of event messages. This allows sending only event messages to receivers requiring them (Publish/Subscribe). The solution described here is also known as SOME/IP-SD (Scalable service-Oriented MiddlewarE over IP - Service Discovery).

Protocol purpose and objectives 1.1

SOME/IP-SD is used to

- Locate service instances.
- Detect if service instances are running.
- Implement the Publish/Subscribe handling.

1.2 Applicability of the protocol

SOME/IP SD can be used for service discovery in automotive vehicle networks.

1.2.1 Constraints and assumptions

Currently SOME/IP-SD supports only IP based communication.

1.3 Dependencies

1.3.1 Dependencies to other protocol layers

SOME/IP-SD depends on SOME/IP. SOME/IP itself supports both TCP and UDP communications but SOME/IP SD is constraint to use SOME/IP only over UDP (See [PRS SOMEIPSD 00220]).






Figure 1.1: SOME/IP-SD Dependencies to other protocol layers



Protocol Requirements 2

2.1 Requirements Traceability

Feature	Description	Satisfied by
[RS_SOMEIPSD_00001]	SOME/IP Service Discovery Protocol	[PRS_SOMEIPSD_00151]
	shall be used on top of SOME/IP	[PRS_SOMEIPSD_00152]
	Protocol	[PRS_SOMEIPSD_00153]
		[PRS_SOMEIPSD_00154]
		[PRS_SOMEIPSD_00155]
		[PRS_SOMEIPSD_00156]
		[PRS_SOMEIPSD_00157]
		[PRS_SOMEIPSD_00158]
		[PRS_SOMEIPSD_00159]
		[PRS_SOMEIPSD_00160]
		[PRS_SOMEIPSD_00161]
		[PRS_SOMEIPSD_00162]
		[PRS_SOMEIPSD_00163]
		[PRS_SOMEIPSD_00164]
		[PRS_SOMEIPSD_00250]
		[PRS_SOMEIPSD_00251]
		[PRS_SOMEIPSD_00252]
		[PRS_SOMEIPSD_00600]
[RS SOMEIPSD 00002]	SOME/IP Service Discovery Protocol	[PRS_SOMEIPSD_00256]
• •	shall support unicast messages	[PRS_SOMEIPSD_00259]
		[PRS_SOMEIPSD_00540]
		[PRS_SOMEIPSD_00601]
		[PRS_SOMEIPSD_00602]
		[PRS_SOMEIPSD_00631]
		[PRS_SOMEIPSD_00700]
		[PRS_SOMEIPSD_00701]
		[PRS_SOMEIPSD_00702]
[RS SOMEIPSD 00003]	SOME/IP Service Discovery Protocol	[PRS_SOMEIPSD_00238]
• – – •	shall support multicast messages	[PRS_SOMEIPSD_00239]
		[PRS_SOMEIPSD_00256]
		[PRS_SOMEIPSD_00323]
		[PRS_SOMEIPSD_00324]
		[PRS_SOMEIPSD_00325]
		[PRS_SOMEIPSD_00326]
		[PRS_SOMEIPSD_00327]
		[PRS_SOMEIPSD_00329]
		[PRS_SOMEIPSD_00331]
		[PRS_SOMEIPSD_00332]
		[PRS_SOMEIPSD_00333]
		[PRS_SOMEIPSD_00334]
		[PRS_SOMEIPSD_00336]
		[PRS_SOMEIPSD_00545]
		[PRS_SOMEIPSD_00601]
		[PRS_SOMEIPSD_00603]
		[PRS_SOMEIPSD_00631]



[RS SOMEIPSD 00004]	SOME/IP Service Discovery Protocol	[PRS_SOMEIPSD_00437]
	shall support SOME/IP and	[PRS_SOMEIPSD_00438]
	non-SOME/IP services	[PRS_SOMEIPSD_00439]
		[PRS_SOMEIPSD_00440]
[RS_SOMEIPSD_00005]	SOME/IP Service Discovery Protocol	[PRS_SOMEIPSD_00512]
	shall support different versions of the	
	same service	
[RS SOMEIPSD 00006]	SOME/IP Service Discovery Protocol	[PRS_SOMEIPSD_00253]
	shall define the format of the Service	
		[PRS_SOMEIPSD_00254]
	Discovery message	[PRS_SOMEIPSD_00255]
		[PRS_SOMEIPSD_00258]
		[PRS_SOMEIPSD_00261]
		[PRS_SOMEIPSD_00262]
		[PRS_SOMEIPSD_00263]
		[PRS_SOMEIPSD_00264]
		[PRS_SOMEIPSD_00265]
		[PRS_SOMEIPSD_00266]
		[PRS_SOMEIPSD_00267]
		[PRS_SOMEIPSD_00268]
		[PRS_SOMEIPSD_00269]
		[PRS_SOMEIPSD_00270]
		[PRS_SOMEIPSD_00271]
		[PRS_SOMEIPSD_00273]
		[PRS_SOMEIPSD_00274]
		[PRS_SOMEIPSD_00276]
		[PRS_SOMEIPSD_00277]
		[PRS_SOMEIPSD_00278]
		[PRS_SOMEIPSD_00279]
		[PRS_SOMEIPSD_00280]
		[PRS_SOMEIPSD_00281]
		[PRS_SOMEIPSD_00282]
		[PRS_SOMEIPSD_00283]
		[PRS_SOMEIPSD_00284]
		[PRS_SOMEIPSD_00285]
		[PRS_SOMEIPSD_00286]
		[PRS_SOMEIPSD_00287]
		[PRS_SOMEIPSD_00289]
		[PRS_SOMEIPSD_00305]
		[PRS_SOMEIPSD_00306]
		[PRS_SOMEIPSD_00307]
		[PRS_SOMEIPSD_00308]
		[PRS_SOMEIPSD_00310]
		[PRS_SOMEIPSD_00314]
		[PRS_SOMEIPSD_00315]
		[PRS_SOMEIPSD_00317]
		[PRS_SOMEIPSD_00319]
		[PRS_SOMEIPSD_00320]
		[PRS_SOMEIPSD_00321]
		[PRS_SOMEIPSD_00380]
		[PRS_SOMEIPSD_00547]
		[PRS_SOMEIPSD_00548]
		[PRS_SOMEIPSD_00549]
		[PRS_SOMEIPSD_00550]
		[PRS_SOMEIPSD_00551]
		[PRS_SOMEIPSD_00552]
		-



[RS SOMEIPSD 00007]	SOME/IP Service Discovery Protocol	[PRS_SOMEIPSD_00554] [PRS_SOMEIPSD_00555] [PRS_SOMEIPSD_00556] [PRS_SOMEIPSD_00557] [PRS_SOMEIPSD_00559] [PRS_SOMEIPSD_00650] [PRS_SOMEIPSD_00651] [PRS_SOMEIPSD_00653] [PRS_SOMEIPSD_00654] [PRS_SOMEIPSD_00710] [PRS_SOMEIPSD_00807]
	shall define ordered feature sets for	[PRS_SOMEIPSD_00496] [PRS_SOMEIPSD_00497]
	compliance of implementations	[PRS_SOMEIPSD_00498]
		[PRS_SOMEIPSD_00500]
		[PRS_SOMEIPSD_00501]
		[PRS_SOMEIPSD_00502]
		[PRS_SOMEIPSD_00503]
		[PRS_SOMEIPSD_00504]
		[PRS_SOMEIPSD_00821]
[RS_SOMEIPSD_00008]	SOME/IP Service Discovery Protocol	[PRS_SOMEIPSD_00350]
	shall support to find the location of	[PRS_SOMEIPSD_00351]
	service instances	[PRS_SOMEIPSD_00496] [PRS_SOMEIPSD_00500]
		[PRS_SOMEIPSD_00500]
		[PRS_SOMEIPSD_00512]
		[PRS_SOMEIPSD_00528]
		[PRS_SOMEIPSD_00583]
[RS_SOMEIPSD_00009]	SOME/IP Service Discovery Protocol	[PRS_SOMEIPSD_00277]
	shall support to transport text-based	,
	names of services	



[RS_SOMEIPSD_00010]	SOME/IP Service Discovery Protocol	[PRS_SOMEIPSD_00220]
	shall provide support to transport	[PRS_SOMEIPSD_00305]
	optional data	[PRS_SOMEIPSD_00306]
		[PRS_SOMEIPSD_00307]
		[PRS_SOMEIPSD_00308]
		[PRS_SOMEIPSD_00310]
		[PRS_SOMEIPSD_00314]
		[PRS_SOMEIPSD_00315]
		[PRS_SOMEIPSD_00317]
		[PRS_SOMEIPSD_00319]
		[PRS_SOMEIPSD_00320]
		[PRS_SOMEIPSD_00321]
		[PRS_SOMEIPSD_00380]
		[PRS_SOMEIPSD_00547]
		[PRS_SOMEIPSD_00548]
		[PRS_SOMEIPSD_00549]
		[PRS_SOMEIPSD_00550]
		[PRS_SOMEIPSD_00551]
		[PRS_SOMEIPSD_00552]
		[PRS_SOMEIPSD_00554]
		[PRS_SOMEIPSD_00555]
		[PRS_SOMEIPSD_00556]
		[PRS_SOMEIPSD_00557]
		[PRS_SOMEIPSD_00558]
		[PRS_SOMEIPSD_00559]
		[PRS_SOMEIPSD_00650]
		[PRS_SOMEIPSD_00651]
		[PRS_SOMEIPSD_00653]
		[PRS_SOMEIPSD_00654]
		[PRS_SOMEIPSD_00710]
		[PRS_SOMEIPSD_00807]
[RS_SOMEIPSD_00011]	SOME/IP Service Discovery Protocol	[PRS_SOMEIPSD_00542]
	shall provide support for load balancing	[PRS_SOMEIPSD_00544]
		[PRS_SOMEIPSD_00584]
		[PRS_SOMEIPSD_00711]
		[PRS_SOMEIPSD_00712]
		[PRS_SOMEIPSD_00713]
[RS SOMEIPSD 00012]	SOME/IP Service Discovery Protocol	[PRS_SOMEIPSD_00133]
	shall support to detect whether service	[PRS_SOMEIPSD_00397]
	instances are active	[PRS_SOMEIPSD_00427]



[RS_SOMEIPSD_00013]	SOME/IP Service Discovery Protocol	[PRS_SOMEIPSD_00355]
	shall support to offer published services	[PRS_SOMEIPSD_00356]
		[PRS_SOMEIPSD_00357]
		[PRS_SOMEIPSD_00358]
		[PRS_SOMEIPSD_00359]
		[PRS_SOMEIPSD_00360]
		[PRS_SOMEIPSD_00361]
		[PRS_SOMEIPSD_00362]
		[PRS_SOMEIPSD_00443]
		[PRS_SOMEIPSD_00446]
		[PRS_SOMEIPSD_00457]
		[PRS_SOMEIPSD_00480]
		[PRS_SOMEIPSD_00481]
		[PRS_SOMEIPSD_00496]
		[PRS_SOMEIPSD_00500]
		[PRS_SOMEIPSD_00504]
		[PRS_SOMEIPSD_00512]
		[PRS_SOMEIPSD_00529]
		[PRS_SOMEIPSD_00530]
		[PRS_SOMEIPSD_00583]
		[PRS_SOMEIPSD_00801]
		[PRS_SOMEIPSD_00802]
		[PRS_SOMEIPSD_00821]
[RS_SOMEIPSD_00014]	SOME/IP Service Discovery Protocol	[PRS_SOMEIPSD_00363]
[shall support to stop offering services	[PRS_SOMEIPSD_00364]
		[PRS_SOMEIPSD_00443]
		[PRS_SOMEIPSD_00446]
		[PRS_SOMEIPSD_00496]
		[PRS_SOMEIPSD_00500]
		[PRS_SOMEIPSD_00583]
[RS_SOMEIPSD_00015]	SOME/IP Service Discovery Protocol	[PRS_SOMEIPSD_00120]
• •	shall support to subscribe to events	[PRS_SOMEIPSD_00121]
		[PRS_SOMEIPSD_00122]
		[PRS_SOMEIPSD_00123]
		[PRS_SOMEIPSD_00385]
		[PRS_SOMEIPSD_00386]
		[PRS_SOMEIPSD_00387]
		[PRS_SOMEIPSD_00390]
		[PRS_SOMEIPSD_00391]
		[PRS_SOMEIPSD_00392]
		[PRS_SOMEIPSD_00393]
		[PRS_SOMEIPSD_00394]
		[PRS_SOMEIPSD_00394] [PRS_SOMEIPSD_00443]
		[PRS_SOMEIPSD_00394] [PRS_SOMEIPSD_00443] [PRS_SOMEIPSD_00446]
		[PRS_SOMEIPSD_00394] [PRS_SOMEIPSD_00443] [PRS_SOMEIPSD_00446] [PRS_SOMEIPSD_00449]
		[PRS_SOMEIPSD_00394] [PRS_SOMEIPSD_00443] [PRS_SOMEIPSD_00446] [PRS_SOMEIPSD_00449] [PRS_SOMEIPSD_00450]
		[PRS_SOMEIPSD_00394] [PRS_SOMEIPSD_00443] [PRS_SOMEIPSD_00446] [PRS_SOMEIPSD_00449] [PRS_SOMEIPSD_00450] [PRS_SOMEIPSD_00453]
		[PRS_SOMEIPSD_00394] [PRS_SOMEIPSD_00443] [PRS_SOMEIPSD_00446] [PRS_SOMEIPSD_00449] [PRS_SOMEIPSD_00450] [PRS_SOMEIPSD_00453] [PRS_SOMEIPSD_00457]
		[PRS_SOMEIPSD_00394] [PRS_SOMEIPSD_00443] [PRS_SOMEIPSD_00446] [PRS_SOMEIPSD_00449] [PRS_SOMEIPSD_00450] [PRS_SOMEIPSD_00453] [PRS_SOMEIPSD_00457] [PRS_SOMEIPSD_00461]
		[PRS_SOMEIPSD_00394] [PRS_SOMEIPSD_00443] [PRS_SOMEIPSD_00446] [PRS_SOMEIPSD_00449] [PRS_SOMEIPSD_00450] [PRS_SOMEIPSD_00453] [PRS_SOMEIPSD_00457] [PRS_SOMEIPSD_00461] [PRS_SOMEIPSD_00462]
		[PRS_SOMEIPSD_00394] [PRS_SOMEIPSD_00443] [PRS_SOMEIPSD_00446] [PRS_SOMEIPSD_00449] [PRS_SOMEIPSD_00450] [PRS_SOMEIPSD_00453] [PRS_SOMEIPSD_00461] [PRS_SOMEIPSD_00462] [PRS_SOMEIPSD_00463]
		[PRS_SOMEIPSD_00394] [PRS_SOMEIPSD_00443] [PRS_SOMEIPSD_00443] [PRS_SOMEIPSD_00449] [PRS_SOMEIPSD_00449] [PRS_SOMEIPSD_00450] [PRS_SOMEIPSD_00457] [PRS_SOMEIPSD_00461] [PRS_SOMEIPSD_00463] [PRS_SOMEIPSD_00464]
		[PRS_SOMEIPSD_00394] [PRS_SOMEIPSD_00443] [PRS_SOMEIPSD_00446] [PRS_SOMEIPSD_00449] [PRS_SOMEIPSD_00450] [PRS_SOMEIPSD_00453] [PRS_SOMEIPSD_00461] [PRS_SOMEIPSD_00462] [PRS_SOMEIPSD_00463]



[RS_SOMEIPSD_00016]	SOME/IP Service Discovery Protocol shall support to deny subscriptions	[PRS_SOMEIPSD_00467] [PRS_SOMEIPSD_00470] [PRS_SOMEIPSD_00472] [PRS_SOMEIPSD_00484] [PRS_SOMEIPSD_00486] [PRS_SOMEIPSD_00487] [PRS_SOMEIPSD_00488] [PRS_SOMEIPSD_00488] [PRS_SOMEIPSD_00488] [PRS_SOMEIPSD_00488] [PRS_SOMEIPSD_00489] [PRS_SOMEIPSD_00489] [PRS_SOMEIPSD_00490] [PRS_SOMEIPSD_00500] [PRS_SOMEIPSD_00501] [PRS_SOMEIPSD_00501] [PRS_SOMEIPSD_00501] [PRS_SOMEIPSD_00501] [PRS_SOMEIPSD_00571] [PRS_SOMEIPSD_00570] [PRS_SOMEIPSD_00571] [PRS_SOMEIPSD_00577] [PRS_SOMEIPSD_00577] [PRS_SOMEIPSD_00573] [PRS_SOMEIPSD_00703] [PRS_SOMEIPSD_00703] [PRS_SOMEIPSD_00821] [PRS_SOMEIPSD_00823] [PRS_SOMEIPSD_00443] [PRS_SOMEIPSD_00443] [PRS_SOMEIPSD_00446] [PRS_SOMEIPSD_00446] [PRS_SOMEIPSD_00446] [PRS_SOMEIPSD_00466]
[RS_SOMEIPSD_00017]	SOME/IP Service Discovery Protocol shall support to stop subscriptions to events	[PRS_SOMEIPSD_00583] [PRS_SOMEIPSD_00388] [PRS_SOMEIPSD_00389] [PRS_SOMEIPSD_00427] [PRS_SOMEIPSD_00427] [PRS_SOMEIPSD_00427] [PRS_SOMEIPSD_00428] [PRS_SOMEIPSD_00429] [PRS_SOMEIPSD_00430] [PRS_SOMEIPSD_00431] [PRS_SOMEIPSD_00432] [PRS_SOMEIPSD_00452] [PRS_SOMEIPSD_00453] [PRS_SOMEIPSD_00454] [PRS_SOMEIPSD_00454] [PRS_SOMEIPSD_00500] [PRS_SOMEIPSD_00574] [PRS_SOMEIPSD_00751] [PRS_SOMEIPSD_00752]
[RS_SOMEIPSD_00018]	SOME/IP Service Discovery Protocol shall support reboot detection of service providers	[PRS_SOMEIPSD_00503]



[RS_SOMEIPSD_00019]	SOME/IP Service Discovery Protocol	[PRS_SOMEIPSD_00124]
	shall standardize error handling	[PRS_SOMEIPSD_00125]
		[PRS_SOMEIPSD_00126]
		[PRS_SOMEIPSD_00127]
		[PRS_SOMEIPSD_00128]
		[PRS_SOMEIPSD_00129]
		[PRS_SOMEIPSD_00130]
		[PRS_SOMEIPSD_00131]
		[PRS_SOMEIPSD_00132]
		[PRS_SOMEIPSD_00454]
		[PRS_SOMEIPSD_00803]
[RS_SOMEIPSD_00020]	SOME/IP Service Discovery Protocol	[PRS_SOMEIPSD_00452]
	shall support TTL	[PRS_SOMEIPSD_00502]
		[PRS_SOMEIPSD_00704]
[RS_SOMEIPSD_00021]	SOME/IP Service Discovery protocol	[PRS_SOMEIPSD_00350]
	shall provide functionality to discover services	[PRS_SOMEIPSD_00351]
[RS_SOMEIPSD_00022]	SOME/IP Service Discovery shall	[PRS_SOMEIPSD_00603]
	operate in a distributed manner	
[RS_SOMEIPSD_00024]	SOME/IP Service Discovery shall	[PRS_SOMEIPSD_00502]
	support configurable timings	
[RS_SOMEIPSD_00025]	SOME/IP Service Discovery messages	[PRS_SOMEIPSD_00133]
	shall contain information how to contact	[PRS_SOMEIPSD_00134]
	the communication partner	[PRS_SOMEIPSD_00341]
		[PRS_SOMEIPSD_00342]
		[PRS_SOMEIPSD_00343]
		[PRS_SOMEIPSD_00356]
		[PRS_SOMEIPSD_00357]
		[PRS_SOMEIPSD_00358]
		[PRS_SOMEIPSD_00359]
		[PRS_SOMEIPSD_00360]
		[PRS_SOMEIPSD_00361]
		[PRS_SOMEIPSD_00362] [PRS_SOMEIPSD_00387]
		[PRS_SOMEIPSD_00395]
		[PRS_SOMEIPSD_00397]
		[PRS_SOMEIPSD_00399]
		[PRS_SOMEIPSD_00400]
		[PRS_SOMEIPSD_00401]
		[PRS_SOMEIPSD_00402]
		[PRS_SOMEIPSD_00403]
		[PRS_SOMEIPSD_00404]
		[PRS_SOMEIPSD_00405]
		[PRS_SOMEIPSD_00406]



	SOME	PSD	004081
	SOME		
	SOMEI		
			00422]
			00423]
	SOMEI		
			00434]
			00435]
	SOMEI		
			00476]
	SOMEI		
	SOMEI		
			00484]
-			00486]
			00487]
-	SOMEI		-
	SOMEI		
			00504]
	SOMEI		
			00515]
[PRS_	SOMEI		
[PRS]	SOME	PSD_	00517]
[PRS_	SOME	PSD_	00519]
[PRS_	SOME	PSD_	00520]
[PRS_	SOME	PSD_	00528]
[PRS_	SOME	PSD_	00529]
[PRS_	SOME	PSD_	00530]
	SOME		_00531]
	SOME		_00582]
	SOME		_00583]
	SOME		00656]
	SOME		_00800]
-	SOME		_00801]
[PRS_	-		_00802]
[PRS_	SOME	PSD_	_00821]



Acronyms and Abbreviations 3

The glossary below includes acronyms and abbreviations relevant to the SOME/IP specification that are not included in the [1, AUTOSAR glossary].

Abbreviation / Acronym:	Description:							
Method	a method, procedure, function, or subroutine that is called/in-voked.							
Parameters	input, output, or input/output arguments of a method or an event							
Remote Procedure Call (RPC)	a method call from one ECU to another that is transmitted using messages							
Request	a message of the client to the server invoking a method							
Response	a message of the server to the client transporting results of a method invocation							
Request/Response communica- tion	a RPC that consists of request and response							
Fire&Forget communication	a RPC call that consists only of a request message							
Event	A uni-directional data transmission that is only invoked on changes or cyclically and is sent from the producer of data to the consumers. One event could even be both sent cyclically and spontaneously on change. This is completely in the responsibility of the sending application because the receiver has no means at all to distinguish between those two.							
Field	a field does represent a status and thus has an valid value at all times on which getter, setter and notfier act upon.							
Notification Event	an event message the notifier of an field sends. The message of such a notifier cannot be distinguished from the event message; therefore, when refering to the message of an event, this shall also be true for the messages of notifiers of fields.							
Getter	a Request/Response call that allows read access to a field.							
Setter	a Request/Response call that allows write access to a field.							
Notifier	sends out event message with a new value on change of the value of the field.							
Service	a logical combination of zero or more methods, zero or more events, and zero or more fields (empty service is allowed, e.g. for announcing non-SOME/IP services in SOME/IP-SD)							
Eventgroup	a logical grouping of events and notification events of fields inside a service in order to allow subscription							
Service Interface	the formal specification of the service including its methods, events, and fields							
Service Instance	software implementation of the service interface, which can exist more than once in the vehicle and more than once on an ECU							
Server	The ECU offering a service instance shall be called server in the context of this service instance.							
Client	The ECU using the service instance of a server shall be called client in the context of this service instance.							
Union or Variant	a data structure that dynamically assumes different data types.							
Offering a service instance	that one ECU implements an instance of a service and tells other ECUs using SOME/IP-SD that they may use it.							
Finding a service instance	to send a SOME/IP-SD message in order to find a needed service instance.							



Abbreviation / Acronym:	Description:
Requiring a service instance	to send a SOME/IP-SD message to the ECU implementing the required service instance with the meaning that this service in- stance is needed by the other ECU. This may be also sent if the service instance is not running; thus, was not offered yet.
Releasing a service instance	to sent a SOME/IP-SD message to the ECU hosting this service instances with the meaning that the service instance is not longer needed.
Server-Service-Instance-Entry	The configuration and required data of a service instance the local ECU offers, is called Server-Service-Instance-Entry at the ECU offering this service (Server).
Client-Service-Instance-Entry	The configuration and required data of a service instance another ECU offers, is called Client-Service-Instance-Entry at the ECU using this service (Client)
Publishing an eventgroup	to offer an eventgroup of a service instance to other ECUs using a SOME/IP-SD message
Subscribing an eventgroup	to require an eventgroup of a service instance using a SOME/IP- SD message

Table 3.1: Acronyms and Abbreviations



Protocol specification 4

4.1 SOME/IP Service Discovery (SOME/IP-SD)

4.1.1 General

SOME/IP-SD is used to

- Locate service instances.
- Detect if service instances are running.
- Implement the Publish/Subscribe handling.

Inside the vehicular network service instance locations are commonly known; therefore, the state of the service instance is of primary concern. The location of the service (i.e. IP-Address, transport protocol, and port number) are of secondary concern.

4.1.1.1 Terms and Definitions

[PRS_SOMEIPSD_00238] [A separate server service instance shall be used per interface if a service instance needs to be offered on multiple interfaces. (RS SOMEIPSD 00003)

[PRS_SOMEIPSD_00239] [A separate client service instance shall be used per interface if a service instance needs to be configured to be accessed using multiple different interfaces. |(RS SOMEIPSD 00003)

4.1.2 SOME/IP-SD Message Format

4.1.2.1 General Requirements

[PRS SOMEIPSD 00220] [SOME/IP-SD messages shall be sent over UDP. | (RS_SOMEIPSD_00010)

[PRS_SOMEIPSD_00251]



SOME/IP-SD Header Format is shown in Figure 4.1 |(RS_SOMEIPSD_00001)

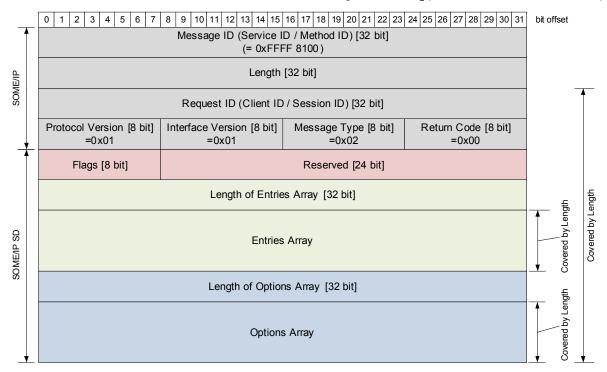


Figure 4.1: SOME/IP-SD Header Format

[PRS_SOMEIPSD_00250] [Service Discovery Messages shall start with a SOME/IP header as depicted Figure 4.1: |(*RS_SOMEIPSD_00001*)

[PRS_SOMEIPSD_00151] [Service Discovery messages shall use the Service-ID (16 Bits) of 0xFFFF. |(*RS_SOMEIPSD_00001*)

[PRS_SOMEIPSD_00152] [Service Discovery messages shall use the Method-ID (16 Bits) of 0x8100.](*RS_SOMEIPSD_00001*)

[PRS_SOMEIPSD_00153] [Service Discovery messages shall use a uint32 length field as specified by SOME/IP. That means that the length is measured in bytes and starts with the first byte after the length field and ends with the last byte of the SOME/IP-SD message. |(*RS_SOMEIPSD_00001*)

[PRS_SOMEIPSD_00154] [Service Discovery messages shall have a Client-ID (16 Bits) set to 0x0000, since there exists only a single SOME/IP-SD instance.] (*RS_SOMEIPSD_00001*)

[PRS_SOMEIPSD_00155] [If a Client ID Prefix is configured, it shall also apply to SOME/IP-SD (See [PRS_SOMEIP_00532] in [2]).] (*RS_SOMEIPSD_00001*)

[PRS_SOMEIPSD_00156] [Service Discovery messages shall have a Session-ID (16 Bits) and handle it based on SOME/IP requirements. |(*RS_SOMEIPSD_00001*)

[PRS_SOMEIPSD_00157] [The Session-ID (SOME/IP header) shall be incremented for every SOME/IP-SD message sent.] (*RS_SOMEIPSD_00001*)



[PRS_SOMEIPSD_00158] [The Session-ID (SOME/IP header) shall start with 1 and be 1 even after wrapping. |(RS_SOMEIPSD 00001)

[PRS SOMEIPSD 00159] [The Session-ID (SOME/IP header) shall not be set to 0. (RS SOMEIPSD 00001)

[PRS_SOMEIPSD_00160] [SOME/IP-SD Session ID handling is done per "communication relation", i.e. broadcast as well as unicast per peer (see [PRS SOMEIPSD 00255]). |(RS SOMEIPSD 00001)

[PRS_SOMEIPSD_00161] [Service Discovery messages shall have a Protocol-Version (8 Bits) of 0x01. (*RS SOMEIPSD 00001*)

[PRS_SOMEIPSD_00162] [Service Discovery messages shall have a Interface-Version (8 Bits) of 0x01. (*RS SOMEIPSD 00001*)

[PRS_SOMEIPSD_00163] [Service Discovery messages shall have a Message Type (8 bits) of 0x02 (Notification). |(RS SOMEIPSD 00001)

[PRS_SOMEIPSD_00164] [Service Discovery messages shall have a Return Code (8 bits) of 0x00 (E OK). |(*RS SOMEIPSD 00001*)



AUTOSAR SOME/IP Service Discovery Protocol Specification AUTOSAR FO Release 1.4.0

An	example	of	SOME/IP	-SD is	a	s sh	iown	below						
	0 1 2 3 4 5 6 7			16 17 18 19 20 D / Method ID) [24 25 26 27	28 29 30 31	bit offset						
	(= 0xFFFF 8100)													
				[32 bit] 64				SOMEAP						
	Request ID (Client ID / Session ID) [32 bit]													
	Protocol Version [8 bit] Interface Version [8 bit] Message Type [8 bit] Return Code [8 bit] =0x01 =0x02 =0x00													
	Flags [8 bit] = 0x80		Reserv	ed[24 bit =0x00	0]			Ť						
		Length	of Entries Ar =0x000	тау in Bytes [32 0 0020	bit]									
	Type =0x00 (Find)		t options 0	Index 2nd op =0	otions	# of opt 1 =0 (none)	# of opt 2 = 0 (none)							
	Servi =0x4				Instar =0xFF	nce ID FF (all)								
	Major Version =0xff (any)		≓	TTL 3600 (search is v	valid for 1	h)								
			Minor \ =0xFFFF f	/ersion FFFF (any)										
	Type =0x01 (Offer)	Index 1s	t options =0	Index 2nd op =0	otions	# of opt 1 =1	# of opt 2 =0 (none)	SOMENP SD						
	Servi =0x				Instar =0x0	nce ID 0001		SOME						
	Major Version =0x01		=3	TTL (offer is valid fo	r 3 secon	ds)								
Г			Minor \ =0x000											
	Length of Options Array in Bytes =12													
Ļ	Len =0x(-		Type =0x04 (IPv4 E	erved k00									
		I	Pv4-Address	= 192.168.0.1										
	Reserved =0x00		Proto (UDP)		Port N =0xD903	umber (=55555)		Ļ						

Figure 4.2: SOME/IP-SD Example PDU

4.1.2.2 SOME/IP-SD Header

[PRS_SOMEIPSD_00252] [SOME/IP-SD shall be transported using SOME/IP as depicted in Figure 4.2. |(RS_SOMEIPSD_00001)

[PRS_SOMEIPSD_00253] [The SOME/IP-SD Header shall start with an 8 Bit field called Flags. see a representation of Flags in Figure 4.3 |(RS_SOMEIPSD_00006)



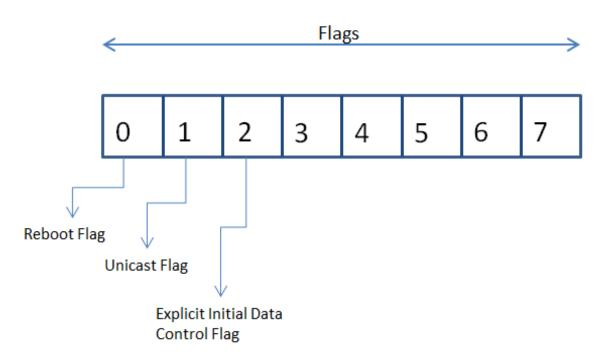


Figure 4.3: Flags in SOME/IP-SD

[PRS SOMEIPSD 00254] [The first flag of the SOME/IP-SD Flags field (highest order bit) shall be called Reboot Flag. See Figure 4.3 (RS SOMEIPSD 00006)

[PRS SOMEIPSD 00255] [The Reboot Flag of the SOME/IP-SD Header shall be set to one for all messages after reboot until the Session-ID in the SOME/IP-Header wraps around and thus starts with 1 again. After this wrap around the Reboot Flag is set to 0. (RS SOMEIPSD 00006)

[PRS_SOMEIPSD_00256] [The information for the reboot flag and the Session ID shall be kept for multicast and unicast separately. |(RS SOMEIPSD 00002, RS SOMEIPSD 00003)

[PRS SOMEIPSD 00631] [The information for the reboot flag and the Session ID shall be kept for every sender-receiver relation (i.e. source address and destination address) separately. |(RS SOMEIPSD 00002, RS SOMEIPSD 00003)

Note:

This means there shall be separate counters for sending and receiving.

Sending

- There shall be a counter for multicast.
- There shall be a separate counter for each peer for unicast.

Receiving

There shall be a counter for each peer for multicast.



• There shall be a counter for each peer for unicast.

[PRS SOMEIPSD 00258] [The detection of a reboot shall be done as follows (with new the values of the current packet from the communication partner and old the last value received before):

if old.reboot==0 and new.reboot==1 then Reboot detected if old.reboot==1 and new.reboot==1 and old.session id>=new.session id then Reboot detected

The following is not enough since we do not have reliable communication: if new.reboot==1 and old.session id>=new.session id then Reboot detected (RS_SOMEIPSD 00006)

[PRS SOMEIPSD 00259] [The second flag of the SOME/IP-SD Flags (second highest order bit) shall be called Unicast Flag. See Figure 4.3 | (RS SOMEIPSD 00002)

[PRS_SOMEIPSD_00540] [The Unicast Flag of the SOME/IP-SD Header shall be set to Unicast (that means 1) for all SD Messages since this means that receiving using unicast is supported. |(RS SOMEIPSD 00002)

Note:

The Unicast Flag is left over from historical SOME/IP versions and is only kept for compatibility reasons. Its use besides this is very limited.

[PRS SOMEIPSD 00700] [The third flag of the SOME/IP-SD Flags (third highest order bit) shall be called Explicit Initial Data Control Flag and shall mean that the ECU supports explicit initial data control. See Figure 4.3 (*RS SOMEIPSD 00002*)

Note:

This means that the ECU understands and honors the Initial Data Requested Flag inside of Eventgroup Entries.

[PRS SOMEIPSD 00701] [The Explicit Initial Data Control Flag shall always be set to 1, meaning the ECU supports this feature. |(RS_SOMEIPSD_00002)

Note:

This flag allows compatibility to older SOME/IP-SD implementations (e.g. AUTOSAR 4.2), which do not support this feature and have set this flag to 0. New versions shall all support the feature, so they have to set this flag always to 1.

[PRS SOMEIPSD 00702] [Undefined bits within the Flag field shall be set to '0' when sending and ignored on receiving. |(RS SOMEIPSD 00002)

[PRS SOMEIPSD 00261] [After the Flags the SOME/IP-SD Header shall have a field of 24 bits called Reserved. |(RS_SOMEIPSD_00006)

[PRS_SOMEIPSD_00262] [After the SOME/IP-SD Header the Entries Array shall follow. |(RS SOMEIPSD 00006)

[PRS SOMEIPSD 00263] [The entries shall be processed exactly in the order they arrive. |(RS SOMEIPSD 00006)



[PRS SOMEIPSD 00264] [After the Entries Array in the SOME/IP-SD Header an Option Array shall follow. |(RS SOMEIPSD 00006)

[PRS_SOMEIPSD_00265] [The Entries Array and the Options Array of the SOME/IP-SD message shall start with a length field as uint32 that counts the number of bytes of the following data; i.e. the entries or the options. |(RS SOMEIPSD 00006)

4.1.2.3 Entry Format

[PRS SOMEIPSD 00266] [The service discovery shall support multiple entries that are combined in one service discovery message. |(RS SOMEIPSD 00006)

Note:

The entries are used to synchronize the state of services instances and the Publish/-Subscribe handling.

[PRS SOMEIPSD 00267] [Two types of entries exist: A Service Entry Type for Services and an Eventgroup Entry Type for Eventgroups. |(RS SOMEIPSD 00006)

[PRS_SOMEIPSD_00268] [A Service Entry Type shall be 16 Bytes of size and include the following fields in this order as shown in Figure 4.1:

- Type Field [uint8]: encodes FindService (0x00) and OfferService (0x01).
- Index First Option Run [uint8]: Index of this runs first option in the option array.
- Index Second Option Run [uint8]: Index of this runs second option in the option array.
- Number of Options 1 [uint4]: Describes the number of options the first option run uses.
- Number of Options 2 [uint4]: Describes the number of options the second option run uses.
- Service-ID [uint16]: Describes the Service ID of the Service or Service-Instance this entry is concerned with.
- Instance ID [uint16]: Describes the Service Instance ID of the Service Instance this entry is concerned with or is set to 0xFFFF if all service instances of a service are meant.
- Major Version [uint8]: Encodes the major version of the service (instance).
- TTL [uint24]: Describes the lifetime of the entry in seconds.
- Minor Version [uint32]: Encodes the minor version of the service.

(RS SOMEIPSD 00006)

[PRS SOMEIPSD 00269]



SOME/IP-SD Service Entry Type is shown in Figure 4.4 (*RS SOMEIPSD 00006*)

0 1 2 3 4 5 6 7	8 9 10 11 12 13 14 15	16 17 18 19 20 21 22 23	24 25 26 27	28 29 30 31	bit offset							
Туре	Index 1st options	Index 2nd options	# of opt 2									
Servi	ce ID	Instar										
Major Version		TTL										
Minor Version												

Figure 4.4: SOME/IP-SD Service Entry Type

[PRS SOMEIPSD 00270] [An Eventgroup Entry shall be 16 Bytes of size and include the following fields in this order as shown in Figure 4.5:

- Type Field [uint8]: encodes Subscribe (0x06), and SubscribeAck (0x07).
- Index First Option Run [uint8]: Index of this runs first option in the option array.
- Index Second Option Run [uint8]: Index of this runs second option in the option array.
- Number of Options 1 [uint4]: Describes the number of options the first option run uses.
- Number of Options 2 [uint4]: Describes the number of options the second option run uses.
- Service-ID [uint16]: Describes the Service ID of the Service or Service Instance this entry is concerned with.
- Instance ID [uint16]: Describes the Service Instance ID of the Service Instance this entry is concerned with or is set to 0xFFFF if all service instances of a service are meant.
- Major Version [uint8]: Encodes the major version of the service instance this eventgroup is part of.
- TTL [uint24]: Descibes the lifetime of the entry in seconds.
- Reserved [uint8]: Shall be set to 0x00.
- Initial Data Requested Flag [1 bit] (I Flag): Shall be set to 1, if initial data shall be sent by Server (see [PRS SOMEIPSD 00703]).
- Reserved2 [uint3]: Shall be set to 0x0, if not specified otherwise (see [PRS SOMEIPSD 00391] and [PRS SOMEIPSD 00394]).
- Counter [uint4]: Is used to differentiate identical Subscribe Eventgroups of the same subscriber. Set to 0x0 if not used.
- Eventgroup ID [uint16]: Transports the ID of an Eventgroup.

(RS SOMEIPSD 00006)



[PRS SOMEIPSD 00271]

SOME/IP-SD Eventgroup Entry Type is shown in Figure 4.5 (*RS SOMEIPSD 00006*)

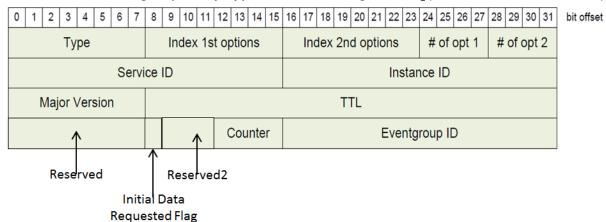


Figure 4.5: SOME/IP-SD Eventgroup Entry Type

4.1.2.3.1 **Referencing Options from Entries**

Using the following fields of the entries, options are referenced by the entries:

- Index First Option Run: Index into array of options for first option run. Index 0 means first of SOME/IP-SD packet.
- Index Second Option Run: Index into array of options for second option run. Index 0 means first of SOME/IP-SD packet.
- Number of Options 1: Length of first option run. Length 0 means no option in option run.
- Number of Options 2: Length of second option run. Length 0 means no option in option run.

Two different option runs exist: First Option Run and Second Option Run.

Rationale for the support of two option runs: Two different types of options are expected: options common between multiple SOME/IP-SD entries and options different for each SOME/IP-SD entry. Supporting to different options runs is the most efficient way to support these two types of options, while keeping the wire format highly efficient.

[PRS_SOMEIPSD_00341] [Each option run shall reference the first option and the number of options for this run. |(RS SOMEIPSD 00025)

[PRS_SOMEIPSD_00342] [If the number of options is set to zero, the option run is considered empty. |(RS SOMEIPSD 00025)

[PRS_SOMEIPSD_00343] [For empty runs the Index (i.e. Index First Option Run and/or Index Second Option Run) shall be set to zero. |(RS SOMEIPSD 00025)



4.1.2.4 Options Format

Options are used to transport additional information to the entries. This includes for instance the information how a service instance is reachable (IP-Address, Transport Protocol, Port Number).

[PRS SOMEIPSD 00273] [In order to identify the option type every option shall start with:

- Length [uint16]: Specifies the length of the option in Bytes.
- Type [uint8]: Specifying the type of the option.

(RS_SOMEIPSD_00006)

[PRS_SOMEIPSD_00274] [The length field shall cover all bytes of the option except the length field and type field. |(RS SOMEIPSD 00006)

If another option follows an option with variable length, the 2nd option may be misaligned depending on the length of the 1st option.

4.1.2.4.1 Configuration Option

The configuration option is used to transport arbitrary configuration strings. This allows to encode additional information like the name of a service or its configuration.

[PRS_SOMEIPSD_00276] [The format of the Configuration Option shall be as follows:

- Length [uint16]: Shall be set to the total number of bytes occupied by the configuration option, excluding the 16 bit length field and the 8 bit type flag.
- Type [uint8]: Shall be set to 0x01.
- Reserved [uint8]: Shall be set to 0x00.
- ConfigurationString [dyn length]: Shall carry the configuration string.

(RS SOMEIPSD 00006)

[PRS_SOMEIPSD_00277] [The Configuration Option shall specify a set of namevalue-pairs based on the DNS TXT and DNS-SD format. |(RS_SOMEIPSD_00006, RS SOMEIPSD 00009)

[PRS SOMEIPSD 00278] [The format of the configuration string shall start with a single byte length field that describes the number of bytes following this length field. After the length field a character sequence with the specified length shall follow. (RS SOMEIPSD 00006)

[PRS_SOMEIPSD_00279] [After each character sequence another length field and a following character sequence are expected until a length field shall be set to 0x00. (RS SOMEIPSD 00006)



[PRS SOMEIPSD 00280] [After a length field is set to 0x00 no characters shall follow. |(RS SOMEIPSD 00006)

[PRS SOMEIPSD 00281] A character sequence shall encode a key and an optionally a value. |(RS SOMEIPSD 00006)

[PRS_SOMEIPSD_00282] [The character sequences shall contain an equal character ("=", 0x3D) to devide key and value. |(RS_SOMEIPSD_00006)

[PRS SOMEIPSD 00283] [The key shall not include an equal character and shall be at least one non-whitespace character. The characters of "Key" shall be printable US-ASCII values (0x20-0x7E), excluding '=' (0x3D). |(RS SOMEIPSD 00006)

[PRS_SOMEIPSD_00284] [The "=" shall not be the first character of the sequence. | (RS SOMEIPSD 00006)

[PRS_SOMEIPSD_00285] [For a character sequence without an '=' that key shall be interpreted as present. |(RS SOMEIPSD 00006)

[PRS SOMEIPSD 00286] [For a character sequence ending on an '=' that key shall be interpreted as present with empty value. |(RS SOMEIPSD 00006)

[PRS SOMEIPSD 00287] [Multiple entries with the same key in a single Configuration Option shall be supported. |(RS SOMEIPSD 00006)

[PRS SOMEIPSD 00289] [Format of the Configuration Option shall be as shown in Figure 4.6 (*RS SOMEIPSD 00006*)

0 1 2 3 4 5 6 7 8 9 10 11 12 13 14 15	16 17 18 19 20 21 22 23	24 25 26 27 28 29 30 31	bit offset
Length	Type (=0x01)	Reserved (=0x00)	
	configuration String len]id=value[0])		Covered by Length (incl. Reserved)



Example for SOME/IP-SD Configuration Option

0 1 2 3 4 5 6 7	8 9 10 11 12 13 14 15	16 17 18 19 20 21 22 23	24 25 26 27 28 29 30 31	bit offset
Length (=0x0010)	Type (=0x01)	Reserved (=0x00)	
[5]	а	b	с	ngth ed)
=	x	[7]	d	by Ler eserve
e	f	=	1	overed (incl. R
2	3	[0]		°.≘ _▼°.≘





4.1.2.4.2 Load Balancing Option

The Load Balancing option is used to prioritize different instances of a service, so that a client chooses the service instance based on these settings. This option will be attached to Offer Service entries.

[PRS_SOMEIPSD_00542] [The Load Balancing Option shall carry a Priority and Weight like the DNS-SRV records, which shall be used for load balancing different service instances. |(RS SOMEIPSD 00011)

[PRS_SOMEIPSD_00711] [When looking for all service instances of a service (Service Instance set to 0xFFFF), the client shall choose the service instance with highest priority. |(RS SOMEIPSD 00011)

[PRS_SOMEIPSD_00712] [When having more than one service instance with highest priority (lowest value in Priority field) the service instance shall be chosen randomly based on the weights of the service instances. |(RS SOMEIPSD 00011)

[PRS SOMEIPSD 00713] [In case if there is no Load Balancing Option avilable and several Service instance are offered, then the application logic shall perform the selection of the Service instance based on use-case specific criteria. (RS SOMEIPSD 00011)

[PRS SOMEIPSD 00544] [The Format of the Load Balancing Option shall be as follows:

- Length [uint16]: Shall be set to 0x0005.
- Type [uint8]: Shall be set to 0x02.
- Reserved [uint8]: Shall be set to 0x00.
- Priority [uint16]: Carries the Priority of this instance. Lower value means higher priority.
- Weight [uint16]: Carries the Weight of this instance. Large value means higher probability to be chosen.

(*RS_SOMEIPSD_00011*)

[PRS_SO	MEIPSD_	00584]	∫ The	format	of th	he Load		• •			
tion sha	all follow	<i>ı</i> this	figure:	Figur	e <mark>4.8</mark>	s] <i>(RS</i> _5	SOMEIPSD_	_00011)			
0 1 2 3	4 5 6 7	8 9 10 11	12 13 14 15	16 17 18 19	20 21 22	23 24 25 26	27 28 29 30 31	bit offset			
	Length (=	0x0005)		Туре (Type (=0x02) Reserved (=0x00)						
	Prio	rity				ed by					
								Covered T			

Figure 4.8: SOME/IP-SD Load Balancing Option



4.1.2.4.3 IPv4 Endpoint Option

The IPv4 Endpoint Option is used by a SOME/IP-SD instance to signal the relevant endpoint(s). Endpoints include the local IP address, the transport layer protocol (e.g. UDP or TCP), and the port number of the sender. These ports are used for the events and notification events as well.

[PRS_SOMEIPSD_00305] [The IPv4 Endpoint Option shall use the Type 0x04. | (RS SOMEIPSD 00006, RS SOMEIPSD 00010)

[PRS SOMEIPSD 00306] [The IPv4 Endpoint Option shall specify the IPv4-Address, the transport layer protocol (ISO/OSI layer 4) used, and its Port Number. (RS SOMEIPSD 00006, RS SOMEIPSD 00010)

[PRS_SOMEIPSD_00307] [The Format of the IPv4 Endpoint Option shall be as follows:

- Length [uint16]: Shall be set to 0x0009.
- Type [uint8]: Shall be set to 0x04.
- Reserved [uint8]: Shall be set to 0x00.
- IPv4-Address [uint32]: Shall transport the unicast IP-Address as four Bytes.
- Reserved [uint8]: Shall be set to 0x00.
- Transport Protocol (L4-Proto) [uint8]: Shall be set to the transport layer protocol (ISO/OSI layer 4) based on the IANA/IETF types (0x06: TCP, 0x11: UDP).
- Transport Protocol Port Number (L4-Port) [uint16]: Shall be set to the port of the layer 4 protocol.

(RS SOMEIPSD 00006, RS SOMEIPSD 00010)

[PRS_SOMEIPSD_00308]

SOME/IP-SD IPv4 Endpoint Option shall be as shown in Figure 4.9 (RS_SOMEIPSD_00006, RS_SOMEIPSD_00010)

0 1 2 3 4 5 6 7	8 9 10 11 12 13 14 15	16 17 18 19 20 21 22 23	24 25 26 27 28 29 30 31										
Length (=	=0x0009)	Type (=0x04)	Reserved (=0x00)	by Lengt									
IPv4-Address [32bit]													
Reserved (=0x00) L4-Proto (TCP/UDP) Port Number													

Figure 4.9: SOME/IP-SD IPv4 Endpoint Option

[PRS SOMEIPSD 00310] [The server shall use the IPv4 Endpoint Option with Offer Service entries to signal the endpoints it serves the service on. That is upto one UDP endpoint and upto one TCP endpoint. (RS SOMEIPSD 00006, RS SOMEIPSD 00010)



[PRS SOMEIPSD 00380] [The endpoints the server referenced with an Offer Service entry shall also be used as source of events. That is source IP address and source port numbers for the transport protocols in the endpoint option. The client shall use the IPv4 Endpoint Options with Subscribe Eventgroup entries to signal its IP address and its UDP and/or TCP port numbers, on which it is ready to receive the events. (RS SOMEIPSD 00006, RS SOMEIPSD 00010)

[PRS_SOMEIPSD_00807] [The client shall use the IPv4 Endpoint Option with Subscribe Eventgroup entries to signal the IP address and the UDP and/or TCP port numbers, on which it is ready to receive the events. |(RS SOMEIPSD 00006, RS SOMEIPSD 00010)

4.1.2.4.4 IPv6 Endpoint Option

The IPv6 Endpoint Option is used by a SOME/IP-SD instance to signal the relevant endpoint(s). Endpoints include the local IP address, the transport layer protocol (e.g. UDP or TCP), and the port number of the sender. These ports are used for the events and notification events as well.

[PRS SOMEIPSD 00314] [The IPv6 Endpoint Option shall use the Type 0x06.] (RS SOMEIPSD 00006, RS SOMEIPSD 00010)

[PRS SOMEIPSD 00315] [The Format of the IPv6 Endpoint Option shall be as follows:

- Length [uint16]: Shall be set to 0x0015.
- Type [uint8]: Shall be set to 0x06.
- Reserved [uint8]: Shall be set to 0x00.
- IPv6-Address [uint128]: Shall transport the unicast IP-Address as 16 Bytes.
- Reserved [uint8]: Shall be set to 0x00.
- Transport Protocol (L4-Proto) [uint8]: Shall be set to the transport layer protocol (ISO/OSI layer 4) based on the IANA/IETF types (0x06: TCP, 0x11: UDP).
- Transport Protocol Port Number (L4-Port) [uint16]: Shall be set to the transport layer port(e.g. 30490).

(RS SOMEIPSD 00006, RS SOMEIPSD 00010)

[PRS_SOMEIPSD_00317]

SOME/IP-SD IPv6 Endpoint Option shall be as shown in Figure 4.10 (RS_SOMEIPSD_00006, RS_SOMEIPSD_00010)



0		1 2	3	4	5	6	7	7 8	9	10	11	12	13	14	15	16	17	18	19	20	2	1 2	2	23	24	25	26	27	28	29	9 3	30 31	<u> </u>	bit d	offse	et
	Length (=0x0015) Type (=0x06) Reserved (=0x00)													-	*	-																				
	IPv6-Address [128bit]														Covered by Length	(incl. Reserved)																				
	F	Rese	rve	d (*	=0x	00)		L	4-F	rote) (Т	CP	/UC	P.)							Ρ	ort	N	umb	er								ł	-	

Figure 4.10: SOME/IP-SD IPv6 Endpoint Option

[PRS_SOMEIPSD_00319] [The server shall use the IPv6 Endpoint Option with Offer Service entries to signal the endpoints the services is available on. That is upto one UDP endpoint and upto one TCP endpoint. |(RS SOMEIPSD 00006, RS SOMEIPSD 00010)

[PRS SOMEIPSD 00320] [The endpoints the server referenced with an Offer Service entry shall also be used as source of events. That is source IP address and source port numbers for the transport protocols in the endpoint option. (RS SOMEIPSD 00006, RS SOMEIPSD 00010)

[PRS SOMEIPSD 00321] [The client shall use the IPv6 Endpoint Option with Subscribe Eventgroup entries to signal the IP address and the UDP and/or TCP port numbers, on which it is ready to receive the events. |(RS SOMEIPSD 00006, RS SOMEIPSD 00010)

4.1.2.4.5 IPv4 Multicast Option

The IPv4 Multicast Option is used by the server to announce the IPv4 multicast address, the transport layer protocol (ISO/OSI layer 4), and the port number the multicast events and multicast notification events are sent to. As transport layer protocol currently only UDP is supported.

[PRS SOMEIPSD 00323] [The IPv4 Multicast Option shall be referenced by Subscribe Eventgroup Ack entries. |(RS SOMEIPSD 00003)

[PRS SOMEIPSD 00324] [The IPv4 Multicast Option shall use the Type 0x14. | (RS SOMEIPSD 00003)

[PRS_SOMEIPSD_00325] [The IPv4 Multicast Option shall specify the IPv4-Address, the transport layer protocol (ISO/OSI layer 4) used, and its Port Number. (RS SOMEIPSD 00003)

[PRS SOMEIPSD 00326] [The Format of the IPv4 Endpoint Option shall be as follows:

• Length [uint16]: Shall be set to 0x0009.



- Type [uint8]: Shall be set to 0x14.
- Reserved [uint8]: Shall be set to 0x00.
- IPv4-Address [uint32]: Shall transport the multicast IP-Address as four Bytes.
- Reserved [uint8]: Shall be set to 0x00.
- Transport Protocol (L4-Proto) [uint8]: Shall be set to the transport layer protocol (ISO/OSI layer 4) based on the IANA/IETF types (0x11: UDP).
- Transport Protocol Port Number (L4-Port) [uint16]: Shall be set to the port of the layer 4 protocol.

(RS SOMEIPSD_00003)

[PRS SOMEIPSD 00327]

SOME/IP-SD IPv4 Multicast Option shall be as shown in Figure 4.11 (RS SOMEIPSD 00003)

0 1 2 3 4 5 6 7	8 9 10 11 12 13 14 15	16 17 18 19 20 21 22 23	24 25 26 27 28 29 30 31	bit offset ⊊									
Length (=	=0x0009)	Type (=0x14)	Reserved (=0x00)	by Lengt									
IPv4-Address [32bit]													
Reserved (=0x00) L4-Proto (UDP/) Port Number													

Figure 4.11: SOME/IP-SD IPv4 Multicast Option

[PRS_SOMEIPSD_00329] [The server shall reference the IPv4 Multicast Option, which encodes the IPv4 Multicast Address and Port Number the server will send multicast events and notification events to. |(RS_SOMEIPSD_00003)

4.1.2.4.6 IPv6 Multicast Option

The IPv6 Multicast Option is used by the server to announce the IPv6 multicast address, the layer 4 protocol, and the port number the multicast events and multicast notifications events are sent to. For the transport layer protocol (ISO/OSI layer 4) currently only UDP is supported.

[PRS_SOMEIPSD_00331] [The IPv6 Multicast Option shall use the Type 0x16.] (RS SOMEIPSD 00003)

[PRS_SOMEIPSD_00332] [The IPv6 Multicast Option shall specify the IPv6-Address, the transport layer protocol (ISO/OSI layer 4) used, and its Port Number. (RS SOMEIPSD 00003)

[PRS SOMEIPSD 00333] [The Format of the IPv6 Multicast Option shall be as follows:

Length [uint16]: Shall be set to 0x0015.



- Type [uint8]: Shall be set to 0x16.
- Reserved [uint8]: Shall be set to 0x00.
- IPv6-Address [uint128]: Shall transport the multicast IP-Address as 16 Bytes.
- Reserved [uint8]: Shall be set to 0x00.
- Transport Protocol (L4-Proto) [uint8]: Shall be set to the transport layer protocol (ISO/OSI layer 4) based on the IANA/IETF types (0x11: UDP).
- Transport Protocol Port Number (L4-Port) [uint16]: Shall be set to the port of the layer 4 protocol.

(RS SOMEIPSD 00003)

[PRS_SOMEIPSD_00545] [The IPv6 Multicast Option and not the IPv6 Endpoint Option shall be referenced by Subscribe Eventgroup Ack messages. (RS SOMEIPSD 00003)

[PRS_SOMEIPSD_00334]

SOME/IP-SD IPv6 Multicast Option shall be as shown in Figure 4.12 (RS SOMEIPSD 00003)




Figure 4.12: SOME/IP-SD IPv6 Multicast Option

[PRS_SOMEIPSD_00336] [The server shall reference the IPv6 Multicast Option, which encodes the IPv6 Multicast Address and Port Number the server will send multicast events and notification events to. |(RS SOMEIPSD 00003)

4.1.2.4.7 IPv4 SD Endpoint Option

The IPv4 SD Endpoint Option is used to transport the endpoint (i.e. IP-Address and Port) of the senders SD implementation. This is used to identify the SOME/IP-SD Instance even in cases in which the IP-Address and/or Port Number cannot be used.

Note:

This is used to identify the SOME/IP-SD Instance even in cases in which the IP-



Address and/or Port Number cannot be used. A use case would be a proxy service discovery on one ECU which handles the multicast traffic for another ECU.

SOME/IP-SD IP	v4 SD	Endpoin	nt Op	otion	is	shown	in	Figu	ire	4.13		
0 1 2 3 4 5 6 7	8 9 10 11	12 13 14 15	16 17 18	19 20 21	22 23	24 25 26 2	27 28 29	30 31	bit offs			
Length (=	=0x0009)		Тур	e (=0x24)	Reserv	ed (=0x	00)	-	Length irved)		
IPv4-Address [32bit]												
Reserved (=0x00)	L4-Proto (UDP/)			Port N	umber				Covered (incl. R		

Figure 4.13: SOME/IP-SD IPv4 SD Endpoint Option

[PRS_SOMEIPSD_00547] [The IPv4 SD Endpoint Option shall be included in any SD message up to 1 time. |(RS SOMEIPSD 00006, RS SOMEIPSD 00010)

[PRS SOMEIPSD 00650] [The IPv4 SD Endpoint Option shall only be included if the SOME/IP-SD message is transported over IPv4. |(RS SOMEIPSD 00006, RS SOMEIPSD 00010)

[PRS SOMEIPSD 00651] [The IPv4 SD Endpoint Option shall be the first option in the options array, if existing. |(RS SOMEIPSD 00006, RS SOMEIPSD 00010)

[PRS SOMEIPSD 00548] [The IPv4 SD Endpoint Option shall be not referenced by any SD Entry. |(RS SOMEIPSD 00006, RS SOMEIPSD 00010)

[PRS_SOMEIPSD_00549] [If the IPv4 SD Endpoint Option is included in the SD message, the receiving SD implementation shall use the content of this option instead of the Source IP Address and Source Port. |(RS SOMEIPSD 00006, RS SOMEIPSD 00010)

Note:

This is important for answering the received SD message (e.g. Offer after Find or Subscribe after Offer or Subscribe Ack after Subscribe) as well as the reboot detection (channel based on SD Endpoint Option and not out addresses).

[PRS SOMEIPSD 00550] [The IPv4 SD Endpoint Option shall use the Type 0x24.] (RS SOMEIPSD 00006, RS SOMEIPSD 00010)

[PRS SOMEIPSD 00551] [The IPv4 SD Endpoint Option shall specify the IPv4-Address, the transport layer protocol (ISO/OSI layer 4) used, and a Port Number. (RS_SOMEIPSD_00006, RS_SOMEIPSD_00010)

[PRS_SOMEIPSD_00552] [The Format of the IPv4 SD Endpoint Option shall be as follows:

- Length [uint16]: Shall be set to 0x0015.
- Type [uint8]: Shall be set to 0x24.
- Reserved [uint8]: Shall be set to 0x00.
- IPv4-Address [uint32]: Shall transport the unicast IP-Address of SOME/IP-SD as four Bytes.



- Reserved [uint8]: Shall be set to 0x00.
- Transport Protocol (L4-Proto) [uint8]: Shall be set to the transport layer protocol of SOME/IP-SD (currently: 0x11 UDP).
- Transport Protocol Port Number (L4-Port) [uint16]: Shall be set to the transport layer port of SOME/IP-SD (currently: 30490).

(RS SOMEIPSD 00006, RS SOMEIPSD 00010)

4.1.2.4.8 IPv6 SD Endpoint Option

The Ipv6 SD Endpoint Option is used to transport the endpoint (i.e. IP-Address and Port) of the senders SD implementation. This is used to identify the SOME/IP-SD Instance even in cases in which the IP-Address and/or Port Number cannot be used. SOME/IP-SD IPv6 SD Endpoint Option is shown in Figure 4.14

Note:

A use case would be a proxy service discovery on one ECU which handles the multicast traffic for another ECU.




Figure 4.14: SOME/IP-SD IPv6 SD Endpoint Option

[PRS SOMEIPSD 00710] [The IPv6 SD Endpoint Option shall only be included if the SOME/IP-SD message is transported over IPv6. (RS SOMEIPSD 00006, RS SOMEIPSD 00010)

[PRS_SOMEIPSD_00554] [The IPv6 SD Endpoint Option may be included in any SD message up to 1 time. |(RS SOMEIPSD 00006, RS SOMEIPSD 00010)

[PRS SOMEIPSD 00653] [The IPv6 SD Endpoint Option shall only be included if the SOME/IP-SD message is transported over IPv6. (RS SOMEIPSD 00006, RS SOMEIPSD 00010)

[PRS_SOMEIPSD_00654] [The IPv6 SD Endpoint Option shall be the first option in the options array, if existing. |(RS_SOMEIPSD_00006, RS_SOMEIPSD_00010)

[PRS SOMEIPSD 00555] [The IPv6 SD Endpoint Option shall be not referenced by any SD Entry. |(RS SOMEIPSD 00006, RS SOMEIPSD 00010)



[PRS SOMEIPSD 00556] [If the IPv6 SD Endpoint Option is included in the SD message, the receiving SD implementation shall use the content of this option instead of the Source IP Address and Source Port for answering this SD messages. (RS SOMEIPSD 00006, RS SOMEIPSD 00010)

[PRS SOMEIPSD 00557] [The IPv6 SD Endpoint Option shall use the Type 0x26.] (RS SOMEIPSD 00006, RS SOMEIPSD 00010)

[PRS_SOMEIPSD_00558] [The IPv6 SD Endpoint Option shall specify the IPv6-Address, the transport layer protocol (ISO/OSI layer 4) used, and its Port Number. (RS SOMEIPSD 00006, RS SOMEIPSD 00010)

[PRS_SOMEIPSD_00559] [The Format of the IPv6 SD Endpoint Option shall be as follows:

- Length [uint16]: Shall be set to 0x0015.
- Type [uint8]: Shall be set to 0x26.
- Reserved [uint8]: Shall be set to 0x00.
- IPv6-Address [uint128]: Shall transport the unicast IP-Address of SOME/IP-SD as 16 Bytes.
- Reserved [uint8]: Shall be set to 0x00.
- Transport Protocol (L4-Proto) [uint8]: Shall be set to the transport layer protocol of SOME/IP-SD (currently: 0x11 UDP).
- Transport Protocol Port Number (L4-Port) [uint16]: Shall be set to the transport layer port of SOME/IP-SD (currently: 30490).

(RS SOMEIPSD 00006, RS SOMEIPSD 00010)

4.1.2.5 Service Entries

4.1.2.5.1 Find Service Entry

[PRS_SOMEIPSD_00350] [The Find Service entry type shall be used for finding service instances and shall only be sent if the current state of a service is unknown (no current Service Offer was received and is still valid). |(RS SOMEIPSD 00008, RS SOMEIPSD 00021)

[PRS SOMEIPSD 00351] [Find Service entries shall set the entry fields in the following way:

- Type shall be set to 0x00 (FindService).
- Service ID shall be set to the Service ID of the service that shall be found.



- Instance ID shall be set to 0xFFFF, if all service instances shall be returned. It shall be set to the Instance ID of a specific service instance, if just a single service instance shall be returned.
- Major Version shall be set to 0xFF, that means that services with any version shall be returned. If set to value different than 0xFF, services with this specific major version shall be returned only.
- Minor Version shall be set to 0xFFFF FFFF, that means that services with any version shall be returned. If set to a value different to 0xFFFF FFFF, services with this specific minor version shall be returned only.
- TTL shall be set to the lifetime of the Find Service entry. After this lifetime the Find Service entry shall be considered not existing.
- If TTL is set to 0xFFFFFF, the Find Service entry shall be considered valid until the next reboot.
- TTL shall not be set to 0x000000 since this is considered to be the Stop Offer Service Entry.

(RS SOMEIPSD 00008, RS SOMEIPSD 00021)

[PRS_SOMEIPSD_00528] [A sender shall not reference Endpoint Options nor Multicast Options in a Find Service Entry. (RS SOMEIPSD 00008, RS SOMEIPSD 00025)

[PRS_SOMEIPSD_00529] [A receiver shall ignore Endpoint Options and Multicast Options in a Find Service Entry. |(RS_SOMEIPSD_00013, RS_SOMEIPSD_00025)

[PRS SOMEIPSD 00530] [Other Options (neither Endpoint nor Multicast Options), shall still be allowed to be used in a Find Service Entry. |(RS_SOMEIPSD_00013, RS SOMEIPSD 00025)

4.1.2.5.2 Offer Service Entry

[PRS_SOMEIPSD_00355] [The Offer Service entry type shall be used to offer a service to other communication partners. |(RS SOMEIPSD 00013)

[PRS SOMEIPSD 00356] [Offer Service entries shall set the entry fields in the following way:

- Type shall be set to 0x01 (OfferService).
- Service ID shall be set to the Service ID of the service instance offered.
- Instance ID shall be set to the Instance ID of the service instance that is offered.
- Major Version shall be set to the Major Version of the service instance that is offered.



- Minor Version shall be set to the Minor Version of the service instance that is offered.
- TTL shall be set to the lifetime of the service instance. After this lifetime the service instance shall considered not been offered.
- If TTL is set to 0xFFFFFF, the Offer Service entry shall be considered valid until the next reboot.
- TTL shall not be set to 0x000000 since this is considered to be the Stop Offer Service Entry.

(RS SOMEIPSD 00013, RS SOMEIPSD 00025)

[PRS_SOMEIPSD_00357] [Offer Service entries shall always reference at least an IPv4 or IPv6 Endpoint Option to signal how the service is reachable. (RS SOMEIPSD 00013, RS SOMEIPSD 00025)

[PRS SOMEIPSD 00358] [For each Transport Layer Protocol needed for the service (i.e. UDP and/or TCP) an IPv4 Endpoint option shall be added if IPv4 is supported. (RS SOMEIPSD 00013. RS SOMEIPSD 00025)

[PRS SOMEIPSD 00359] [For each Transport Laver Protocol needed for the service (i.e. UDP and/or TCP) an IPv6 Endpoint option shall be added if IPv6 is supported. (RS SOMEIPSD 00013, RS SOMEIPSD 00025)

4.1.2.5.3 Stop Offer Service Entry

[PRS SOMEIPSD 00363] [The Stop Offer Service entry type shall be used to stop offering service instances. |(RS SOMEIPSD 00014)

[PRS_SOMEIPSD_00364] [Stop Offer Service entries shall set the entry fields exactly like the Offer Service entry they are stopping, except:

TTL shall be set to 0x000000.

(RS SOMEIPSD 00014)

4.1.2.5.4 Usage of Options in Entries

[PRS SOMEIPSD 00583]

Table 4.1 shall show the SOME/IP-SD Option types in relation to Entry types which are allowed:

(RS_SOMEIPSD_00025, RS_SOMEIPSD_00008, RS_SOMEIPS RS_SOMEIPSD_00014, RS_SOMEIPSD_00015, RS_SOMEIPSD_00016) RS SOMEIPSD 00013.

	Endpoint	Multicast	Configuration	Load ing	Balanc-
--	----------	-----------	---------------	-------------	---------



FindService	0	0	0-1	0-1
OfferService	1-2	0	0-1	0-1
StopOffer Service	1-2	0	0-1	0-1
Subscribe Event-	1-2	0	0-1	0-1
group				
StopSubscribe	1-2	0	0-1	0-1
Eventgroup				
Subscribe Event-	0	0-1	0-1	0-1
groupAck				
Subscribe Event-	0	0	0-1	0-1
groupNack				

Table 4.1: Allowed Option Types for Entry Types

4.1.2.6 Endpoint Handling for Services and Events

[PRS_SOMEIPSD_00476] [The Service Discovery shall overwrite IP Addresses and Port Numbers with those transported in Endpoint and Multicast Options if the statically configured values are different from those in these options. |(RS SOMEIPSD 00025)

[PRS_SOMEIPSD_00360] [The IP addresses and port numbers of the Endpoint Options shall also be used for transporting events and notification events. (RS SOMEIPSD 00013, RS SOMEIPSD 00025)

[PRS SOMEIPSD 00361] [In case of UDP the endpoint option shall be used for the source address and the source port of the events and notification events, it is also the address the client can send method requests to. |(RS SOMEIPSD 00013, RS SOMEIPSD 00025)

[PRS SOMEIPSD 00362] [In case of TCP the endpoint option shall be used for the IP address and port the client needs to open a TCP connection in order to receive events using TCP. |(RS SOMEIPSD 00013, RS SOMEIPSD 00025)

[PRS_SOMEIPSD_00801] [SOME/IP shall allow services to use UDP and TCP at the same time. |(RS SOMEIPSD 00013, RS SOMEIPSD 00025)

[PRS SOMEIPSD 00802] [Which message is sent by which underlying transport protocol shall be determined by configuration: A Service can use UDP and TCP endpoints at the same time. But per element of the service it shall to be configured whether TCP or UDP is used. |(RS SOMEIPSD 00013, RS SOMEIPSD 00025)

Note: It needs to be restricted in the configuration which methods and which events are provided over TCP/UDP. This also means that the same event can not be provided over TCP and UDP.



4.1.2.6.1 Service Endpoints

The referenced Endpoint Options of the Offer Service entries denotes the

- IP Address and Port Numbers the service instance is reachable at the server.
- IP Address and Port Numbers the service instance sends the events from.

[PRS SOMEIPSD 00480] [Events of this service instance shall not be sent from any other Endpoints than those given in the Endpoint Options of the Offer Service entries. (RS_SOMEIPSD_00013, RS_SOMEIPSD_00025)

[PRS_SOMEIPSD_00481] [If an ECU offers multiple service instances, SOME/IP messages of these service instances shall be differentiated by the information transported in the Endpoint Options referenced by the Offer Service entries. (RS SOMEIPSD 00013, RS SOMEIPSD 00025)

4.1.2.6.2 Eventgroup Endpoints

[PRS SOMEIPSD 00484] [The Endpoint Options referenced in the Subscribe Eventgroup entries shall also be used to send unicast UDP or TCP SOME/IP events for this Service Instance. |(RS SOMEIPSD 00015, RS SOMEIPSD 00025)

Thus the Endpoint Options referenced in the Subscribe Eventgroup entries are the IP Address and the Port Numbers on the client side.

[PRS_SOMEIPSD_00486] [TCP events are transported using the TCP connection the client has opened to the server before sending the Subscribe Eventgroup entry. See Chapter 4.1.2.4.3. | (RS SOMEIPSD 00015, RS SOMEIPSD 00025)

[PRS SOMEIPSD 00487] [The initial events shall be transported using unicast from Server to Client. |(RS SOMEIPSD 00015, RS SOMEIPSD 00025)

[PRS SOMEIPSD 00488] [Subscribe Eventgroup Ack entries shall reference up to 1 Multicast Option for the Internet Protocol used (IPv4 or IPv6). (RS SOMEIPSD 00015, RS SOMEIPSD 00025)

[PRS SOMEIPSD 00489] [The Multicast Option shall be set to UDP as transport protocol. |(RS SOMEIPSD 00015, RS SOMEIPSD 00025)

[PRS SOMEIPSD 00490] [The client shall open the Endpoint specified in the Multicast Option referenced by the Subscribe Eventgroup Ack entry as fast as possible to not miss multicast events. |(RS SOMEIPSD 00015, RS SOMEIPSD 00025)

Example: Figure 4.15 shows an example with the different Endpoint and a Multicast Option:

- The Server offers the Service Instance on Server UDP-Endpoint SU and Server **TCP-Endpoint ST**
- The Client opens a TCP connection



- The Client sends a Subscribe Eventgroup entry with Client UDP-Endpoint CU (unicast) and a Client TCP-Endpoint CT.
- The Server answers with a Subscribe Eventgroup Ack entry with Multicast MU

Then the following operations happen:

- The Client calls a method on the Server
- Request is sent from CU to SU and Response from SU to CU
- For TCP this would be: Request dyn to ST and RESPONSE from ST to CT
- The Server sends a Unicast UDP Event: SU to CU
- The Server sends a Unicast TCP Event: ST to CT
- The Server sends a Multicast UDP Event: SU to MU

Keep in mind that Multicast Endpoints use a Multicast IP Address on the receiver side, i.e. the client, and TCP cannot be used for Multicast communication.

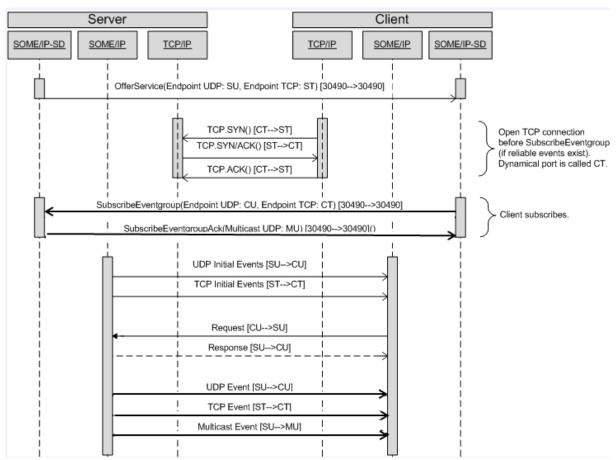


Figure 4.15: Publish/Subscribe Example for Endpoint Options and the usage of ports



4.1.3 Service Discovery Messages

[PRS_SOMEIPSD_00600] [All SD Messages shall be sent to SD PORT. |(RS SOMEIPSD 00001)

[PRS SOMEIPSD 00601] [SD PORT shall be used as the source port for SD Unicast/Multicast Messages. |(RS SOMEIPSD 00002, RS SOMEIPSD 00003)

[PRS_SOMEIPSD_00602] [All unicast SD messages should have SD PORT as destination port unless the SD Endpoint Option defines a different port. (RS SOMEIPSD 00002)

[PRS SOMEIPSD 00603] [All SD multicast messages shall be sent using the SD MULTICAST IP. | (RS SOMEIPSD 00003, RS SOMEIPSD 00022)

Using the previously specified header format, different entries and messages consisting of one or more entries can be built. The specific entries and their header layouts are explained in the following sections.

4.1.3.1 Eventgroup Entry

4.1.3.1.1 Subscribe Eventgroup Entry

[PRS_SOMEIPSD_00385] [The Subscribe Eventgroup entry type shall be used to subscribe to an eventgroup. |(RS SOMEIPSD 00015)

[PRS SOMEIPSD 00386] [Subscribe Eventgroup entries shall set the entry fields in the following way:

- Type shall be set to 0x06 (SubscribeEventgroup).
- Service ID shall be set to the Service ID of the service instance that includes the eventaroup subscribed to.
- Instance ID shall be set to the Instance ID of the service instance that includes the eventgroup subscribed to.
- Major Version shall be set to the Major Version of the service instance of the eventgroup subscribed to.
- Eventgroup ID shall be set to the Eventgroup ID of the eventgroup subscribed to.
- Minor Version shall be set to the Minor Version of the service instance of the eventgroup subscribed to.
- TTL shall be set to the lifetime of the subscription.
 - If set to 0xFFFFFF, the Subscribe Eventgroup entry shall be considered valid until the next reboot.



- TTL shall not be set to 0x000000 since this is considered to be the Stop Offer Service Entry.
- Reserved shall be set to 0x00 until further notice.
- Initial Data Requested Flag shall be set to 1, if the client sends the first subscribe in sequence to trigger the sending of initial events. Set to 0 otherwise.
- Reserved2 shall be set to three 0 bits.
- Counter shall be used to differentiate between parallel subscribes to the same eventgroup of the same service (only difference in endpoint). If not used, set to 0x0.

(RS SOMEIPSD 00015)

[PRS_SOMEIPSD_00387] [Subscribe Eventgroup entries shall reference one or two IPv4 and/or one or two IPv6 Endpoint Options (one for UDP, one for TCP). (RS SOMEIPSD 00015, RS SOMEIPSD 00025)

4.1.3.1.2 Stop Subscribe Eventgroup Entry

[PRS_SOMEIPSD_00388] [The Stop Subscribe Eventgroup entry type shall be used to stop subscribing to eventgroups. |(RS SOMEIPSD 00017)

[PRS_SOMEIPSD_00389] [Stop Subscribe Eventgroup entries shall set the entry fields exactly like the Subscribe Eventgroup entry they are stopping, except:

• TTL shall be set to 0x000000.

(RS SOMEIPSD 00017)

[PRS SOMEIPSD 00574] [A Stop Subscribe Eventgroup Entry shall reference the same options the Subscribe Eventgroup Entry referenced. This includes but is not limited to Endpoint and Configuration options. |(RS SOMEIPSD 00017)

4.1.3.1.3 Subscribe Eventgroup Acknowledgement (Subscribe Eventgroup Ack) Entry

[PRS SOMEIPSD 00390] [The Subscribe Eventgroup Acknowledgment entry type shall be used to indicate that Subscribe Eventgroup entry was accepted. (RS SOMEIPSD 00015)

[PRS SOMEIPSD 00391] [Subscribe Eventgroup Acknowledgment entries shall set the entry fields in the following way:

• Type shall be set to 0x07 (SubscribeEventgroupAck).



 Service ID, Instance ID, Major Version, Eventgroup ID, TTL, Reserved, Initial Data Requested Flag, Reserved2, and Counter shall be the same value as in the Subscribe Eventgroup that is being answered.

(RS SOMEIPSD_00015)

[PRS_SOMEIPSD_00392] [Subscribe Eventgroup Ack entries referencing events and notification events that are transported via multicast shall reference an IPv4 Multicast Option and/or and IPv6 Multicast Option. |(RS SOMEIPSD 00015)

4.1.3.1.4 Subscribe Eventgroup Negative Acknowledgement (Subscribe Eventgroup Nack) Entry

[PRS_SOMEIPSD_00393] [The Subscribe Eventgroup Negative Acknowledgment entry type shall be used to indicate that Subscribe Eventgroup entry was NOT accepted. |(RS SOMEIPSD 00015)

[PRS_SOMEIPSD_00394] [Subscribe Eventgroup Negative Acknowledgment entries shall set the entry fields in the following way:

- Type shall be set to 0x07 (SubscribeEventgroupAck).
- Service ID, Instance ID, Major Version, Eventgroup ID, Counter, and Reserved shall be the same value as in the Subscribe that is being answered.
- The TTL shall be set to 0x000000.

(RS SOMEIPSD 00015)

[PRS SOMEIPSD 00566] [Reasons to not accept a Subscribe Eventgroup include (but are not limited to):

- Combination of Service ID, Instance ID, Eventgroup ID, and Major Version is unknown
- Required TCP-connection was not opened by client
- Problems with the references options occurred
- Resource problems at the Server

(RS SOMEIPSD 00015)

[PRS SOMEIPSD 00527] [When the client receives a SubscribeEventgroupNack as answer on a SubscribeEventgroup for which a TCP connection is required, the client shall check the TCP connection and shall restart the TCP connection if needed. (RS SOMEIPSD 00015)

Rational:

The server might have lost the TCP connection and the client has not.

Checking the TCP connection might include the following:



- Checking whether data is received for e.g. other Eventgroups.
- Sending out a Magic Cookie message and waiting for the TCP ACK.
- Reestablishing the TCP connection.

4.1.4 Service Discovery Communication Behavior

[PRS SOMEIPSD 00800] [SOME/IP Service Discovery shall reduce the number of Service Discovery messages by packing entries together whenever possible. (RS SOMEIPSD 00025)

4.1.4.1 Startup Behavior

[PRS SOMEIPSD 00395] [For each Service Instance or Eventgroup the Service Discovery shall have at least these three phases in regard to sending entries:

- Initial Wait Phase
- Repetition Phase
- Main Phase

(RS SOMEIPSD 00025)

Note:

An actual implemented state machine will need more than just states for these three phases. E.g. local services can be still down and remote services can be already known (no finds needed anymore).

[PRS SOMEIPSD 00397] [The service discovery shall enter the Initial Wait Phase for a client service instance when the link on the interface needed for this service instance is up and the client service is requested by the application. |(RS SOMEIPSD 00025, RS SOMEIPSD 00012)

[PRS SOMEIPSD 00133] [The service discovery shall enter the Initial Wait Phase for a server service instance when the link on the interface needed for this service instance is up and the server service is available. |(RS SOMEIPSD 00025, RS SOMEIPSD 00012)

Note:

It is possible that the link is up but the service is not yet available on server side

Systems has started means here the needed applications and possible external sensors and actuators as well. Basically the functionality needed by this service instance has to be ready to offer a service and finding a service is applicable after some application requires it.



[PRS SOMEIPSD 00399] [The Service Discovery shall wait based on the INI-TIAL DELAY after entering the Initial Wait Phase and before sending the first messages for the Service Instance. |(RS SOMEIPSD 00025)

[PRS SOMEIPSD 00400] [INITIAL DELAY shall be defined as a minimum and a maximum delay. |(RS SOMEIPSD 00025)

[PRS_SOMEIPSD_00401] [The wait time shall be determined by choosing a random value between the minimum and maximum of INITIAL DELAY. (RS SOMEIPSD 00025)

[PRS_SOMEIPSD_00402] [The Service Discovery shall use the same random value for

- Multiple entries of different types in order to pack them together for a reduced number of messages.
- Different service instances so that it can pack multiple offers together.

(RS SOMEIPSD 00025)

[PRS_SOMEIPSD_00403] [SOME/IPService Discovery shall pack entries together, when no random delay is involved but the messages can be sent at the same time. (RS SOMEIPSD 00025)

For example shall all Subscribe Eventgroup entries of a message be answered together in one message.

[PRS_SOMEIPSD_00404] [After sending the first message the Repetition Phase of this Service Instance/these Service Instances is entered. |(RS SOMEIPSD 00025)

[PRS SOMEIPSD 00405] [The Service Discovery shall wait in the Repetitions Phase based on REPETITIONS BASE DELAY. (RS SOMEIPSD 00025)

[PRS_SOMEIPSD_00406] [After each message sent in the Repetition Phase the delay is doubled. |(RS SOMEIPSD 00025)

[PRS SOMEIPSD 00407] [The Service Discovery shall send out only up to REPE-TITIONS MAX entries during the Repetition Phase. |(RS SOMEIPSD 00025)

[PRS SOMEIPSD 00408] [Sending Find entries shall be stopped after receiving the corresponding Offer entries by jumping to the Main Phase in which no Find entries are sent. |(RS SOMEIPSD 00025)

[PRS SOMEIPSD 00409] [If REPETITIONS MAX is set to 0, the Repetition Phase shall be skipped and the Main Phase is entered for the Service Instance after the Initial Wait Phase. |(RS_SOMEIPSD_00025)

[PRS SOMEIPSD 00410] [After the Repetition Phase the Main Phase is being entered for a Service Instance. |(RS SOMEIPSD 00025)



[PRS SOMEIPSD 00411] [After entering the Main Phase, the provider shall wait 1*CYCLIC OFFER DELAY before sending the first offer entry message. (RS SOMEIPSD 00025)

[PRS SOMEIPSD 00412] [In the Main Phase Offer Messages shall be sent cyclically if a CYCLIC OFFER DELAY is configured. |(RS SOMEIPSD 00025)

[PRS SOMEIPSD 00413] [After a message for a specific Service Instance the Service Discovery waits for 1*CYCLIC_OFFER_DELAY before sending the next message for this Service Instance. |(RS SOMEIPSD 00025)

[PRS_SOMEIPSD_00415] [For Find entries (Find Service and Find Eventgroup) no cyclic messages are allowed in Main Phase. |(RS SOMEIPSD 00025)

[PRS SOMEIPSD 00582] [Subscribe EventGroup Entries shall be triggered by Offer entries, which are sent cyclically. |(RS SOMEIPSD 00025)

[PRS SOMEIPSD 00416] [Example:

Initial Wait Phase:

- Wait for random delay in Range(INITIAL DELAY MIN, MAX)
- Send message (Find Service and Offer Service entries)

Repetition Phase (REPETITIONS BASE DELAY=100ms, REPETITIONS MAX=2):

- Wait $2^0 * 100ms$
- Send message (Find Service and Offer Service entries)
- Wait $2^1 * 100ms$
- Send message (Find Service and Offer Service entries)

Main Phase (as long message is active and CYCLIC OFFER DELAY is defined):

- Wait CYCLIC OFFER DELAY
- Send message (Offer Service entries)

(RS SOMEIPSD 00025)

4.1.4.2 Server Answer Behavior

[PRS_SOMEIPSD_00417] [The Service Discovery shall delay answers to entries that were received in multicast SOME/IP-SD messages using the configuration item RE-QUEST_RESPONSE_DELAY. This is valid for the following two cases:

- Offer entry (unicast or multicast) after received find entry (multicast)
- Subscribe entry (unicast) after received offer entry (multicast)

(RS SOMEIPSD 00025)



[PRS SOMEIPSD 00419] [The REQUEST RESPONSE DELAY shall not apply if unicast messages are answered with unicast messages. |(RS SOMEIPSD 00025)

[PRS SOMEIPSD 00420] [REQUEST RESPONSE DELAY shall be specified by a minimum and a maximum. |(RS SOMEIPSD 00025)

[PRS_SOMEIPSD_00421] [The actual delay shall be randomly chosen between minimum and maximum of REQUEST RESPONSE DELAY. (RS SOMEIPSD 00025)

[PRS SOMEIPSD 00422] [For basic implementations all Find Service entries (no matter of the state of the Unicast Flag) shall be answered with Offer Service entries transported using unicast. |(RS SOMEIPSD 00025)

[PRS_SOMEIPSD_00423] [For optimization purpose the following behaviors shall be supported as option:

- Find messages received with the Unicast Flag set to 1 in main phase, shall be answered with a unicast response if the last offer was sent less than 1/2 CYCLIC_OFFER_DELAY ago.
- Find messages received with the Unicast Flag set to 1 in main phase, shall be answered with a multicast RESPONSE if the last offer was sent 1/2 CYCLIC_OFFER_DELAY or longer ago.
- Find messages received with Unicast Flag set to 0 (multicast), shall be answered with a multicast response. (Note: this was only needed in earlier migration scenarios and will go away in the future)

(RS SOMEIPSD 00025)

4.1.4.3 Shutdown Behavior

[PRS_SOMEIPSD_00427] [When a server service instance of an ECU is in the Repetition and Main Phase and is being stopped, a Stop Offer Service entry shall be sent out. |(RS_SOMEIPSD_00017, RS_SOMEIPSD_00012)

[PRS_SOMEIPSD_00751] [When the link goes down for a server service instance in the Initial Wait Phase, Repetition Phase or Main Phase, the service discovery shall enter the Initial Wait Phase when the link is up again and the service is still available. (RS SOMEIPSD 00017)

[PRS_SOMEIPSD_00752] [When the link goes down for a client service instance in the Initial Wait Phase, Repetition Phase or Main Phase, the service discovery shall enter the Initial Wait Phase when the link is up again and the service is still requested. (RS SOMEIPSD 00017)

[PRS_SOMEIPSD_00428] [When a server sends out a Stop Offer Service entry all subscriptions for this service instance shall be deleted on the server side. (RS SOMEIPSD 00017)



[PRS SOMEIPSD 00429] [When a client receives a Stop Offer Service entry all subscriptions for this service instance shall be deleted on the client side. (RS SOMEIPSD 00017)

[PRS_SOMEIPSD_00430] [When a client receives a Stop Offer Service entry, the client shall not send out Find Service entries but wait for Offer Service entry or change of status (application, network management, Ethernet link, or similar). (RS SOMEIPSD 00017)

[PRS_SOMEIPSD_00431] [When a client service instance of an ECU is in the Main Phase and is being stopped (i.e. the service instance is released), the SD shall send out Stop Subscribe Eventgroup entries for all subscribed Eventgroups. (RS SOMEIPSD 00017)

[PRS_SOMEIPSD_00432] [When the whole ECUs is being shut down Stop Offer Service entries shall be sent out for all service entries and Stop Subscribe Eventgroup entries for Eventgroups. |(RS SOMEIPSD 00017)

4.1.4.4 State Machines

[PRS SOMEIPSD 00433] [In this section the state machines of the client and server are shown. |(RS SOMEIPSD 00025)

[PRS_SOMEIPSD_00434]

SOME/IP Service State Machine Server is Figure 4.16 shown in (RS SOMEIPSD 00025)



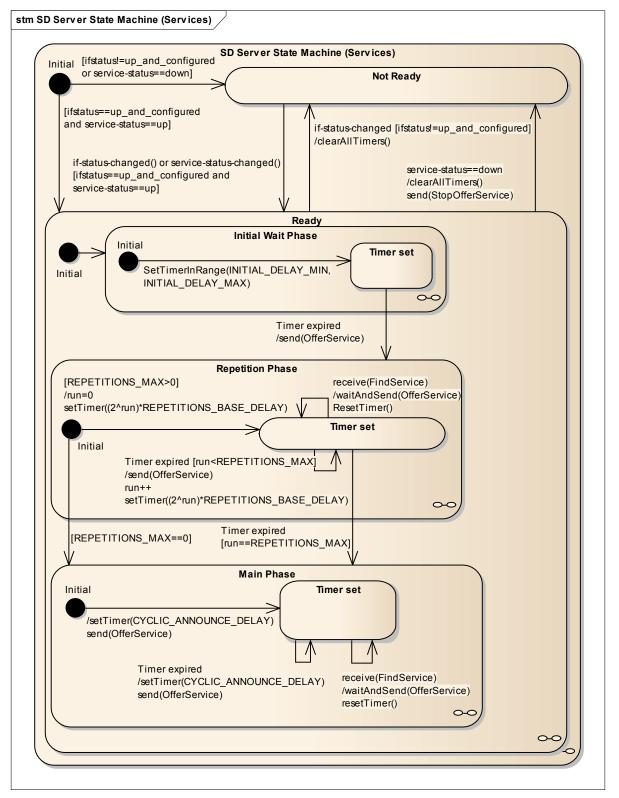


Figure 4.16: SOME/IP Service State Machine Server

[PRS_SOMEIPSD_00435]



SOME/IP Service State Machine Client is shown in Figure 4.17 (RS SOMEIPSD 00025)

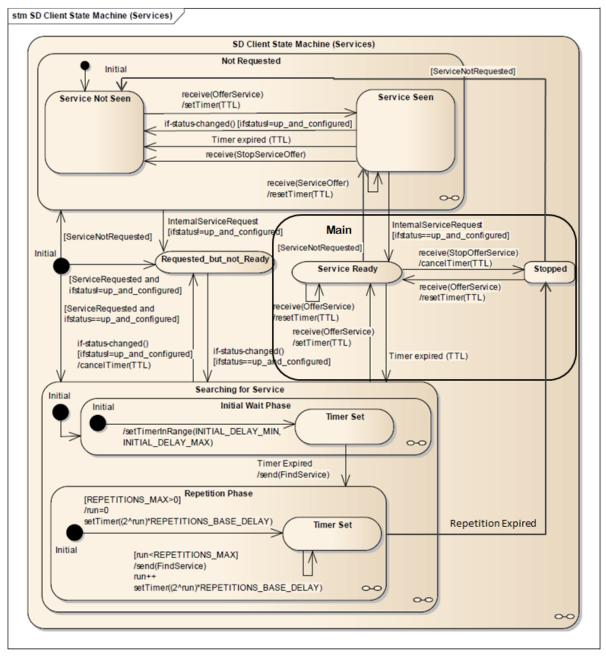


Figure 4.17: SOME/IP Service State Machine Client

4.1.4.5 SOME/IP-SD Mechanisms and Errors

In this section SOME/IP-SD in cases of errors (e.g. lost or corrupted packets) is discussed. This is also be understood as rationale for the mechanisms used and the configuration possible.



Soft State Protocol: SOME/IP-SD was designed as soft state protocol, that means that entries come with a lifetime and need to be refreshed to stay valid (setting the TTL to the maximum value shall turn this off).

Initial Wait Phase:

The Initial Wait Phase was introduced for two reasons: deskewing events of starting ECUs to avoid traffic bursts and allowing ECUs to collect multiple entries in SD messages.

Repetition Phase:

The Repetition Phase was introduced to allow for fast synchronization of clients and servers. If the clients startup later, it will find the server very fast. And if the server starts up later, the client can be found very fast. The Repetition Phase increases the time between two messages exponentially to avoid that overload situtaions keep the system from synchronization.

Main Phase:

In the Main Phase the SD tries to stabilize the state and thus decreases the rate of packets by sending no Find Services anymore and only offers in the cyclic interval (e.g. every 1s).

Request-Response-Delay:

SOME/IP-SD shall be configured to delay the answer to entries in multicast messages by the Request-Response-Delay. This is useful in large systems with many ECUs. When sending a SD message with many entries in it, a lot of answers from different ECUs arrive at the same time and put large stress on the ECU receiving all these answers.



4.1.4.6 Error Handling

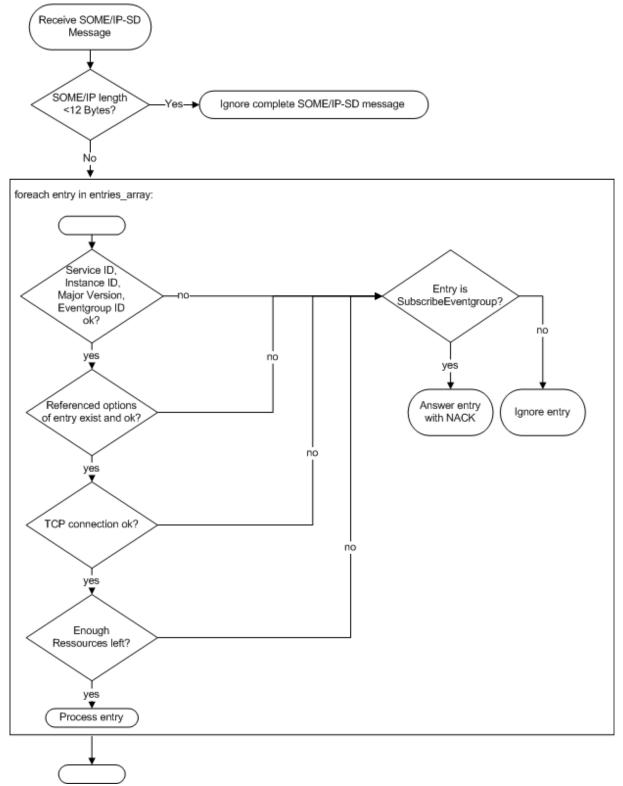


Figure 4.18: SOME/IP-SD Error Handling



Figure 4.18 shows a simplified process for the error handling of incoming SOME/IP-SD messages.

[PRS SOMEIPSD 00124] [For error handling of incoming SOME/IP-SD ([PRS_SOMEIPSD_00125], messages. Execute the checks described in [PRS SOMEIPSD 00126], [PRS SOMEIPSD 00127], [PRS SOMEIPSD 00128], [PRS SOMEIPSD 00129], [PRS SOMEIPSD 00803], [PRS SOMEIPSD 00130], [PRS SOMEIPSD 00131], [PRS SOMEIPSD 00132]). If at least one of these checks fails, you need to:

- Answer with a Subscribe Eventgroup NACK, if the original entry was a Subscribe Eventgroup entry
- Ignore, if the original entry was not a Subscribe Eventgroup entry

(RS SOMEIPSD 00019)

[PRS SOMEIPSD 00125] [Check that at least enough bytes for an empty SOME/IP-SD message are present, i.e the message is at least 12 Bytes long. (RS SOMEIPSD 00019)

[PRS SOMEIPSD 00126] Γ Check if the Service ID is known (RS SOMEIPSD 00019)

[PRS SOMEIPSD 00127] Check if the Instance ID of this Service ID is known (RS SOMEIPSD 00019)

[PRS_SOMEIPSD_00128] [Check if the Major Version of this Service Instance is known |(RS SOMEIPSD 00019)

[PRS_SOMEIPSD_00129] [Check if the Eventgroup ID of the Service Instance with Major Version is known (only applicable for eventgroup entries) (RS SOMEIPSD 00019)

[PRS SOMEIPSD 00803] [Check that the length of the Entries Array has a valid size. (RS SOMEIPSD 00019)

[PRS SOMEIPSD 00130] [Check if the referenced Options exist in the options array and are syntactically ok:

- Length of Options Array is consistent
- if number of opt1 equals 0, the Index 1st options also equals 0
- if number of opt2 equals 0, the Index 2nd options also equals 0
- Option Type is known
- Option Length is consistent
- Option is valid for entry
- Endpoint Options with valid L4-Protocol field

(RS SOMEIPSD 00019)



[PRS SOMEIPSD 00131] [Check if the TCP connection is already present (only applicable, if TCP is configured for Eventgroup and Subscribe Eventgroup entry was received) |(RS SOMEIPSD 00019)

[PRS_SOMEIPSD_00132] [Check if enough resources are left (e.g. Socket Connections) | (RS SOMEIPSD 00019)

4.1.5 Announcing non-SOME/IP protocols with SOME/IP-SD

Besides SOME/IP other communication protocols are used within the vehicle; e.g. for Network Management, Diagnosis, or Flash Updates. Such communication protocols might need to communicate a service instance or have eventgroups as well.

[PRS_SOMEIPSD_00437] [For Non-SOME/IP protocols (the application protocol itself doesn't use SOME/IP but it is published over SOME/IP SD) a special Service-ID shall be used and further information shall be added using the configuration option:

- Service-ID shall be set to 0xFFFE (reserved)
- Instance-ID shall be used as described for SOME/IP services and eventgroups.
- The Configuration Option shall be added and shall contain exactly one entry with key "otherserv" and a configurable non-empty value that is determined by the system department.

(RS SOMEIPSD 00004)

[PRS SOMEIPSD 00438] [SOME/IP services shall not use the otherserv-string in the Configuration Option. |(RS SOMEIPSD 00004)

[PRS SOMEIPSD 00439] [For Find Service/Offer Service/Request Service entries the otherserv-String shall be used when announcing non-SOME/IP service instances. (RS SOMEIPSD 00004)

[PRS_SOMEIPSD_00440]

Example for valid otherserv-string: "otherserv=internaldiag". Example for an invalid otherserv-string: "otherserv". Example for an invalid otherserv-string: "otherserv=". |(RS SOMEIPSD 00004)



AUTOSAR SOME/IP Service Discovery Protocol Specification AUTOSAR FO Release 1.4.0

	0 1 2 3 4 5 6 7		ID (Service I	16 17 18 19 20 21 22 23 D / Method ID) [32 bit] FF 8100)	24 25 26 27	28 29 30 31	bit of
	Length [32 bit] = 0x0000 005 C (92)						
		Request	ID (Client ID	/ Session ID) [32 bit]			
	Protocol Version [8 bit]Interface Version [8 bit]Message Type [8 bit]Return Code [8 bit]=0x01=0x01=0x02=0x00						
	Flags [8 bit] = 0x80			Reserved [8 bit =0x00]			
		Length		ray in Bytes [32 bit] 0020 (32)			
	Type =0x00 (Find)		t options 0	Index 2nd options =0	# of opt 1 =0 (none)	# of opt 2 = 0 (none)	
	Servi =0x1	ce ID 1001			nce ID FF (all)	1	
	Major Version =0xff (any)		=	TTL 3600 (search is valid for 1	h)		
	Minor Version =0xFFFF FFFF (any)						
Example:	Type =0x01 (Offer)	Index 1s	t options =0	Index 2nd options =0	# of opt 1 =2	# of opt 2 =0 (none)	
Example.	Servi =0xF	ce ID FFE		Instance ID =0x0001			
	Major Version =0x01		=3	TTL (offer is valid for 3 second	ds)		
Г		I	Minor \ =0x000				
		Len	gth of Option = 0x0000	s Array in Bytes 0028 (40)			
►	LengthTypeReserved=0x0009=0x04 (IPv4 Endpoint)=0x00						
	IPv4-Address = 192.168.0.1						
	Reserved L4-Proto Port Number =0x00 =0x06 (TCP) =0x1A91 (Port 6801)						
L,		Length =0x0025		Type =0x01 (Config)		erved x00	
		[0>	(16]otherserv	=internaldiag[0]	1		

Figure 4.19: SOME/IP-SD Example PDU for Non-SOME/IP-SD



4.1.6 Publish/Subscribe with SOME/IP and SOME/IP-SD

Note: In contrast to the SOME/IP request/response mechanism there may be cases in which a client requires a set of parameters from a server, but does not want to request that information each time it is required. These are called notifications and concern events and fields.

[PRS_SOMEIPSD_00443] [All clients needing events and/or notification events shall register using the SOME/IP-SD at run-time with a server. |(RS SOMEIPSD 00013, RS SOMEIPSD 00014, RS SOMEIPSD 00015, RS SOMEIPSD 00016)

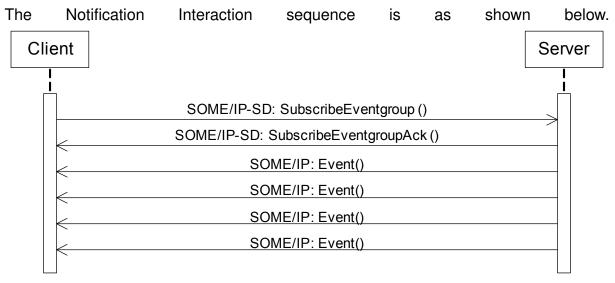


Figure 4.20: Notification interaction

This feature is comparable but NOT identical to the MOST notification mechanism.

[PRS SOMEIPSD 00446] [With the SOME/IP-SD entry Offer Service the server offers to push notifications to clients; thus, it shall be used as trigger for Subscriptions. |(RS SOMEIPSD 00013, RS SOMEIPSD 00014, RS SOMEIPSD 00015, RS SOMEIPSD 00016)

[PRS_SOMEIPSD_00449] [Each client shall respond to a SOME/IP-SD Offer Service entry from the server with a SOME/IP-SD Subscribe Eventgroup entry as long as the client is still interested in receiving the notifications/events of this eventgroup.

If the client is able to reliably detect the reboot of the server using the SOME/IP-SD messages reboot flag, the client may choose to only answer Offer Service messages after the server reboots if configured to do so (TTL set to maximum value). The client make sure that this works reliable even when the SOME/IP-SD messages of the server are lost. |(RS SOMEIPSD 00015)

[PRS SOMEIPSD 00703] [The client shall explicitly request Initial Events by setting the Initial Data Requested Flag, if it has no active subscription to the Eventgroup. (RS SOMEIPSD 00015)



[PRS SOMEIPSD 00704] [If the client sends out additional Subscribe Eventgroup entries and the TTL of the previous Subscribe has not expired, then the client shall not request Initial Events. |(RS_SOMEIPSD_00015, RS_SOMEIPSD_00020)

Reasons for the client to explicitly request Initial Events include but are not limited to:

- The client is currently not subscribed to the Eventaroup.
- The client has seen a link-down/link-up after the last Subscribe Eventgroup entry.
- The client has not received a Subscribe Eventgroup Ack after the last regular Subscribe Eventgroup
- The client has detected a Reboot of the Server of this Services.

[PRS_SOMEIPSD_00570] [If the client subscribes to two or more eventgroups including one or more identical events or fields, the server shall not send duplicated events or notification events for the field. This does mean regular events and not initial events. (RS SOMEIPSD 00015)

[PRS SOMEIPSD 00450]

Publish/Subscribe with link loss at client is as shown in Figure 4.21 (RS SOMEIPSD 00015)



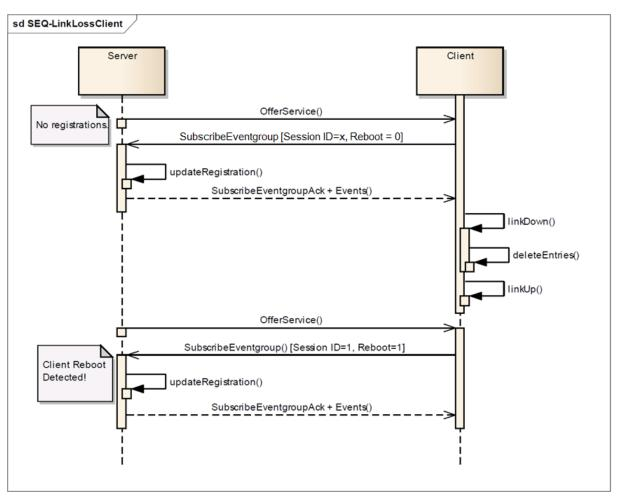


Figure 4.21: Publish/Subscribe with link loss at client (figure ignoring timings)

Note: The server sending Offer Service entries as implicit Publishes has to keep state of Subscribe Eventgroup messages for this eventgroup instance in order to know if notifications/events have to be sent.

[PRS SOMEIPSD 00452] [A client shall deregister from a server by sending a SOME/IP-SD Subscribe Eventgroup message with TTL=0 (Stop Subscribe Eventgroup see [PRS_SOMEIPSD_00389]). |(RS_SOMEIPSD_00017, RS_SOMEIPSD_00020)

[PRS_SOMEIPSD_00453]

Publish/Subscribe Registration/Deregistration behavior is as shown in Figure 4.22 (RS SOMEIPSD 00015, RS SOMEIPSD 00017)



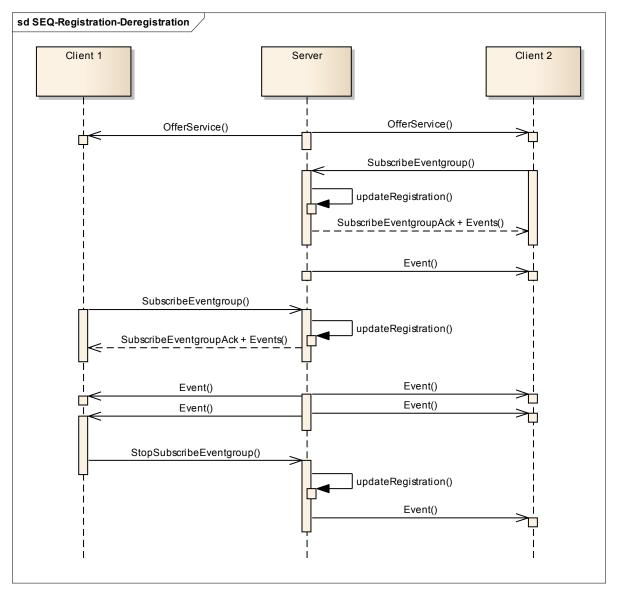


Figure 4.22: Publish/Subscribe Registration/Deregistration behavior (figure ignoring timings)

[PRS_SOMEIPSD_00454] [The SOME/IP-SD on the server shall delete the subscription, if a relevant SOME/IP error occurs after sending an event or notification event. (RS SOMEIPSD 00017, RS SOMEIPSD 00019)

The error includes but is not limited to not being able to reach the communication partner and errors of the TCP connection.

[PRS_SOMEIPSD_00457]

Publish/Subscribe with link loss at server is as shown in Figure 4.23 (RS SOMEIPSD 00013, RS SOMEIPSD 00015)



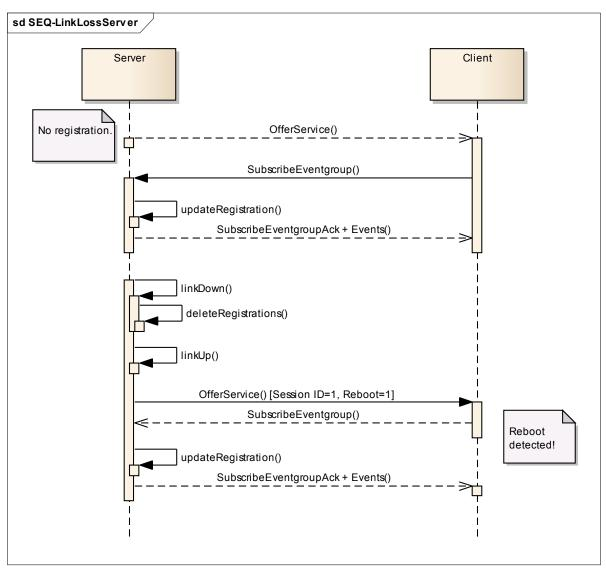


Figure 4.23: Publish/Subscribe with link loss at server (figure ignoring timings)

[PRS SOMEIPSD 00461] [The client shall open a TCP connection to the server before sending the Subscribe Eventgroup entry if the Service is offered over TCP and the client requests an Eventgroup over TCP according to the configuration. (RS SOMEIPSD 00015)

[PRS_SOMEIPSD_00462] [After a client has sent a Subscribe Eventgroup entry the server shall send a Subscribe Eventgroup Ack entry. |(RS SOMEIPSD 00015)

[PRS_SOMEIPSD_00463] [The client shall wait for the Subscribe Eventgroup Ack entry acknowledging a Subscribe Eventgroup entry. If this Subscribe Eventgroup Ack entry does not arrive before the next Subscribe Eventgroup entry is sent, the client shall do the following:

• If the "Explicit Initial Data Control Flag of the Server is set to 0, send a Stop Subscribe Eventgroup entry and a Subscribe Eventgroup entry in the same SOME/IP-SD message the Subscribe Eventgroup entry would have been sent with.



• If the "Explicit Initial Data Control Flag of the Server is set to 1, set the Initial Data Requested Flag of the next Subscribe Eventgroup Entry to 1.

(RS SOMEIPSD 00015) Note:

This behavior exists to cope with short durations of communication loss, so new Initial Events are triggered to lower the effects of the loss of messages.

[PRS_SOMEIPSD_00577] [The requirement [PRS_SOMEIPSD_00463] shall not be applied to Offer Service entries that are a reaction to Find Service entries. This means that the Subscribe Eventgroup Ack entry of a Subscribe Eventgroup entry that was triggered by a unicast Offer Service entry is not monitored as well as upon a unicast Offer Service entry the Stop Subscribe Eventgroup entry/Subscribe Eventgroup entry is not sent. |(RS SOMEIPSD 00015)

Rationale:

If a client sends a Subscribe Eventgroup entry as a reaction to a unicast offer, and a multicast offer arrives immediately after that but before the the Subscribe Eventgroup Ack entry could be sent by the server and received, the client shall not complain (i.e. Stop Subscribe/Subscribe) about a not yet received acknowledgement.

Note:

This behavior exists to cope with short durations of communication loss. The receiver of a Stop Subscribe Eventgroup and Subscribe Eventgroup combination would sent out Initial Events to lower the effects of the loss of messages.

[PRS SOMEIPSD 00464] [If the initial value is of concern - i.e. for fields - and the client has the Explicit Initial Data Control Flag (in the SOME/IP-SD header) set to 0, the server shall send the first notifications/events (i.e. initial events) immediately after sending the Subscribe Eventgroup Ack. |(RS SOMEIPSD 00015)

[PRS_SOMEIPSD_00822] [If the server receives a Subscribe Eventgroup entry with the Explicit Initial Data Control Flag (in the SOME/IP-SD header) set to 1, the server shall send notifications/events (i.e. initial events) immediately after sending the Subscribe Eventgroup Ack. |(RS SOMEIPSD 00015)

[PRS SOMEIPSD 00823] [The client shall repeat the Subscribe Eventgroup entry, if it did not receive the notifications/events in a configurable timeout independent of the setting of the Explicit Initial Data Control Flag. (RS SOMEIPSD 00015)

[PRS SOMEIPSD 00465] [It is not allowed to send initial values of events upon subscriptions (pure event and not field). |(RS SOMEIPSD 00015)

[PRS SOMEIPSD 00120] [The event messages of field notifiers shall be sent on subscriptions (field and not pure event). |(RS SOMEIPSD 00015)

[PRS_SOMEIPSD_00121] [If a subscription was already valid and is updated by a Subscribe Eventgroup entry, no initial events shall be sent. |(RS SOMEIPSD 00015)

[PRS SOMEIPSD 00122] [Receiving Stop Subscribe / Subscribe combinations trigger initial events of field notifiers. |(RS SOMEIPSD 00015)



[PRS_SOMEIPSD_00123] [The initial events shall be sent after the Subscribe Eventgroup Ack. | (RS SOMEIPSD 00015)

[PRS SOMEIPSD 00466]

Publish/Subscribe State Diagram (server behavior for unicast eventgroups) is as shown in Figure 4.24 |(RS_SOMEIPSD_00015, RS_SOMEIPSD_00016)

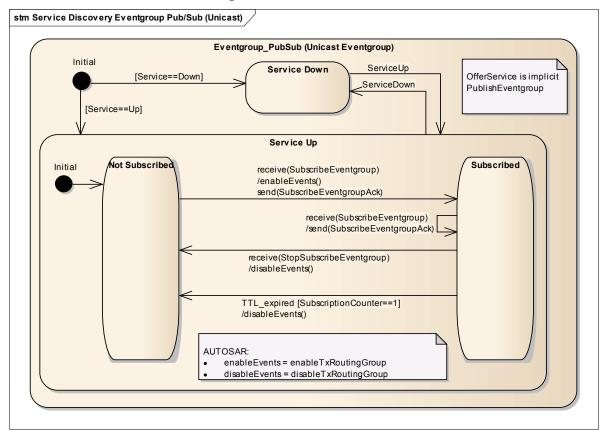


Figure 4.24: Publish/Subscribe State Diagram (server behavior for unicast eventgroups)

[PRS SOMEIPSD 00571] [If a client subscribes to different eventgroups of the same Service Instance that all include the same field in different SOME/IP-SD messages, the Server shall send out the initial events for this field for every subscription separately. (RS SOMEIPSD 00015)

[PRS_SOMEIPSD_00572] [If a client subscribes to different eventgroups of the same Service Instance that all include the same field in the same SOME/IP-SD message, the Server may choose to not send out the initial event for this field more than once. (RS SOMEIPSD 00015)

Note:

This means the Server can optimize by sending the initial events only once, if supported by its architecture.

[PRS SOMEIPSD 00467]



Publish/Subscribe State Diagram (server behavior for multicast eventgroups) is as shown in Figure 4.25 |(RS SOMEIPSD 00015, RS SOMEIPSD 00016)

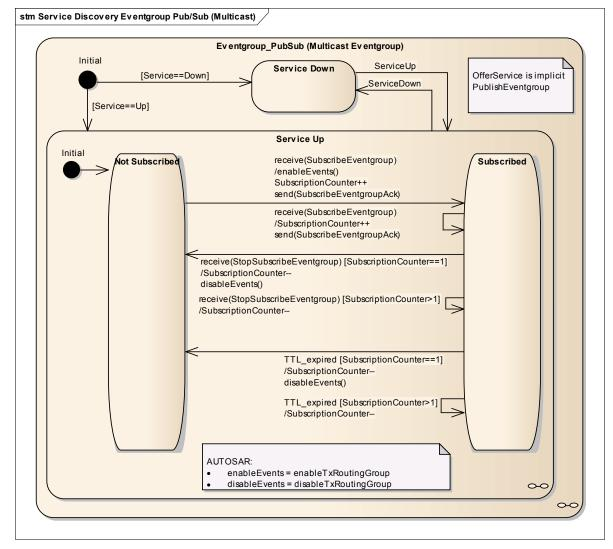


Figure 4.25: Publish/Subscribe State Diagram (server behavior for multicast eventgroups)

[PRS_SOMEIPSD_00468]



Publish/Subscribe State Diagram (server behavior for adaptive unicast/multicast eventgroups) is as shown in Figure 4.26 (RS SOMEIPSD 00015, RS SOMEIPSD 00016)

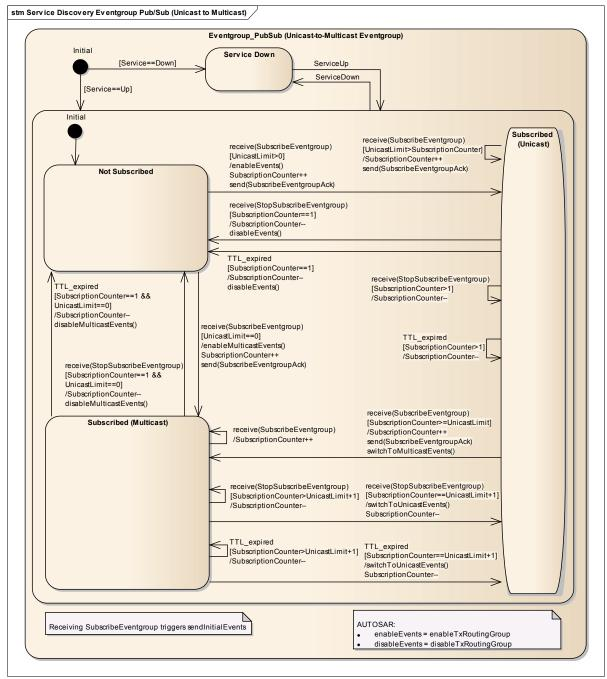


Figure 4.26: Publish/Subscribe State Diagram (server behavior for adaptive unicast/multicast eventgroups)

[PRS SOMEIPSD 00134] [SOME/IP-SD shall support automated switching from unicast to multicast if a configured threshold of the numbers of subscribers was reached. (RS_SOMEIPSD_00025, RS_SOMEIPSD_00016)

[PRS_SOMEIPSD_00470] [SOME/IP SD Protocol shall support implicit configuration of communication endpoints and registrations of subscribers. These shall be



based on static configurations and not use any SD messages on the network. (RS SOMEIPSD 00025, RS SOMEIPSD 00015)

Note:

Depending on the project the use case can exist to use services based on a static configuration where no Service Discovery takes place on the network at all. In such cases of implicit registrations, there are no find or subscribe messages exchanged but the services can be used out of the box. Such preconfigurations are not part of SOME/IP or SOME/IP SD. Hence, their configuration and implementation is project specific.

[PRS SOMEIPSD 00472] [The following entries shall be transported by unicast only:

- Subscribe Eventgroup
- Stop Subscribe Eventgroup
- Subscribe Eventgroup Ack
- Subscribe Eventgroup Nack

(RS SOMEIPSD 00015)

4.1.7 Reserved and special identifiers for SOME/IP and SOME/IP-SD.

In this chapter an overview of reserved and special identifiers are shown.

[PRS SOMEIPSD 00515] [Reserved and special Service-IDs: Table 4.2 | (RS $\overline{SOMEIPSD}$ $\overline{0}0025$)

Service-ID	Description
0x0000	Reserved
0xFF00 - 0xFF1F	Reserved for Testing at OEM
0xFF20 - 0xFF3F	Reserved for Testing at Tier-1
0xFF40 - 0xFF5F	0xFF5F Reserved for ECU Internal Communication (Tier-1 proprietary)
0xFFFE	Reserved for announcing non-SOME/IP service instances.
0xFFFF	SOME/IP and SOME/IP-SD special service (Magic Cookie, SOME/IP-
	SD,).

Table 4.2: Reserved and Special Service-IDs

[PRS SOMEIPSD 00516] [Reserved and special Instance-IDs: Table 4.3 | $(RS \ \overline{SOMEIPSD} \ \overline{0}0025)$

Instance-ID	Description
0x0000	Reserved
0xFFFF	All Instances

Table 4.3: Reserved and Special Instance-IDs



[PRS_SOMEIPSD_00517] [Reserved and special Method-IDs/Event-IDs: Table 4.4 | (RS_SOMEIPSD_00025)

Method-ID	Description
0x0000	Reserved
0x7FFF	Reserved
0x8000	Reserved
0xFFFF	Reserved

Table 4.4: Reserved and Special Method/Event-IDs

Γ

[PRS_SOMEIPSD_00531] $(RS_\overline{SOMEIPSD}_\overline{0}0025)$

Reserved eventgroup-IDs:

Table 4.5

Eventgroup-ID	Description
0x0000	Reserved
0xFFFF	All Eventgroups

Table 4.5: Reserved Eventgroup-IDs

[PRS_SOMEIPSD_00519] [Method-IDs and Event-IDs of Service 0xFFFF: Table 4.6 (RS SOMEIPSD 00025)

Method-ID/Event- ID	Description
0x0000	SOME/IP Magic Cookie Messages
0x8000	SOME/IP Magic Cookie Messages
0x8100	SOME/IP-SD messages (events)

Table 4.6: Method-IDs and Event-IDs of Service 0xFFFF

[PRS_SOMEIPSD_00520] [Besides "otherserv" other names are supported by the configuration option. The following list gives an overview of the reserved names: Table 4.7 (*RS_SOMEIPSD_00025*)

Name	Description
hostname	Used to name a host or ECU.
instancename	Used to name an instance of a service.
servicename	Used to name a service.
otherserv	Used for non-SOME/IP Services.

Table 4.7: Reserved Names



Configuration Parameters 5

The Following chapter summarizes all the configuration parameters that are used.

Name	Description
INITIAL_DELAY_MIN	Minimum duration to delay randomly the transmission of
	a message.
INITIAL_DELAY_MAX	Maximum duration to delay randomly the transmission of
	a message.
REPETITIONS_BASE_DELAY	Duration of delay for repetitions.
REPETITIONS_MAX	Configuration for the maximum number of repetitions.
REQUEST_RESPONSE_DELAY	The Service Discovery shall delay answers using this
	configuration item.
CYCLIC_OFFER_DELAY	Interval between cyclic offers in the main phase.
SD_PORT	is a UDP Port for SD Messages (30490 as default).
SD_MULTICAST_IP	address which shall be used by the SD multicast mes-
	sages.

Table 5.1:	Configuration	Parameters
------------	---------------	-------------------



Protocol Usage 6

6.1 Security Considerations for SOME/IP-SD Options

[PRS_SOMEIPSD_00656] [Received SOME/IP-SD messages shall be checked that the IP Addresses received in Endpoint options and SD Endpoint options are topological correct (reference IP Addresses in the IP subnet for which SOME/IP-SD is used) and shall ignore IP Addresses that are not topological correct as well as the entries referencing those options. |(RS SOMEIPSD 00025)

Note:

This means that only Clients and Servers in the same subset are accesible.

6.2 Mandatory Feature Set and Basic Behavior

In this section the mandatory feature set of the Service Discovery and the relevant configuration constraints are discussed. This allow for bare minimum implementations without optional or informational features that might not be required for current use cases.

The following information is defined as compliance check list(s). If a feature is not implemented, the implementation is considered not to comply to SOME/IP-SDs basic feature set.

[PRS SOMEIPSD 00496] [The following entry types shall be implemented:

- Find Service
- Offer Service
- Stop Offer Service
- Subscribe Eventgroup
- Stop Subscribe Eventgroup
- Subscribe Eventgroup Ack
- Subscribe Eventgroup Nack

(RS SOMEIPSD 00008, RS SOMEIPSD 00013. RS SOMEIPSD 00014. RS SOMEIPSD 00015, RS SOMEIPSD 00017, RS SOMEIPSD 00007)

[PRS_SOMEIPSD_00497] [The following option types shall be implemented, when IPv4 is required:

- IPv4 Endpoint Option
- IPv4 Multicast Option
- Configuration Option



IPv4 SD Endpoint Option (receiving at least)

(RS SOMEIPSD 00025, RS SOMEIPSD 00007)

[PRS SOMEIPSD 00498] [The following option types shall be implemented, if IPv6 is required:

- IPv6 Endpoint Option
- IPv6 Multicast Option
- Configuration Option
- IPv6 SD Endpoint Option (receiving at least)

(RS SOMEIPSD 00025, RS SOMEIPSD 00007)

[PRS_SOMEIPSD_00500] [The following behaviors/reactions shall be implemented on the Server side:

- The Server shall offer services including the Initial Wait Phase, the Repetition Phase, and the Main Phase depending on the configuration.
- The Server shall offer services using Multicast (Repetition Phase and Main Phase) on the multicast address defined by SD MULTICAST IP.
- The Server does not need to answer a Find Service in the Repetition Phase.
- The Server shall answer a Find Service in the Main Phase with an Offer Service using Unicast (no optimization based on unicast flag).
- The Server shall send a Stop Offer Service when shutting down.
- The Server shall receive a Subscribe Eventgroup as well as a Stop Subscribe Eventgroup and react according to this specification.
- The Server shall send a Subscribe Eventgroup Ack and Subscribe Eventgroup Nack using unicast.
- The Server shall support controlling the sending (i.e. fan out) of SOME/IP event messages based on the subscriptions of SOME/IP-SD. This might include sending events based on Multicast.
- The Server shall support the triggering of initial SOME/IP event messages.

](RS_SOMEIPSD_00013,
RS_SOMEIPSD_00015,
RS_SOMEIPSD_00007)

RS SOMEIPSD 00008, RS SOMEIPSD 00014, RS SOMEIPSD 00017. RS SOMEIPSD 00025.

[PRS_SOMEIPSD_00501] [The following behaviors/reactions shall be implemented on the Client side:

- The Client shall find services using a Find Service entry and Multicast (on the multicast address defined by SD MULTICAST IP) only in the repetition phase.
- The Client shall stop finding a service if the regular Offer Service arrives.



- The Client shall react to the Servers Offer Service with a unicast SD message that includes all Subscribe Eventgroups of the services offered in the message of the Server that the client currently wants to subscribe to.
- The Client shall interpret and react to the Subscribe Eventgroup Ack and Subscribe Eventgroup Nack as specified in this document.

(RS SOMEIPSD 00008, RS SOMEIPSD 00015, RS SOMEIPSD 00025, RS SOMEIPSD 00007)

[PRS_SOMEIPSD_00502] [The following behavior and configuration constraints shall be supported by the Client:

- The Client shall be able handle Eventgroups if only the TTL of the SD Timings is specified. This means that of all the timings for the Initial Wait Phase, the Repetition Phase, and the Main Phase only TTL is configured. This means the client shall only react on the Offer Service by the Server.
- The Client shall answer to an Offer Service with a Subscribe Eventgroup even without configuration of the Request-Response-Delay, meaning it should not wait but answer instantaneously.

(RS SOMEIPSD 00025, RS SOMEIPSD 00020, RS SOMEIPSD 00024, RS SOMEIPSD 00007)

[PRS SOMEIPSD 00503] [The Client and Server shall implement the Reboot Detection as specified in this document and react accordingly. This includes but is not limited to:

- Setting Session ID and Reboot Flag according to this specification.
- Keeping a Session ID counter only used for sending Multicast SD messages.
- Keeping Session ID counters for every Unicast relation for sending Unicast SD messages.
- Understanding Session ID and Reboot Flag according to this specification.
- Keeping a Multicast Session ID counter per ECU that exchanges Multicast SD messages with this ECU.
- Keeping a Unicast Session ID counter per ECU that exchanges Unicast SD messages with this ECU.
- Detecting reboot based on this specification and reaction accordingly.
- Correctly interpreting the IPv4 and IPv6 SD Endpoint Options in regard to Reboot Detection.

(RS SOMEIPSD 00018, RS SOMEIPSD 00007)

[PRS_SOMEIPSD_00504] [The Client and Server shall implement the "Endpoint Handling for Service and Events". This includes but is not limited to:



- Adding 1 Endpoint Option UDP to an Offer Services if UDP is needed.
- Adding 1 Endpoint Option TCP to an Offer Service if TCP is needed.
- Adding 1 Endpoint Option UDP to Subscribe Eventgroup if events over UDP are required.
- Adding 1 Endpoint Option TCP to Subscribe Eventgroup if events over TCP are required.
- Adding 1 Multicast Option UDP to Subscribe Eventgroup Ack if multicast events are required.
- Understanding and acting according to the Endpoint and Multicast Options transported as described above.
- Overwriting preconfigured values (e.g. IP Addresses and Ports) with the information of these Endpoint and Multicast Options.
- Interpreting incoming IPv4 and IPv6 Endpoint Options as SD endpoints instead of the Address and Port number in the outer layers.

(RS SOMEIPSD 00025. RS SOMEIPSD 00013. RS SOMEIPSD 00015. RS SOMEIPSD 00007)

[PRS_SOMEIPSD_00821] [The Client and Server shall implement the explicit requesting of Initial Events. |(RS SOMEIPSD 00025, RS SOMEIPSD 00013, RS SOMEIPSD 00015, RS SOMEIPSD 00007)

6.3 Migration and Compatibility

6.3.1 Supporting multiple versions of the same service.

In order to support migrations scenarios ECUs shall support serving as well as using different incompatible versions of the same service.

[PRS SOMEIPSD 00512] [In order to support a Service with more than one version the following is required:

- The server shall offer the service instance of this service once per major version.
- The client shall find the service instances once per supported major version or shall use the Major Version as 0xFF (all versions).
- The client shall subscribe to events of the service version it needs.
- All SOME/IP-SD entries shall use the same Service-IDs and Instance-IDs but different Major Versions.



• The server has to demultiplex messages based on the socket they arrive, Message-ID, Major Versions and relay it based on these conditions internally to the correct receiver.

RS_SOMEIPSD_00008,](RS_SOMEIPSD_00025, RS_SOMEIPSD_00013, RS SOMEIPSD 00015, RS SOMEIPSD 00005)



AUTOSAR SOME/IP Service Discovery Protocol Specification AUTOSAR FO Release 1.4.0

References 7

Bibliography

- [1] Glossary AUTOSAR_TR_Glossary
- [2] SOME/IP Protocol Specification AUTOSAR_PRS_SOMEIPProtocol