

| <b>Document Title</b>      | SOME/IP Protocol Specification |
|----------------------------|--------------------------------|
| Document Owner             | AUTOSAR                        |
| Document Responsibility    | AUTOSAR                        |
| Document Identification No | 696                            |

| Document Status          | Final      |
|--------------------------|------------|
| Part of AUTOSAR Standard | Foundation |
| Part of Standard Release | 1.4.0      |

| Document Change History |         |                                  |  |
|-------------------------|---------|----------------------------------|--|
| Date                    | Release | Changed by                       | Description  |
| 2018-03-29              | 1.4.0   | AUTOSAR<br>Release<br>Management | Improved traceability  |
| 2017-12-08              | 1.3.0   | AUTOSAR<br>Release<br>Management | No content changes   |
| 2017-10-27              | 1.2.0   | AUTOSAR<br>Release<br>Management | Editorial changes  |
| 2017-03-31              | 1.1.0   | AUTOSAR<br>Release<br>Management | Serialization of Structured Datatypes<br>and Arguments with Identifier and<br>optional members |
| 2016-11-30              | 1.0.0   | AUTOSAR<br>Release<br>Management | Initial Release  |



### **Disclaimer**

This work (specification and/or software implementation) and the material contained in it, as released by AUTOSAR, is for the purpose of information only. AUTOSAR and the companies that have contributed to it shall not be liable for any use of the work.

The material contained in this work is protected by copyright and other types of intellectual property rights. The commercial exploitation of the material contained in this work requires a license to such intellectual property rights.

This work may be utilized or reproduced without any modification, in any form or by any means, for informational purposes only. For any other purpose, no part of the work may be utilized or reproduced, in any form or by any means, without permission in writing from the publisher.

The work has been developed for automotive applications only. It has neither been developed, nor tested for non-automotive applications.

The word AUTOSAR and the AUTOSAR logo are registered trademarks.



## **Table of Contents**

| 1 | Introduction and overview   |  | 5                     |
|---|---|--|-----------------------|
|   | <ul> <li>1.2 Applicability of the plants.</li> <li>1.2.1 Constrain</li> <li>1.2.2 Limitation</li> <li>1.3 Dependencies</li> </ul> | nd objectives  | 5<br>5<br>6<br>6<br>7 |
| 2 | Protocol Requirements   |  | 8                     |
|   | 2.1 Requirements Trace  | eability   | 8                     |
| 3 | Acronyms and Abbreviation   | ons  | 15                    |
| 4 | Protocol specification  |  | 16                    |
|   | 4.1 Specification of SO   | ME/IP on wire-format (Serialization)                                 | 16                    |
|   | •   |  | 16                    |
|   | 4.1.1.1 M   | lessage ID [32 Bit]  | 17                    |
|   |   | ength [32 Bit]   | 17                    |
|   |   | equest ID [32 Bit]   | 18                    |
|   |   | rotocol Version [8 Bit]  | 19                    |
|   | 4.1.1.5 lr  |  | 20                    |
|   |   |  | 20                    |
|   |   |  | 21                    |
|   |   |  | 21                    |
|   |   |  | 22                    |
|   |   |  | 22                    |
|   | 4.1.4 Serializat  | on of Data Structures  | 22                    |
|   |   | 71   | 24                    |
|   |   | <b>7</b> 1   | 24                    |
|   |   | tructured Datatypes and Arguments with Identifier                    |                       |
|   |   | · · · · · · · · · · · · · · · · · · ·                                | 25                    |
|   |   | trings   | 32                    |
|   |   | <b>,</b> ( <b>.</b> , <b>.</b> , . , . , . , . , . , . , . , . , . , | 34                    |
|   |   | ynamic Length Arrays   | 35                    |
|   |   |  | 37                    |
|   |   |  | 37                    |
|   |   | nion / Variant   | 37                    |
|   | •   |  | 39                    |
|   |   | Protocol Bindings  | 39                    |
|   |   | DP Binding   | 40                    |
|   |   | CP Binding   | 40                    |
|   |   | lultiple Service-Instances   | 42                    |
|   |   | ransporting large SOME/IP messages of UDP SOME/IP-TP)                | 43                    |





|   | 4      | .2.2<br>.2.3<br>.2.4 | Fire&Forget Communication .           | eation                     | 49<br>50<br>51 |
|---|--------|----------------------|---------------------------------------|----------------------------|----------------|
|   |        | 4.2.4.               |                                       |                            | 52             |
|   |        |                      | •                                     | otifications               |                |
|   | 4      | .2.5                 |                                       |                            | 52             |
|   | 4      | .2.6                 | Error Handling                        |                            | 53             |
|   |        | 4.2.6.               |                                       |                            | 54             |
|   |        | 4.2.6.               | 2 Error Message                       |                            | 54             |
|   |        | 4.2.6.               | · · · · · · · · · · · · · · · · · · · | view                       | 55             |
|   |        | 4.2.6.               |                                       | and Handling of Communica- |                |
|   |        | 4.2.0.               |                                       |                            | 57             |
|   | 4.3    | Compatib             | lity Rules for Interface Version      |                            | 57             |
| 5 | Config | uration Pa           | rameters                              |                            | 61             |
|   |        |                      |                                       |                            |                |
| 6 | Protoc | ol usage             | nd guidelines                         |                            | 62             |
|   | 6.1    | Choosing             | the transport protocol                |                            | 62             |
|   |        | _                    | · · · · · · · · · · · · · · · · · · · |                            | 62             |
|   |        |                      |                                       |                            | 63             |
| _ |        |                      |                                       |                            |                |
| 7 | Refere | ences                |                                       |                            | 64             |



## 1 Introduction and overview

This protocol specification specifies the format, message sequences and semantics of the AUTOSAR Protocol "Scalable service-Oriented MiddlewarE over IP (SOME/IP)".

SOME/IP is an automotive/embedded communication protocol which supports remote procedure calls, event notifications and the underlying serialization/wire format. The only valid abbreviation is SOME/IP. Other abbreviations (e.g. Some/IP) are wrong and shall not be used.

## 1.1 Protocol purpose and objectives

The basic motivation to specify "Yet another RPC-Mechanism" instead of using an existing infrastructure/technology is the goal to have a technology that:

- Fulfills the hard requirements regarding resource consumption in an embedded world
- Is compatible through as many use-cases and communication partners as possible
- compatible with AUTOSAR at least on the wire-format level; i.e. can communicate with PDUs AUTOSAR can receive and send without modification to the AUTOSAR standard. The mappings within AUTOSAR shall be chosen according to the SOME/IP specification.
- Provides the features required by automotive use-cases
- Is scalable from tiny to large platforms

## 1.2 Applicability of the protocol

SOME/IP shall be implemented on different operating system (i.e. AUTOSAR, GENIVI, and OSEK) and even embedded devices without operating system. SOME/IP shall be used for inter-ECU Client/Server Serialization. An implementation of SOME/IP allows AUTOSAR to parse the RPC PDUs and transport the signals to the application.

### 1.2.1 Constraints and assumptions

This document specifies the SOME/IP protocol on network level. It was created during elaboration of the AUTOSAR Foundation Standard 1.0.0 which took place in parallel to the development of the AUTOSAR Classic Standard 4.3.0. It already reflects all changes implied to SOME/IP by the work which was done for AUTOSAR Classic



Standard 4.3.0.

Therefore the SOME/IP protocol specified here is not fully backward-compatible to the SOME/IP protocol used in AUTOSAR Classic Standard 4.2.2. The most important differences are:

- Unicode strings are always preceded by a BOM (see Chapter 4.1.4.4)
   The older version was not consistent with respect to the usage of BOMs. The current version of SOME/IP mandates that every unicode string starts with a BOM. Everything else is no string but an array of uint8, uint16 or uint32 elements.
- Message Types have been changed (see [PRS\_SOMEIP\_00055] and Table 4.4):
   The types for acknowledgements (REQUEST\_ACK, REQUEST\_NO\_RETURN\_ACK, NOTIFICATION\_ACK, RESPONSE\_ACK and ERROR\_ACK) were completely removed because they were defined but never used in the protocol.
- Segmentation functionality (SOME/IP-TP) was introduced (see Chapter 4.2.1.4):
   Large data (>1400 Bytes) can now be transferred via UDP. SOME/IP-TP can segment larger data into small chunks which can be transferred via UDP and reassembled at receiver side.

This document specifies the SOME/IP protocol on network level. It was updated during elaboration of the AUTOSAR Foundation Standard 1.1.0 which took place after the development of the AUTOSAR Classic Standard 4.3.0. Therefore the SOME/IP protocol specified here is not fully backward-compatible to the SOME/IP protocol used in AUTOSAR Classic Standard 4.3.0:

The "Support for serialization of extensible data structs" has been introduced - which SOME/IP serializers based on AUTOSAR Foundation Standard 1.0.0 (AUTOSAR Classic Standard 4.3.0) cannot process. To indicate this interoperability issue [PRS\_SOMEIP\_00220] requires to increase the major interface version of the respective serialized data.

#### 1.2.2 Limitations

This document gives a holistic overview over SOME/IP but doesn't state any requirements towards any implementation of BSW modules.

Please be aware that not all parts of SOME/IP may be implemented in AUTOSAR.

## 1.3 Dependencies

There are no dependencides to AUTOSAR SWS modules.



## 1.4 Document Structure

The SOME/IP PRS will describe the following two aspects of SOME/IP.

## Specification of SOME/IP on wire-format (Serialization)

- Structure of Header Format
- How the different data types are serialized as per SOME/IP

## **Specification of Protocol for Event and RPC-based communication**

- Transport Protocol
- Rules that govern the RPC for SOME/IP



# 2 Protocol Requirements

## 2.1 Requirements Traceability

| Feature           | Description  | Satisfied by                             |
|-------------------|--|--|
| [RS_SOMEIP_00002] | SOME/IP protocol shall provide                       | [PRS_SOMEIP_00043]                       |
|                   | service-based communication                          | [PRS_SOMEIP_00703]                       |
|                   |  | [PRS_SOMEIP_00909]                       |
| [RS_SOMEIP_00003] | SOME/IP protocol shall provide                       | [PRS_SOMEIP_00053]                       |
|                   | support of multiple versions of a                    | [PRS_SOMEIP_00937]                       |
|                   | service interface                                    | [PRS_SOMEIP_00938]                       |
| [RS_SOMEIP_00004] | SOME/IP protocol shall support                       | [PRS_SOMEIP_00925]                       |
|                   | event communication                                  | [PRS_SOMEIP_00926]                       |
| [RS_SOMEIP_00005] | SOME/IP protocol shall support                       | [PRS_SOMEIP_00183]                       |
|                   | different strategies for event                       |  |
|                   | communication  |  |
| [RS_SOMEIP_00006] | SOME/IP protocol shall support                       | [PRS_SOMEIP_00171]                       |
|                   | uni-directional RPC communication                    | [PRS_SOMEIP_00924]                       |
| [RS_SOMEIP_00007] | SOME/IP protocol shall support                       | [PRS_SOMEIP_00920]                       |
|                   | bi-directional RPC communication                     | [PRS_SOMEIP_00921]                       |
|                   |  | [PRS_SOMEIP_00922]                       |
|                   |  | [PRS_SOMEIP_00923]                       |
|                   |  | [PRS_SOMEIP_00927]                       |
| IDC COMEID COCCO  | COME/ID revets and already account                   | [PRS_SOMEIP_00928]                       |
| [RS_SOMEIP_00008] | SOME/IP protocol shall support error handling of RPC | [PRS_SOMEIP_00055]                       |
|                   | communication  | [PRS_SOMEIP_00058]<br>[PRS_SOMEIP_00187] |
|                   | Communication  | [PRS_SOMEIP_00188]                       |
|                   |  | [PRS_SOMEIP_00189]                       |
|                   |  | [PRS SOMEIP 00190]                       |
|                   |  | [PRS_SOMEIP_00191]                       |
|                   |  | [PRS_SOMEIP_00195]                       |
|                   |  | [PRS_SOMEIP_00537]                       |
|                   |  | [PRS_SOMEIP_00539]                       |
|                   |  | [PRS_SOMEIP_00576]                       |
|                   |  | [PRS_SOMEIP_00614]                       |
|                   |  | [PRS_SOMEIP_00701]                       |
|                   |  | [PRS_SOMEIP_00901]                       |
|                   |  | [PRS_SOMEIP_00902]                       |
|                   |  | [PRS_SOMEIP_00903]                       |
|                   |  | [PRS_SOMEIP_00904]                       |
|                   |  | [PRS_SOMEIP_00905]                       |
|                   | 00145/45   | [PRS_SOMEIP_00910]                       |
| [RS_SOMEIP_00009] | SOME/IP protocol shall support                       | [PRS_SOMEIP_00179]                       |
|                   | field communication                                  | [PRS_SOMEIP_00180]                       |
|                   |  | [PRS_SOMEIP_00181]                       |
|                   |  | [PRS_SOMEIP_00182]<br>[PRS_SOMEIP_00183] |
|                   |  | [PRS_SOMEIP_00183]<br>[PRS_SOMEIP_00909] |
|                   |  | [FN3_30 VIEIF_00909]                     |



| different transport protocols underneath    PRS_SOMEIP_00140]   PRS_SOMEIP_00140]   PRS_SOMEIP_00141   PRS_SOMEIP_00154   PRS_SOMEIP_00154   PRS_SOMEIP_00154   PRS_SOMEIP_00156   PRS_SOMEIP_00156   PRS_SOMEIP_00706   PRS_SOMEIP_00707   PRS_SOMEIP_00707   PRS_SOMEIP_00707   PRS_SOMEIP_00708   PRS_SOMEIP_00709   PRS_SOMEIP_00711   PRS_SOMEIP_00711   PRS_SOMEIP_00720   PRS_SOMEIP_00721   PRS_SOMEIP_00721   PRS_SOMEIP_00721   PRS_SOMEIP_00725   PRS_SOMEIP_00725   PRS_SOMEIP_00725   PRS_SOMEIP_00726   PRS_SOMEIP_00726   PRS_SOMEIP_00727   PRS_SOMEIP_00728   PRS_SOMEIP_00728   PRS_SOMEIP_00729   PRS_SOMEIP_00729   PRS_SOMEIP_00729   PRS_SOMEIP_00729   PRS_SOMEIP_00729   PRS_SOMEIP_00729   PRS_SOMEIP_00729   PRS_SOMEIP_00729   PRS_SOMEIP_00730   PRS_SOMEIP_00730   PRS_SOMEIP_00730   PRS_SOMEIP_00736   PRS_SOMEIP_00736   PRS_SOMEIP_00746   PRS_SOMEIP_00747   PRS_SOMEIP_00747   PRS_SOMEIP_00747   PRS_SOMEIP_00747   PRS_SOMEIP_00747   PRS_SOMEIP_00747   PRS_SOMEIP_00747   PRS_SOMEIP_00747   PRS_SOMEIP_00749   PRS_SOMEIP_00750   PRS_SOMEIP_00751   PRS_SOMEIP_00751   PRS_SOMEIP_00753   PRS_SOMEIP_00754   PRS_SOMEIP_00755   PRS_S | [RS_SOMEIP_00010] | SOME/IP protocol shall support | [PRS_SOMEIP_00137] |
|--|-------------------|--------------------------------|--------------------|
| underneath    PRS_SOMEIP_00141    PRS_SOMEIP_00142    PRS_SOMEIP_00142    PRS_SOMEIP_00142    PRS_SOMEIP_00160    PRS_SOMEIP_00755    PRS_SOMEIP_00707    PRS_SOMEIP_00707    PRS_SOMEIP_00707    PRS_SOMEIP_00708    PRS_SOMEIP_00709    PRS_SOMEIP_00710    PRS_SOMEIP_00710    PRS_SOMEIP_00720    PRS_SOMEIP_00721    PRS_SOMEIP_00721    PRS_SOMEIP_00722    PRS_SOMEIP_00723    PRS_SOMEIP_00724    PRS_SOMEIP_00725    PRS_SOMEIP_00729    PRS_SOMEIP_00729    PRS_SOMEIP_00729    PRS_SOMEIP_00729    PRS_SOMEIP_00731    PRS_SOMEIP_00733    PRS_SOMEIP_00733    PRS_SOMEIP_00731    PRS_SOMEIP_00731    PRS_SOMEIP_00733    PRS_SOMEIP_00733    PRS_SOMEIP_00733    PRS_SOMEIP_00733    PRS_SOMEIP_00733    PRS_SOMEIP_00733    PRS_SOMEIP_00733    PRS_SOMEIP_00734    PRS_SOMEIP_00741    PRS_SOMEIP_00741    PRS_SOMEIP_00744    PRS_SOMEIP_00744    PRS_SOMEIP_00745    PRS_SOMEIP_00747    PRS_SOMEIP_00749    PRS_SOMEIP_00750    PRS_SOMEIP_00750    PRS_SOMEIP_00750    PRS_SOMEIP_00752   | [110_00           |                                |                    |
| PRS_SOMEIP_00141    PRS_SOMEIP_00141    PRS_SOMEIP_00154    PRS_SOMEIP_00154    PRS_SOMEIP_00150    PRS_SOMEIP_00750    PRS_SOMEIP_00707    PRS_SOMEIP_00707    PRS_SOMEIP_00707    PRS_SOMEIP_00707    PRS_SOMEIP_00707    PRS_SOMEIP_00707    PRS_SOMEIP_00720    PRS_SOMEIP_00721    PRS_SOMEIP_00721    PRS_SOMEIP_00721    PRS_SOMEIP_00722    PRS_SOMEIP_00724    PRS_SOMEIP_00725    PRS_SOMEIP_00726    PRS_SOMEIP_00726    PRS_SOMEIP_00727    PRS_SOMEIP_00727    PRS_SOMEIP_00728    PRS_SOMEIP_00728    PRS_SOMEIP_00730    PRS_SOMEIP_00731    PRS_SOMEIP_00731    PRS_SOMEIP_00731    PRS_SOMEIP_00731    PRS_SOMEIP_00731    PRS_SOMEIP_00731    PRS_SOMEIP_00731    PRS_SOMEIP_00735    PRS_SOMEIP_00736    PRS_SOMEIP_00741    PRS_SOMEIP_00741    PRS_SOMEIP_00744    PRS_SOMEIP_00744    PRS_SOMEIP_00747    PRS_SOMEIP_00747    PRS_SOMEIP_00747    PRS_SOMEIP_00747    PRS_SOMEIP_00747    PRS_SOMEIP_00747    PRS_SOMEIP_00747    PRS_SOMEIP_00750    PRS_SOMEIP_00750    PRS_SOMEIP_00750    PRS_SOMEIP_00751    PRS_SOMEIP_00752    PRS_SOMEIP_007521    PRS_SOMEIP_007521    PRS_SOMEIP_007531    PRS_SOMEIP_007501    PRS_SOMEIP_007501    PRS_SOMEIP_00751    PRS_SOMEIP_007521    PRS_SOMEIP_007522    PRS_SOMEIP_007522    PRS_SOMEIP_007522    PRS_SOMEIP_007522    PRS_SOMEIP_007522    PRS_SOMEIP_007522    PRS_SOMEIP_007521  |                   |                                |                    |
| PRS_SOMEIP_00142    PRS_SOMEIP_00160    PRS_SOMEIP_00160    PRS_SOMEIP_00706    PRS_SOMEIP_00707    PRS_SOMEIP_00707    PRS_SOMEIP_00707    PRS_SOMEIP_00709    PRS_SOMEIP_00709    PRS_SOMEIP_00709    PRS_SOMEIP_00711    PRS_SOMEIP_00721    PRS_SOMEIP_00721    PRS_SOMEIP_00722    PRS_SOMEIP_00723    PRS_SOMEIP_00723    PRS_SOMEIP_00723    PRS_SOMEIP_00724    PRS_SOMEIP_00726    PRS_SOMEIP_00726    PRS_SOMEIP_00727    PRS_SOMEIP_00729    PRS_SOMEIP_00729    PRS_SOMEIP_00730]   PRS_SOMEIP_00730]   PRS_SOMEIP_00731    PRS_SOMEIP_00731    PRS_SOMEIP_00731    PRS_SOMEIP_00734    PRS_SOMEIP_00734    PRS_SOMEIP_00736    PRS_SOMEIP_00736    PRS_SOMEIP_00741    PRS_SOMEIP_00741    PRS_SOMEIP_00744    PRS_SOMEIP_00744    PRS_SOMEIP_00744    PRS_SOMEIP_00747    PRS_SOMEIP_00747    PRS_SOMEIP_00747    PRS_SOMEIP_00747    PRS_SOMEIP_00747    PRS_SOMEIP_00749    PRS_SOMEIP_007501    PRS_SOMEIP_007501    PRS_SOMEIP_007501    PRS_SOMEIP_00752    PRS_SOMEIP_007522   |                   |                                |                    |
| PRS_SOMEIP_00154    PRS_SOMEIP_00160    PRS_SOMEIP_007061    PRS_SOMEIP_007061    PRS_SOMEIP_007061    PRS_SOMEIP_007081    PRS_SOMEIP_007081    PRS_SOMEIP_007091    PRS_SOMEIP_007111    PRS_SOMEIP_007111    PRS_SOMEIP_007201    PRS_SOMEIP_007201    PRS_SOMEIP_007201    PRS_SOMEIP_007221    PRS_SOMEIP_007221    PRS_SOMEIP_007231    PRS_SOMEIP_007251    PRS_SOMEIP_007261    PRS_SOMEIP_007261    PRS_SOMEIP_007281    PRS_SOMEIP_007301    PRS_SOMEIP_007401    PRS_SOMEIP_007501    PRS_SOMEI   |                   |                                |                    |
| PRS_SOMEIP_00160    PRS_SOMEIP_00706    PRS_SOMEIP_00707    PRS_SOMEIP_00707    PRS_SOMEIP_00707    PRS_SOMEIP_00707    PRS_SOMEIP_00707    PRS_SOMEIP_00710    PRS_SOMEIP_00710    PRS_SOMEIP_00711    PRS_SOMEIP_00722    PRS_SOMEIP_00722    PRS_SOMEIP_00722    PRS_SOMEIP_00723    PRS_SOMEIP_00726    PRS_SOMEIP_00726    PRS_SOMEIP_00726    PRS_SOMEIP_00726    PRS_SOMEIP_00726    PRS_SOMEIP_00727    PRS_SOMEIP_00728    PRS_SOMEIP_00730    PRS_SOMEIP_00730    PRS_SOMEIP_00730    PRS_SOMEIP_00731    PRS_SOMEIP_00732    PRS_SOMEIP_00736    PRS_SOMEIP_00736    PRS_SOMEIP_00740    PRS_SOMEIP_00740    PRS_SOMEIP_00741    PRS_SOMEIP_00741    PRS_SOMEIP_00744    PRS_SOMEIP_00746    PRS_SOMEIP_00746    PRS_SOMEIP_00747    PRS_SOMEIP_00746    PRS_SOMEIP_00747    PRS_SOMEIP_00746    PRS_SOMEIP_00746    PRS_SOMEIP_00747    PRS_SOMEIP_00746    PRS_SOMEIP_00747    PRS_SOMEIP_00746    PRS_SOMEIP_00746    PRS_SOMEIP_00750    PRS_SOMEIP_00750    PRS_SOMEIP_00752    PRS_SOMEIP_00752    PRS_SOMEIP_007521    PRS_SOMEIP_007   |                   |                                |                    |
| PRS_SOMEIP_00706    PRS_SOMEIP_00707    PRS_SOMEIP_00707    PRS_SOMEIP_00707    PRS_SOMEIP_00710    PRS_SOMEIP_00710    PRS_SOMEIP_00710    PRS_SOMEIP_00710    PRS_SOMEIP_00721    PRS_SOMEIP_00721    PRS_SOMEIP_00722    PRS_SOMEIP_00722    PRS_SOMEIP_00722    PRS_SOMEIP_00724    PRS_SOMEIP_00725    PRS_SOMEIP_00726    PRS_SOMEIP_00727    PRS_SOMEIP_00727    PRS_SOMEIP_00728    PRS_SOMEIP_00730    PRS_SOMEIP_00730    PRS_SOMEIP_00730    PRS_SOMEIP_00730    PRS_SOMEIP_00730    PRS_SOMEIP_00730    PRS_SOMEIP_00730    PRS_SOMEIP_00730    PRS_SOMEIP_00730    PRS_SOMEIP_00731    PRS_SOMEIP_00736    PRS_SOMEIP_00736    PRS_SOMEIP_00741    PRS_SOMEIP_00741    PRS_SOMEIP_00744    PRS_SOMEIP_00744    PRS_SOMEIP_00745    PRS_SOMEIP_00749    PRS_SOMEIP_00750    PRS_   |                   |                                |                    |
| PRS_SOMEIP_00705    PRS_SOMEIP_00707    PRS_SOMEIP_00709    PRS_SOMEIP_00709    PRS_SOMEIP_007101    PRS_SOMEIP_007111    PRS_SOMEIP_007111    PRS_SOMEIP_007201    PRS_SOMEIP_007201    PRS_SOMEIP_007201    PRS_SOMEIP_007231    PRS_SOMEIP_007231    PRS_SOMEIP_007231    PRS_SOMEIP_007231    PRS_SOMEIP_007251    PRS_SOMEIP_007261    PRS_SOMEIP_007261    PRS_SOMEIP_007261    PRS_SOMEIP_007291    PRS_SOMEIP_007291    PRS_SOMEIP_007301    PRS_SOMEIP_007401    PRS_SOMEIP_007501    PRS_SOMEIP_   |                   |                                |                    |
| PRS_SOMEIP_007078  |                   |                                |                    |
| PRS_SOMEIP_00708  PRS_SOMEIP_00709  PRS_SOMEIP_00709  PRS_SOMEIP_00710  PRS_SOMEIP_00710  PRS_SOMEIP_007111  PRS_SOMEIP_007111  PRS_SOMEIP_00721  PRS_SOMEIP_00722  PRS_SOMEIP_00722  PRS_SOMEIP_00722  PRS_SOMEIP_00722  PRS_SOMEIP_00725  PRS_SOMEIP_00725  PRS_SOMEIP_00725  PRS_SOMEIP_00725  PRS_SOMEIP_00729  PRS_SOMEIP_00729  PRS_SOMEIP_00729  PRS_SOMEIP_00729  PRS_SOMEIP_00730  PRS_SOMEIP_00740  PRS_SOMEIP_00750  PRS_SOME   |                   |                                |                    |
| PRS_SOMEIP_00709    PRS_SOMEIP_00701    PRS_SOMEIP_00711    PRS_SOMEIP_00720    PRS_SOMEIP_00720    PRS_SOMEIP_00720    PRS_SOMEIP_007220    PRS_SOMEIP_007221    PRS_SOMEIP_00723    PRS_SOMEIP_00723    PRS_SOMEIP_00725    PRS_SOMEIP_00726    PRS_SOMEIP_00727    PRS_SOMEIP_00727    PRS_SOMEIP_00729    PRS_SOMEIP_00730    PRS_SOMEIP_00730    PRS_SOMEIP_00730    PRS_SOMEIP_00731    PRS_SOMEIP_00733    PRS_SOMEIP_00733    PRS_SOMEIP_00734    PRS_SOMEIP_00735    PRS_SOMEIP_00736    PRS_SOMEIP_00746    PRS_SOMEIP_00741    PRS_SOMEIP_00741    PRS_SOMEIP_00742    PRS_SOMEIP_00744    PRS_SOMEIP_00745    PRS_SOMEIP_00746    PRS_SOMEIP_00746    PRS_SOMEIP_00747    PRS_SOMEIP_00749    PRS_SOMEIP_00750    PRS_SOMEIP_00750    PRS_SOMEIP_00750    PRS_SOMEIP_007504  |                   |                                |                    |
| PRS_SOMEIP_00710    PRS_SOMEIP_00710    PRS_SOMEIP_00720    PRS_SOMEIP_00720    PRS_SOMEIP_00721]   PRS_SOMEIP_00721    PRS_SOMEIP_00722]   PRS_SOMEIP_00722    PRS_SOMEIP_00725    PRS_SOMEIP_00725    PRS_SOMEIP_00725    PRS_SOMEIP_00727    PRS_SOMEIP_00727    PRS_SOMEIP_00728    PRS_SOMEIP_00730    PRS_SOMEIP_00731    PRS_SOMEIP_00731    PRS_SOMEIP_00731    PRS_SOMEIP_00732    PRS_SOMEIP_00733    PRS_SOMEIP_00735    PRS_SOMEIP_00735    PRS_SOMEIP_00736    PRS_SOMEIP_00740    PRS_SOMEIP_00741    PRS_SOMEIP_00741    PRS_SOMEIP_00745    PRS_SOMEIP_00745    PRS_SOMEIP_00745    PRS_SOMEIP_00745    PRS_SOMEIP_00750    PRS_SOMEIP_00750    PRS_SOMEIP_00750    PRS_SOMEIP_00752    PRS_SOMEIP_00753    PRS_SOMEIP_00754   |                   |                                |                    |
| PRS_SOMEIP_00710    PRS_SOMEIP_00721    PRS_SOMEIP_00722    PRS_SOMEIP_00722    PRS_SOMEIP_00722    PRS_SOMEIP_00723    PRS_SOMEIP_00725    PRS_SOMEIP_00725    PRS_SOMEIP_00726    PRS_SOMEIP_00726    PRS_SOMEIP_00727    PRS_SOMEIP_00729    PRS_SOMEIP_00730]   PRS_SOMEIP_00730]   PRS_SOMEIP_00731    PRS_SOMEIP_00731    PRS_SOMEIP_00732    PRS_SOMEIP_00732    PRS_SOMEIP_00732    PRS_SOMEIP_00733    PRS_SOMEIP_00736    PRS_SOMEIP_00736    PRS_SOMEIP_00740    PRS_SOMEIP_00740    PRS_SOMEIP_00741    PRS_SOMEIP_00741    PRS_SOMEIP_00745    PRS_SOMEIP_00745    PRS_SOMEIP_00747    PRS_SOMEIP_00747    PRS_SOMEIP_00748    PRS_SOMEIP_00748    PRS_SOMEIP_00749    PRS_SOMEIP_00750    PRS_SOMEIP_00750    PRS_SOMEIP_00750    PRS_SOMEIP_00752    PRS_SOMEIP_00753    PRS_SOMEIP_00754    PRS_SOMEIP_00754    PRS_SOMEIP_00754    PRS_SOMEIP_00754    PRS_SOMEIP_00754    PRS_SOMEIP_00754   |                   |                                |                    |
| [PRS_SOMEIP_00720] [PRS_SOMEIP_00721] [PRS_SOMEIP_00722] [PRS_SOMEIP_00723] [PRS_SOMEIP_00723] [PRS_SOMEIP_00725] [PRS_SOMEIP_00725] [PRS_SOMEIP_00726] [PRS_SOMEIP_00726] [PRS_SOMEIP_00727] [PRS_SOMEIP_00729] [PRS_SOMEIP_00730] [PRS_SOMEIP_00731] [PRS_SOMEIP_00731] [PRS_SOMEIP_00732] [PRS_SOMEIP_00732] [PRS_SOMEIP_00733] [PRS_SOMEIP_00733] [PRS_SOMEIP_00736] [PRS_SOMEIP_00736] [PRS_SOMEIP_00736] [PRS_SOMEIP_00740] [PRS_SOMEIP_00740] [PRS_SOMEIP_00741] [PRS_SOMEIP_00741] [PRS_SOMEIP_00742] [PRS_SOMEIP_00744] [PRS_SOMEIP_00744] [PRS_SOMEIP_00745] [PRS_SOMEIP_00746] [PRS_SOMEIP_00746] [PRS_SOMEIP_00746] [PRS_SOMEIP_00746] [PRS_SOMEIP_00746] [PRS_SOMEIP_00746] [PRS_SOMEIP_00746] [PRS_SOMEIP_00750] [PRS_SOMEIP_00750] [PRS_SOMEIP_00752] [PRS_SOMEIP_00753] [PRS_SOMEIP_00753] [PRS_SOMEIP_00753] [PRS_SOMEIP_00754]   |                   |                                |                    |
| [PRS_SOMEIP_00721] [PRS_SOMEIP_00722] [PRS_SOMEIP_00723] [PRS_SOMEIP_00724] [PRS_SOMEIP_00725] [PRS_SOMEIP_00725] [PRS_SOMEIP_00725] [PRS_SOMEIP_00726] [PRS_SOMEIP_00727] [PRS_SOMEIP_00728] [PRS_SOMEIP_00728] [PRS_SOMEIP_00730] [PRS_SOMEIP_00730] [PRS_SOMEIP_00731] [PRS_SOMEIP_00731] [PRS_SOMEIP_00731] [PRS_SOMEIP_00733] [PRS_SOMEIP_00733] [PRS_SOMEIP_00736] [PRS_SOMEIP_00736] [PRS_SOMEIP_00736] [PRS_SOMEIP_00740] [PRS_SOMEIP_00740] [PRS_SOMEIP_00741] [PRS_SOMEIP_00741] [PRS_SOMEIP_00744] [PRS_SOMEIP_00744] [PRS_SOMEIP_00745] [PRS_SOMEIP_00746] [PRS_SOMEIP_00746] [PRS_SOMEIP_00750] [PRS_SOMEIP_00750] [PRS_SOMEIP_00752] [PRS_SOMEIP_00753] [PRS_SOMEIP_00753] [PRS_SOMEIP_00752] [PRS_SOMEIP_00754] [PRS_SOMEIP_00752] [PRS_SOMEIP_00753] [PRS_SOMEIP_00753] [PRS_SOMEIP_00754] [PRS_SOMEIP_00754] [PRS_SOMEIP_00756] [PRS_SOMEIP_00755] [PRS_SOMEIP_00756] [PRS_SOMEIP_00756] [PRS_SOMEIP_00756] [PRS_SOMEIP_00756] [PRS_SOMEIP_00756] [PRS_SOMEIP_00756] [PRS_SOMEIP_00756]   |                   |                                |                    |
| [PRS_SOMEIP_00722] [PRS_SOMEIP_00723] [PRS_SOMEIP_00724] [PRS_SOMEIP_00725] [PRS_SOMEIP_00725] [PRS_SOMEIP_00726] [PRS_SOMEIP_00727] [PRS_SOMEIP_00727] [PRS_SOMEIP_00727] [PRS_SOMEIP_00729] [PRS_SOMEIP_00730] [PRS_SOMEIP_00730] [PRS_SOMEIP_00731] [PRS_SOMEIP_00731] [PRS_SOMEIP_00733] [PRS_SOMEIP_00733] [PRS_SOMEIP_00735] [PRS_SOMEIP_00736] [PRS_SOMEIP_00736] [PRS_SOMEIP_00740] [PRS_SOMEIP_00741] [PRS_SOMEIP_00741] [PRS_SOMEIP_00744] [PRS_SOMEIP_00745] [PRS_SOMEIP_00746] [PRS_SOMEIP_00746] [PRS_SOMEIP_00746] [PRS_SOMEIP_00750] [PRS_SOMEIP_00750] [PRS_SOMEIP_00752] [PRS_SOMEIP_00752] [PRS_SOMEIP_00753] [PRS_SOMEIP_00753] [PRS_SOMEIP_00754] [PRS_SOMEIP_00754] [PRS_SOMEIP_00752] [PRS_SOMEIP_00752] [PRS_SOMEIP_00752] [PRS_SOMEIP_00753] [PRS_SOMEIP_00753] [PRS_SOMEIP_00754] [PRS_SOMEIP_00754] [PRS_SOMEIP_00754] [PRS_SOMEIP_00755] [PRS_SOMEIP_00755] [PRS_SOMEIP_00754] [PRS_SOMEIP_00754] [PRS_SOMEIP_00754] [PRS_SOMEIP_00755] [PRS_SOMEIP_00755] [PRS_SOMEIP_00754]   |                   |                                |                    |
| PRS_SOMEIP_00723    PRS_SOMEIP_00724    PRS_SOMEIP_00724    PRS_SOMEIP_00725    PRS_SOMEIP_00725    PRS_SOMEIP_00727    PRS_SOMEIP_00727    PRS_SOMEIP_00728    PRS_SOMEIP_00729    PRS_SOMEIP_00730    PRS_SOMEIP_00731    PRS_SOMEIP_00731    PRS_SOMEIP_00732    PRS_SOMEIP_00733    PRS_SOMEIP_00735    PRS_SOMEIP_00736    PRS_SOMEIP_00736    PRS_SOMEIP_00740    PRS_SOMEIP_00740    PRS_SOMEIP_00741    PRS_SOMEIP_00741    PRS_SOMEIP_00742    PRS_SOMEIP_00744    PRS_SOMEIP_00745    PRS_SOMEIP_00745    PRS_SOMEIP_00746    PRS_SOMEIP_00746    PRS_SOMEIP_00746    PRS_SOMEIP_00745    PRS_SOMEIP_00750    PRS_SOMEIP_00750    PRS_SOMEIP_00751    PRS_SOMEIP_00752    PRS_SOMEIP_00752    PRS_SOMEIP_00753    PRS_SOMEIP_00754   |                   |                                |                    |
| PRS_SOMEIP_00724]  |                   |                                |                    |
| PRS_SOMEIP_00725    PRS_SOMEIP_00726    PRS_SOMEIP_00726    PRS_SOMEIP_00727    PRS_SOMEIP_00727    PRS_SOMEIP_00729    PRS_SOMEIP_00729    PRS_SOMEIP_00730]   PRS_SOMEIP_00730]   PRS_SOMEIP_00731]   PRS_SOMEIP_00733]   PRS_SOMEIP_00733]   PRS_SOMEIP_00733]   PRS_SOMEIP_00736]   PRS_SOMEIP_00736]   PRS_SOMEIP_00740]   PRS_SOMEIP_00741]   PRS_SOMEIP_00741]   PRS_SOMEIP_00743]   PRS_SOMEIP_00743]   PRS_SOMEIP_00745]   PRS_SOMEIP_00746]   PRS_SOMEIP_00746]   PRS_SOMEIP_00746]   PRS_SOMEIP_00746]   PRS_SOMEIP_00746]   PRS_SOMEIP_00750]   PRS_SOMEIP_00751]   PRS_SOMEIP_00753]   PRS_SOMEIP_00753]   PRS_SOMEIP_00754]    RS_SOMEIP_00751]   PRS_SOMEIP_00752]   PRS_SOMEIP_00753]   PRS_SOMEIP_00753]   PRS_SOMEIP_007522]   |                   |                                |                    |
| [PRS_SOMEIP_00726] [PRS_SOMEIP_00727] [PRS_SOMEIP_00727] [PRS_SOMEIP_00729] [PRS_SOMEIP_00730] [PRS_SOMEIP_00730] [PRS_SOMEIP_00731] [PRS_SOMEIP_00731] [PRS_SOMEIP_00732] [PRS_SOMEIP_00732] [PRS_SOMEIP_00734] [PRS_SOMEIP_00735] [PRS_SOMEIP_00736] [PRS_SOMEIP_00736] [PRS_SOMEIP_00738] [PRS_SOMEIP_00738] [PRS_SOMEIP_00740] [PRS_SOMEIP_00741] [PRS_SOMEIP_00741] [PRS_SOMEIP_00742] [PRS_SOMEIP_00744] [PRS_SOMEIP_00745] [PRS_SOMEIP_00746] [PRS_SOMEIP_00746] [PRS_SOMEIP_00746] [PRS_SOMEIP_00746] [PRS_SOMEIP_00750] [PRS_SOMEIP_00750] [PRS_SOMEIP_00751] [PRS_SOMEIP_00753] [PRS_SOMEIP_00753] [PRS_SOMEIP_00754] [PRS_SOMEIP_00754] [PRS_SOMEIP_00753] [PRS_SOMEIP_00753] [PRS_SOMEIP_00752] [PRS_SOMEIP_00753]   |                   |                                |                    |
| [PRS_SOMEIP_00727] [PRS_SOMEIP_00728] [PRS_SOMEIP_00729] [PRS_SOMEIP_00730] [PRS_SOMEIP_00730] [PRS_SOMEIP_00731] [PRS_SOMEIP_00732] [PRS_SOMEIP_00732] [PRS_SOMEIP_00733] [PRS_SOMEIP_00733] [PRS_SOMEIP_00735] [PRS_SOMEIP_00736] [PRS_SOMEIP_00736] [PRS_SOMEIP_00740] [PRS_SOMEIP_00740] [PRS_SOMEIP_00741] [PRS_SOMEIP_00742] [PRS_SOMEIP_00743] [PRS_SOMEIP_00744] [PRS_SOMEIP_00744] [PRS_SOMEIP_00745] [PRS_SOMEIP_00746] [PRS_SOMEIP_00746] [PRS_SOMEIP_00746] [PRS_SOMEIP_00746] [PRS_SOMEIP_00750] [PRS_SOMEIP_00751] [PRS_SOMEIP_00752] [PRS_SOMEIP_00753] [PRS_SOMEIP_00753] [PRS_SOMEIP_00753] [PRS_SOMEIP_00754] [PRS_SOMEIP_00753] [PRS_SOMEIP_00753] [PRS_SOMEIP_00754]   |                   |                                |                    |
| [PRS_SOMEIP_00728] [PRS_SOMEIP_00729] [PRS_SOMEIP_00730] [PRS_SOMEIP_00730] [PRS_SOMEIP_00731] [PRS_SOMEIP_00731] [PRS_SOMEIP_00732] [PRS_SOMEIP_00732] [PRS_SOMEIP_00733] [PRS_SOMEIP_00734] [PRS_SOMEIP_00735] [PRS_SOMEIP_00736] [PRS_SOMEIP_00740] [PRS_SOMEIP_00741] [PRS_SOMEIP_00741] [PRS_SOMEIP_00742] [PRS_SOMEIP_00742] [PRS_SOMEIP_00743] [PRS_SOMEIP_00744] [PRS_SOMEIP_00746] [PRS_SOMEIP_00746] [PRS_SOMEIP_00746] [PRS_SOMEIP_00749] [PRS_SOMEIP_00750] [PRS_SOMEIP_00750] [PRS_SOMEIP_00752] [PRS_SOMEIP_00753] [PRS_SOMEIP_00753] [PRS_SOMEIP_00754] [PRS_SOMEIP_00754] [PRS_SOMEIP_00753] [PRS_SOMEIP_00754] [PRS_SOMEIP_00754] [PRS_SOMEIP_00754]  |                   |                                |                    |
| PRS_SOMEIP_00729    PRS_SOMEIP_00730    PRS_SOMEIP_00731    PRS_SOMEIP_00731    PRS_SOMEIP_00732    PRS_SOMEIP_00732    PRS_SOMEIP_00734    PRS_SOMEIP_00735    PRS_SOMEIP_00736    PRS_SOMEIP_00736    PRS_SOMEIP_00740    PRS_SOMEIP_00740    PRS_SOMEIP_00741    PRS_SOMEIP_00742    PRS_SOMEIP_00743    PRS_SOMEIP_00743    PRS_SOMEIP_00744    PRS_SOMEIP_00744    PRS_SOMEIP_00745    PRS_SOMEIP_00746    PRS_SOMEIP_00746    PRS_SOMEIP_00746    PRS_SOMEIP_00750    PRS_SOMEIP_00750    PRS_SOMEIP_00752    PRS_SOMEIP_00753    PRS_SOMEIP_00754    PRS_SOMEIP_00754    PRS_SOMEIP_00754    PRS_SOMEIP_00754    PRS_SOMEIP_00752    PRS_SOMEIP_00753    PRS_SOMEIP_00754    PRS_SOMEIP_00754   |                   |                                |                    |
| [PRS_SOMEIP_00730] [PRS_SOMEIP_00731] [PRS_SOMEIP_00732] [PRS_SOMEIP_00733] [PRS_SOMEIP_00733] [PRS_SOMEIP_00734] [PRS_SOMEIP_00735] [PRS_SOMEIP_00736] [PRS_SOMEIP_00736] [PRS_SOMEIP_00736] [PRS_SOMEIP_00740] [PRS_SOMEIP_00741] [PRS_SOMEIP_00741] [PRS_SOMEIP_00742] [PRS_SOMEIP_00744] [PRS_SOMEIP_00744] [PRS_SOMEIP_00745] [PRS_SOMEIP_00746] [PRS_SOMEIP_00746] [PRS_SOMEIP_00750] [PRS_SOMEIP_00750] [PRS_SOMEIP_00750] [PRS_SOMEIP_00752] [PRS_SOMEIP_00753] [PRS_SOMEIP_00754] [PRS_SOMEIP_00754] [PRS_SOMEIP_00754]   |                   |                                |                    |
| PRS_SOMEIP_00731   PRS_SOMEIP_00732   PRS_SOMEIP_00732   PRS_SOMEIP_00733   PRS_SOMEIP_00734   PRS_SOMEIP_00734   PRS_SOMEIP_00736   PRS_SOMEIP_00736   PRS_SOMEIP_00736   PRS_SOMEIP_00740   PRS_SOMEIP_00740   PRS_SOMEIP_00741   PRS_SOMEIP_00741   PRS_SOMEIP_00742   PRS_SOMEIP_00742   PRS_SOMEIP_00743   PRS_SOMEIP_00744   PRS_SOMEIP_00745   PRS_SOMEIP_00745   PRS_SOMEIP_00747   PRS_SOMEIP_00747   PRS_SOMEIP_00748   PRS_SOMEIP_00749   PRS_SOMEIP_00750   PRS_SOMEIP_00750   PRS_SOMEIP_00750   PRS_SOMEIP_00751   PRS_SOMEIP_00752   PRS_SOMEIP_00753   PRS_SOMEIP_00753   PRS_SOMEIP_00754   PRS_SOMEIP_00754   PRS_SOMEIP_00754   PRS_SOMEIP_00752   PRS_SOMEIP_00754   PRS_SOMEIP_00752   PRS_SOMEIP_00754   PRS_SOMEIP_00752   PRS_SOMEIP_00752   PRS_SOMEIP_00754   PRS_SOMEIP_00752   PRS_SOMEIP_   |                   |                                |                    |
| [PRS_SOMEIP_00732] [PRS_SOMEIP_00733] [PRS_SOMEIP_00734] [PRS_SOMEIP_00735] [PRS_SOMEIP_00735] [PRS_SOMEIP_00736] [PRS_SOMEIP_00738] [PRS_SOMEIP_00738] [PRS_SOMEIP_00740] [PRS_SOMEIP_00741] [PRS_SOMEIP_00742] [PRS_SOMEIP_00742] [PRS_SOMEIP_00743] [PRS_SOMEIP_00744] [PRS_SOMEIP_00745] [PRS_SOMEIP_00746] [PRS_SOMEIP_00747] [PRS_SOMEIP_00747] [PRS_SOMEIP_00749] [PRS_SOMEIP_00750] [PRS_SOMEIP_00750] [PRS_SOMEIP_00752] [PRS_SOMEIP_00753] [PRS_SOMEIP_00754]  [RS_SOMEIP_00751] [PRS_SOMEIP_00752]  |                   |                                |                    |
| [PRS_SOMEIP_00733] [PRS_SOMEIP_00734] [PRS_SOMEIP_00735] [PRS_SOMEIP_00736] [PRS_SOMEIP_00736] [PRS_SOMEIP_00738] [PRS_SOMEIP_00740] [PRS_SOMEIP_00741] [PRS_SOMEIP_00742] [PRS_SOMEIP_00743] [PRS_SOMEIP_00744] [PRS_SOMEIP_00744] [PRS_SOMEIP_00745] [PRS_SOMEIP_00746] [PRS_SOMEIP_00747] [PRS_SOMEIP_00748] [PRS_SOMEIP_00748] [PRS_SOMEIP_00750] [PRS_SOMEIP_00750] [PRS_SOMEIP_00752] [PRS_SOMEIP_00753] [PRS_SOMEIP_00754] [PRS_SOMEIP_00754] [PRS_SOMEIP_00752]  |                   |                                |                    |
| [PRS_SOMEIP_00734] [PRS_SOMEIP_00735] [PRS_SOMEIP_00736] [PRS_SOMEIP_00736] [PRS_SOMEIP_00738] [PRS_SOMEIP_00740] [PRS_SOMEIP_00741] [PRS_SOMEIP_00742] [PRS_SOMEIP_00743] [PRS_SOMEIP_00744] [PRS_SOMEIP_00744] [PRS_SOMEIP_00745] [PRS_SOMEIP_00746] [PRS_SOMEIP_00747] [PRS_SOMEIP_00748] [PRS_SOMEIP_00749] [PRS_SOMEIP_00750] [PRS_SOMEIP_00751] [PRS_SOMEIP_00752] [PRS_SOMEIP_00753] [PRS_SOMEIP_00754]  [RS_SOMEIP_00754]  [RS_SOMEIP_00752]   |                   |                                |                    |
| [PRS_SOMEIP_00735] [PRS_SOMEIP_00736] [PRS_SOMEIP_00736] [PRS_SOMEIP_00738] [PRS_SOMEIP_00740] [PRS_SOMEIP_00741] [PRS_SOMEIP_00741] [PRS_SOMEIP_00742] [PRS_SOMEIP_00743] [PRS_SOMEIP_00744] [PRS_SOMEIP_00745] [PRS_SOMEIP_00746] [PRS_SOMEIP_00747] [PRS_SOMEIP_00748] [PRS_SOMEIP_00749] [PRS_SOMEIP_00750] [PRS_SOMEIP_00751] [PRS_SOMEIP_00752] [PRS_SOMEIP_00753] [PRS_SOMEIP_00754]  [RS_SOMEIP_00754] [PRS_SOMEIP_00752]  |                   |                                |                    |
| [PRS_SOMEIP_00736] [PRS_SOMEIP_00738] [PRS_SOMEIP_00740] [PRS_SOMEIP_00741] [PRS_SOMEIP_00741] [PRS_SOMEIP_00742] [PRS_SOMEIP_00743] [PRS_SOMEIP_00744] [PRS_SOMEIP_00745] [PRS_SOMEIP_00746] [PRS_SOMEIP_00747] [PRS_SOMEIP_00748] [PRS_SOMEIP_00749] [PRS_SOMEIP_00750] [PRS_SOMEIP_00751] [PRS_SOMEIP_00752] [PRS_SOMEIP_00753] [PRS_SOMEIP_00754]  [PRS_SOMEIP_00754]  [PRS_SOMEIP_00754] [PRS_SOMEIP_00754]   |                   |                                |                    |
| [PRS_SOMEIP_00738] [PRS_SOMEIP_00740] [PRS_SOMEIP_00741] [PRS_SOMEIP_00742] [PRS_SOMEIP_00743] [PRS_SOMEIP_00744] [PRS_SOMEIP_00744] [PRS_SOMEIP_00746] [PRS_SOMEIP_00746] [PRS_SOMEIP_00747] [PRS_SOMEIP_00748] [PRS_SOMEIP_00749] [PRS_SOMEIP_00750] [PRS_SOMEIP_00751] [PRS_SOMEIP_00752] [PRS_SOMEIP_00753] [PRS_SOMEIP_00754]  [RS_SOMEIP_00754]  [RS_SOMEIP_00752]   |                   |                                |                    |
| [PRS_SOMEIP_00740] [PRS_SOMEIP_00741] [PRS_SOMEIP_00742] [PRS_SOMEIP_00743] [PRS_SOMEIP_00744] [PRS_SOMEIP_00745] [PRS_SOMEIP_00746] [PRS_SOMEIP_00746] [PRS_SOMEIP_00747] [PRS_SOMEIP_00749] [PRS_SOMEIP_00750] [PRS_SOMEIP_00751] [PRS_SOMEIP_00752] [PRS_SOMEIP_00753] [PRS_SOMEIP_00754]  [RS_SOMEIP_00754]  [RS_SOMEIP_00754]   |                   |                                |                    |
| [PRS_SOMEIP_00741] [PRS_SOMEIP_00742] [PRS_SOMEIP_00743] [PRS_SOMEIP_00744] [PRS_SOMEIP_00744] [PRS_SOMEIP_00745] [PRS_SOMEIP_00746] [PRS_SOMEIP_00747] [PRS_SOMEIP_00747] [PRS_SOMEIP_00749] [PRS_SOMEIP_00750] [PRS_SOMEIP_00751] [PRS_SOMEIP_00752] [PRS_SOMEIP_00753] [PRS_SOMEIP_00754]  [RS_SOMEIP_00754]  [PRS_SOMEIP_00754]  |                   |                                |                    |
| [PRS_SOMEIP_00742] [PRS_SOMEIP_00743] [PRS_SOMEIP_00744] [PRS_SOMEIP_00745] [PRS_SOMEIP_00745] [PRS_SOMEIP_00746] [PRS_SOMEIP_00747] [PRS_SOMEIP_00748] [PRS_SOMEIP_00749] [PRS_SOMEIP_00750] [PRS_SOMEIP_00751] [PRS_SOMEIP_00752] [PRS_SOMEIP_00753] [PRS_SOMEIP_00754]  [RS_SOMEIP_00754]  [RS_SOMEIP_00752]  |                   |                                |                    |
| [PRS_SOMEIP_00743] [PRS_SOMEIP_00744] [PRS_SOMEIP_00745] [PRS_SOMEIP_00746] [PRS_SOMEIP_00747] [PRS_SOMEIP_00748] [PRS_SOMEIP_00749] [PRS_SOMEIP_00750] [PRS_SOMEIP_00751] [PRS_SOMEIP_00752] [PRS_SOMEIP_00753] [PRS_SOMEIP_00754]  [RS_SOMEIP_00754]  [RS_SOMEIP_00754]  |                   |                                |                    |
| [PRS_SOMEIP_00744] [PRS_SOMEIP_00745] [PRS_SOMEIP_00746] [PRS_SOMEIP_00747] [PRS_SOMEIP_00747] [PRS_SOMEIP_00748] [PRS_SOMEIP_00750] [PRS_SOMEIP_00750] [PRS_SOMEIP_00751] [PRS_SOMEIP_00752] [PRS_SOMEIP_00753] [PRS_SOMEIP_00754]  [RS_SOMEIP_00754]  [RS_SOMEIP_00722]  |                   |                                |                    |
| [PRS_SOMEIP_00745] [PRS_SOMEIP_00746] [PRS_SOMEIP_00747] [PRS_SOMEIP_00747] [PRS_SOMEIP_00748] [PRS_SOMEIP_00749] [PRS_SOMEIP_00750] [PRS_SOMEIP_00751] [PRS_SOMEIP_00752] [PRS_SOMEIP_00753] [PRS_SOMEIP_00754]  [RS_SOMEIP_00754]  [RS_SOMEIP_00722]   |                   |                                |                    |
| [PRS_SOMEIP_00746] [PRS_SOMEIP_00747] [PRS_SOMEIP_00748] [PRS_SOMEIP_00749] [PRS_SOMEIP_00750] [PRS_SOMEIP_00751] [PRS_SOMEIP_00752] [PRS_SOMEIP_00753] [PRS_SOMEIP_00754]  [RS_SOMEIP_00754]  [RS_SOMEIP_00754]   |                   |                                |                    |
| [PRS_SOMEIP_00747] [PRS_SOMEIP_00748] [PRS_SOMEIP_00749] [PRS_SOMEIP_00750] [PRS_SOMEIP_00751] [PRS_SOMEIP_00751] [PRS_SOMEIP_00752] [PRS_SOMEIP_00753] [PRS_SOMEIP_00754]  [RS_SOMEIP_00754]  [RS_SOMEIP_00752]   |                   |                                |                    |
| [PRS_SOMEIP_00748] [PRS_SOMEIP_00749] [PRS_SOMEIP_00750] [PRS_SOMEIP_00751] [PRS_SOMEIP_00752] [PRS_SOMEIP_00753] [PRS_SOMEIP_00754]  [RS_SOMEIP_00754]  [RS_SOMEIP_00754]   |                   |                                |                    |
| [PRS_SOMEIP_00749] [PRS_SOMEIP_00750] [PRS_SOMEIP_00751] [PRS_SOMEIP_00752] [PRS_SOMEIP_00753] [PRS_SOMEIP_00754]  [RS_SOMEIP_00754]  [RS_SOMEIP_00722]  |                   |                                |                    |
| [PRS_SOMEIP_00750] [PRS_SOMEIP_00751] [PRS_SOMEIP_00751] [PRS_SOMEIP_00752] [PRS_SOMEIP_00753] [PRS_SOMEIP_00754]  [RS_SOMEIP_00011] SOME/IP protocol shall support [PRS_SOMEIP_00722]   |                   |                                |                    |
| [PRS_SOMEIP_00751] [PRS_SOMEIP_00752] [PRS_SOMEIP_00753] [PRS_SOMEIP_00754]  [RS_SOMEIP_00011]  SOME/IP protocol shall support [PRS_SOMEIP_00722]  |                   |                                |                    |
| [PRS_SOMEIP_00752] [PRS_SOMEIP_00753] [PRS_SOMEIP_00754]  [RS_SOMEIP_00011]  SOME/IP protocol shall support [PRS_SOMEIP_00722]   |                   |                                |                    |
| [PRS_SOMEIP_00753] [PRS_SOMEIP_00754]  [RS_SOMEIP_00011] SOME/IP protocol shall support [PRS_SOMEIP_00722]   |                   |                                |                    |
| [PRS_SOMEIP_00754] [RS_SOMEIP_00011] SOME/IP protocol shall support [PRS_SOMEIP_00722]   |                   |                                |                    |
| [RS_SOMEIP_00011] SOME/IP protocol shall support [PRS_SOMEIP_00722]  |                   |                                |                    |
|  | [RS_SOMEIP_00011] | SOME/IP protocol shall support |                    |
|  | -                 |                                | ,                  |



| IDC COMEID 000401 | COME/ID protocol shall assessed     | IDDC COMEID 005041   |
|-------------------|-------------------------------------|----------------------|
| [RS_SOMEIP_00012] | SOME/IP protocol shall support      | [PRS_SOMEIP_00521]   |
|                   | session handling                    | [PRS_SOMEIP_00533]   |
|                   |                                     | [PRS_SOMEIP_00720]   |
|                   |                                     | [PRS_SOMEIP_00721]   |
|                   |                                     | [PRS_SOMEIP_00739]   |
|                   |                                     | [PRS_SOMEIP_00935]   |
|                   |                                     | [PRS_SOMEIP_00936]   |
| [RS_SOMEIP_00014] | SOME/IP protocol shall support      | [PRS_SOMEIP_00195]   |
|                   | handling of protocol errors on      | [PRS SOMEIP 00576]   |
|                   | receiver side                       | [PRS_SOMEIP_00614]   |
|                   |                                     | [PRS_SOMEIP_00910]   |
| [RS_SOMEIP_00015] | SOME/IP protocol shall support      | [PRS_SOMEIP_00138]   |
| -                 | multiple instances of a service     | [PRS_SOMEIP_00162]   |
|                   |                                     | [PRS_SOMEIP_00163]   |
| [RS_SOMEIP_00016] | SOME/IP protocol shall support      | [PRS SOMEIP 00040]   |
|                   | combining multiple RPC methods,     | [PRS SOMEIP 00366]   |
|                   | events and fields in one service    |                      |
| [RS SOMEIP 00017] | SOME/IP protocol shall support      | [PRS SOMEIP 00365]   |
| [0011]            | grouping events into eventgroups    | [PRS SOMEIP 00366]   |
| [RS SOMEIP 00018] | SOME/IP protocol shall support      | [PRS SOMEIP 00366]   |
|                   | grouping fields in eventgroups      | [i ind_SOWEIF_00300] |
| IDC COMEID 000401 |                                     | IDDC COMEID 000051   |
| [RS_SOMEIP_00019] | SOME/IP protocol shall identify     | [PRS_SOMEIP_00035]   |
|                   | services using unique identifiers   | 1000 0011515 000515  |
| [RS_SOMEIP_00021] | SOME/IP protocol shall identify     | [PRS_SOMEIP_00034]   |
|                   | RPC methods of services using       |                      |
|                   | unique identifiers                  |                      |
| [RS_SOMEIP_00022] | SOME/IP protocol shall identify     | [PRS_SOMEIP_00034]   |
|                   | events of services using unique     |                      |
|                   | identifiers                         |                      |
| [RS_SOMEIP_00023] | SOME/IP protocol shall identify     | [PRS_SOMEIP_00034]   |
| _                 | event groups of services using      |                      |
|                   | unique identifiers                  |                      |
| [RS_SOMEIP_00024] | SOME/IP protocol shall define       | [PRS_SOMEIP_00191]   |
|                   | reserved identifiers                | [PRS SOMEIP 00907]   |
| [RS_SOMEIP_00025] | SOME/IP protocol shall support the  | [PRS SOMEIP 00043]   |
| []                | identification of callers of an RPC | [PRS SOMEIP 00044]   |
|                   | using unique identifiers            | [PRS SOMEIP 00532]   |
|                   | doming diffique facilitificis       | [PRS_SOMEIP_00702]   |
|                   |                                     | [PRS_SOMEIP_00703]   |
| IDC COMEID 000061 | COME/ID protocol shall define the   | [PRS_SOMEIP_00703]   |
| [RS_SOMEIP_00026] | SOME/IP protocol shall define the   |                      |
|                   | endianness of header and payload    | [PRS_SOMEIP_00369]   |



| [RS_SOMEIP_00027] | SOME/IP protocol shall define the | [PRS_SOMEIP_00030]                       |
|-------------------|-----------------------------------|--|
|                   | header layout of messages         | [PRS_SOMEIP_00031]                       |
|                   |                                   | [PRS_SOMEIP_00034]                       |
|                   |                                   | [PRS_SOMEIP_00035]                       |
|                   |                                   | [PRS_SOMEIP_00038]                       |
|                   |                                   | [PRS_SOMEIP_00040]                       |
|                   |                                   | [PRS_SOMEIP_00042]                       |
|                   |                                   | [PRS_SOMEIP_00043]                       |
|                   |                                   | [PRS_SOMEIP_00046]                       |
|                   |                                   | [PRS_SOMEIP_00050]                       |
|                   |                                   | [PRS_SOMEIP_00051]                       |
|                   |                                   | [PRS_SOMEIP_00052]                       |
|                   |                                   | [PRS_SOMEIP_00053]                       |
|                   |                                   | [PRS_SOMEIP_00055]                       |
|                   |                                   | [PRS_SOMEIP_00058]                       |
|                   |                                   | [PRS_SOMEIP_00141]                       |
|                   |                                   | [PRS_SOMEIP_00365]                       |
|                   |                                   | [PRS_SOMEIP_00366]                       |
|                   |                                   | [PRS_SOMEIP_00367]                       |
|                   |                                   | [PRS_SOMEIP_00521]                       |
|                   |                                   | [PRS_SOMEIP_00532]                       |
|                   |                                   | [PRS_SOMEIP_00533]                       |
|                   |                                   | [PRS_SOMEIP_00701]<br>[PRS_SOMEIP_00702] |
|                   |                                   | [PRS SOMEIP 00703]                       |
|                   |                                   | [PRS_SOMEIP_00704]                       |
|                   |                                   | [PRS_SOMEIP_00704]                       |
|                   |                                   | [PRS SOMEIP 00724]                       |
|                   |                                   | [PRS_SOMEIP_00725]                       |
|                   |                                   | [PRS SOMEIP 00726]                       |
|                   |                                   | [PRS_SOMEIP_00727]                       |
|                   |                                   | [PRS SOMEIP 00728]                       |
|                   |                                   | [PRS_SOMEIP_00739]                       |
|                   |                                   | [PRS_SOMEIP_00931]                       |
|                   |                                   | [PRS SOMEIP 00932]                       |
|                   |                                   | [PRS SOMEIP 00933]                       |
|                   |                                   | [PRS_SOMEIP_00934]                       |
|                   |                                   | [PRS_SOMEIP_00935]                       |
|                   |                                   | [PRS_SOMEIP_00936]                       |



| [RS_SOMEIP_00028] | SOME/IP protocol shall specify the serialization algorithm for data | [PRS_SOMEIP_00101] [PRS_SOMEIP_00130] [PRS_SOMEIP_00210] [PRS_SOMEIP_00211] [PRS_SOMEIP_00212] [PRS_SOMEIP_00213] [PRS_SOMEIP_00214] [PRS_SOMEIP_00216] [PRS_SOMEIP_0020] [PRS_SOMEIP_00569] [PRS_SOMEIP_00611] [PRS_SOMEIP_00612] [PRS_SOMEIP_00613]  |
|-------------------|---|--|
| [RS_SOMEIP_00029] | SOME/IP protocol shall specify how                                  | [PRS_SOMEIP_00712]<br>[PRS_SOMEIP_00921]<br>[PRS_SOMEIP_00923]<br>[PRS_SOMEIP_00222]   |
| [so_s             | data in the payload are aligned                                     | [PRS_SOMEIP_00569]<br>[PRS_SOMEIP_00611]<br>[PRS_SOMEIP_00612]<br>[PRS_SOMEIP_00613]<br>[PRS_SOMEIP_00730]   |
| [RS_SOMEIP_00030] | SOME/IP protocol shall support transporting integer data types      | [PRS_SOMEIP_00065]<br>[PRS_SOMEIP_00300]<br>[PRS_SOMEIP_00615]<br>[PRS_SOMEIP_00705]   |
| [RS_SOMEIP_00031] | SOME/IP protocol shall support transporting boolean data type       | [PRS_SOMEIP_00065]<br>[PRS_SOMEIP_00615]   |
| [RS_SOMEIP_00032] | SOME/IP protocol shall support transporting float data types        | [PRS_SOMEIP_00065]<br>[PRS_SOMEIP_00615]   |
| [RS_SOMEIP_00033] | SOME/IP protocol shall support transporting structured data types   | [PRS_SOMEIP_00077]<br>[PRS_SOMEIP_00079]<br>[PRS_SOMEIP_00300]<br>[PRS_SOMEIP_00370]<br>[PRS_SOMEIP_00371]<br>[PRS_SOMEIP_00705]<br>[PRS_SOMEIP_00712]<br>[PRS_SOMEIP_00900]   |
| [RS_SOMEIP_00034] | SOME/IP protocol shall support transporting union data types        | [PRS_SOMEIP_00118] [PRS_SOMEIP_00119] [PRS_SOMEIP_00121] [PRS_SOMEIP_00122] [PRS_SOMEIP_00123] [PRS_SOMEIP_00126] [PRS_SOMEIP_00127] [PRS_SOMEIP_00129] [PRS_SOMEIP_00130] [PRS_SOMEIP_00906] [PRS_SOMEIP_00906] [PRS_SOMEIP_00907] [PRS_SOMEIP_00908] [PRS_SOMEIP_00915] [PRS_SOMEIP_00916] |



| [RS_SOMEIP_00035] | SOME/IP protocol shall support         | [PRS SOMEIP 00099]                       |
|-------------------|--|--|
|                   | transporting one-dimensional and       | [PRS_SOMEIP_00101]                       |
|                   | multi-dimensional array data types     |  |
| [RS_SOMEIP_00036] | SOME/IP protocol shall support         | [PRS_SOMEIP_00099]                       |
|                   | transporting array data types with a   | [PRS_SOMEIP_00101]                       |
|                   | fixed length                           | [PRS_SOMEIP_00917]                       |
|                   |  | [PRS_SOMEIP_00918]                       |
| [RS_SOMEIP_00037] | SOME/IP protocol shall support         | [PRS_SOMEIP_00107]                       |
|                   | transporting array data types with     | [PRS_SOMEIP_00114]                       |
|                   | flexible length                        | [PRS_SOMEIP_00375]                       |
|                   |  | [PRS_SOMEIP_00376]                       |
|                   |  | [PRS_SOMEIP_00377]                       |
|                   |  | [PRS_SOMEIP_00919]                       |
| [RS_SOMEIP_00038] | SOME/IP protocol shall support         | [PRS_SOMEIP_00084]                       |
|                   | transporting string types with a fixed | [PRS_SOMEIP_00085]                       |
|                   | length                                 | [PRS_SOMEIP_00086]                       |
|                   |  | [PRS_SOMEIP_00087]                       |
|                   |  | [PRS_SOMEIP_00372]                       |
|                   |  | [PRS_SOMEIP_00373]                       |
|                   |  | [PRS_SOMEIP_00374]                       |
|                   |  | [PRS_SOMEIP_00911]                       |
|                   |  | [PRS_SOMEIP_00912]<br>[PRS_SOMEIP_00913] |
| [RS_SOMEIP_00039] | SOME/IP protocol shall support         | [PRS SOMEIP 00089]                       |
| [H3_30MEIF_00039] | transporting string data types with    | [PRS SOMEIP 00099]                       |
|                   | flexible length                        | [PRS_SOMEIP_00091]                       |
|                   | liexible length                        | [PRS_SOMEIP_00092]                       |
|                   |  | [PRS_SOMEIP_00093]                       |
|                   |  | [PRS_SOMEIP_00094]                       |
|                   |  | [PRS_SOMEIP_00095]                       |
|                   |  | [PRS_SOMEIP_00914]                       |
| [RS_SOMEIP_00040] | SOME/IP protocol shall support         | [PRS_SOMEIP_00042]                       |
|                   | providing the length of a serialized   | [PRS_SOMEIP_00079]                       |
|                   | data element in the payload            | [PRS_SOMEIP_00094]                       |
|                   |  | [PRS_SOMEIP_00208]                       |
|                   |  | [PRS_SOMEIP_00221]                       |
|                   |  | [PRS_SOMEIP_00370]                       |
| [RS_SOMEIP_00041] | SOME/IP protocol shall provide         | [PRS_SOMEIP_00050]                       |
|                   | support of multiple versions of the    | [PRS_SOMEIP_00051]                       |
|                   | protocol                               | [PRS_SOMEIP_00052]                       |
| [RS_SOMEIP_00042] | SOME/IP protocol shall support         | [PRS_SOMEIP_00930]                       |
|                   | unicast and multicast based event      |  |
|                   | communication                          |  |



| IDC COMEID 000501 | COME/ID protocol shall support     | IDDC COMEID 000011  |
|-------------------|------------------------------------|---|
| [RS_SOMEIP_00050] | SOME/IP protocol shall support     | [PRS_SOMEIP_00201]  |
|                   | serialization of extensible data   | [PRS_SOMEIP_00202]  |
|                   | structs                            | [PRS_SOMEIP_00203]  |
|                   |                                    | [PRS_SOMEIP_00204]  |
|                   |                                    | [PRS_SOMEIP_00205]  |
|                   |                                    | [PRS_SOMEIP_00206]  |
|                   |                                    | [PRS_SOMEIP_00208]  |
|                   |                                    | [PRS_SOMEIP_00210]  |
|                   |                                    | [PRS_SOMEIP_00211]  |
|                   |                                    | [PRS_SOMEIP_00212]  |
|                   |                                    | [PRS_SOMEIP_00213]  |
|                   |                                    | [PRS_SOMEIP_00214]  |
|                   |                                    | [PRS_SOMEIP_00215]  |
|                   |                                    | [PRS_SOMEIP_00216]  |
|                   |                                    | [PRS_SOMEIP_00217]  |
|                   |                                    | [PRS_SOMEIP_00218]  |
|                   |                                    | [PRS SOMEIP 00220]  |
|                   |                                    | [PRS SOMEIP 00221]  |
|                   |                                    | [PRS_SOMEIP_00222]  |
|                   |                                    | [PRS_SOMEIP_00223]  |
|                   |                                    | [PRS_SOMEIP_00224]  |
|                   |                                    | [PRS_SOMEIP_00225]  |
|                   |                                    |   |
|                   |                                    | [PRS_SOMEIP_00226]  |
|                   |                                    | [PRS_SOMEIP_00227]  |
|                   |                                    | [PRS_SOMEIP_00228]  |
|                   |                                    | [PRS_SOMEIP_00229]  |
|                   |                                    | [PRS_SOMEIP_00230]  |
|                   |                                    |   |
|                   |                                    | [PRS_SOMEIP_00231]  |
| [RS_SOMEIP_00051] | SOME/IP protocol shall provide     | [PRS_SOMEIP_00231]<br>[PRS_SOMEIP_00367]  |
| [RS_SOMEIP_00051] | support for segmented transmission | [PRS_SOMEIP_00231]<br>[PRS_SOMEIP_00367]<br>[PRS_SOMEIP_00729]  |
| [RS_SOMEIP_00051] |                                    | [PRS_SOMEIP_00231]<br>[PRS_SOMEIP_00367]<br>[PRS_SOMEIP_00729]<br>[PRS_SOMEIP_00730]  |
| [RS_SOMEIP_00051] | support for segmented transmission | [PRS_SOMEIP_00231]<br>[PRS_SOMEIP_00367]<br>[PRS_SOMEIP_00729]<br>[PRS_SOMEIP_00730]<br>[PRS_SOMEIP_00731]  |
| [RS_SOMEIP_00051] | support for segmented transmission | [PRS_SOMEIP_00231]<br>[PRS_SOMEIP_00367]<br>[PRS_SOMEIP_00729]<br>[PRS_SOMEIP_00730]  |
| [RS_SOMEIP_00051] | support for segmented transmission | [PRS_SOMEIP_00231]<br>[PRS_SOMEIP_00367]<br>[PRS_SOMEIP_00729]<br>[PRS_SOMEIP_00730]<br>[PRS_SOMEIP_00731]  |
| [RS_SOMEIP_00051] | support for segmented transmission | [PRS_SOMEIP_00231] [PRS_SOMEIP_00367] [PRS_SOMEIP_00729] [PRS_SOMEIP_00730] [PRS_SOMEIP_00731] [PRS_SOMEIP_00732]   |
| [RS_SOMEIP_00051] | support for segmented transmission | [PRS_SOMEIP_00231] [PRS_SOMEIP_00367] [PRS_SOMEIP_00729] [PRS_SOMEIP_00730] [PRS_SOMEIP_00731] [PRS_SOMEIP_00732] [PRS_SOMEIP_00733]  |
| [RS_SOMEIP_00051] | support for segmented transmission | [PRS_SOMEIP_00231] [PRS_SOMEIP_00367] [PRS_SOMEIP_00729] [PRS_SOMEIP_00730] [PRS_SOMEIP_00731] [PRS_SOMEIP_00732] [PRS_SOMEIP_00733] [PRS_SOMEIP_00734]   |
| [RS_SOMEIP_00051] | support for segmented transmission | [PRS_SOMEIP_00231] [PRS_SOMEIP_00367] [PRS_SOMEIP_00729] [PRS_SOMEIP_00730] [PRS_SOMEIP_00731] [PRS_SOMEIP_00732] [PRS_SOMEIP_00733] [PRS_SOMEIP_00734] [PRS_SOMEIP_00735]  |
| [RS_SOMEIP_00051] | support for segmented transmission | [PRS_SOMEIP_00231] [PRS_SOMEIP_00367] [PRS_SOMEIP_00729] [PRS_SOMEIP_00730] [PRS_SOMEIP_00731] [PRS_SOMEIP_00732] [PRS_SOMEIP_00733] [PRS_SOMEIP_00734] [PRS_SOMEIP_00735] [PRS_SOMEIP_00736]   |
| [RS_SOMEIP_00051] | support for segmented transmission | [PRS_SOMEIP_00231] [PRS_SOMEIP_00367] [PRS_SOMEIP_00729] [PRS_SOMEIP_00730] [PRS_SOMEIP_00731] [PRS_SOMEIP_00732] [PRS_SOMEIP_00733] [PRS_SOMEIP_00734] [PRS_SOMEIP_00736] [PRS_SOMEIP_00736] [PRS_SOMEIP_00738] [PRS_SOMEIP_00740]   |
| [RS_SOMEIP_00051] | support for segmented transmission | [PRS_SOMEIP_00231] [PRS_SOMEIP_00367] [PRS_SOMEIP_00729] [PRS_SOMEIP_00730] [PRS_SOMEIP_00731] [PRS_SOMEIP_00732] [PRS_SOMEIP_00733] [PRS_SOMEIP_00734] [PRS_SOMEIP_00735] [PRS_SOMEIP_00736] [PRS_SOMEIP_00736] [PRS_SOMEIP_00738] [PRS_SOMEIP_00740] [PRS_SOMEIP_00741]   |
| [RS_SOMEIP_00051] | support for segmented transmission | [PRS_SOMEIP_00231] [PRS_SOMEIP_00367] [PRS_SOMEIP_00729] [PRS_SOMEIP_00730] [PRS_SOMEIP_00731] [PRS_SOMEIP_00732] [PRS_SOMEIP_00733] [PRS_SOMEIP_00734] [PRS_SOMEIP_00735] [PRS_SOMEIP_00736] [PRS_SOMEIP_00736] [PRS_SOMEIP_00740] [PRS_SOMEIP_00741] [PRS_SOMEIP_00742]   |
| [RS_SOMEIP_00051] | support for segmented transmission | [PRS_SOMEIP_00231] [PRS_SOMEIP_00367] [PRS_SOMEIP_00729] [PRS_SOMEIP_00730] [PRS_SOMEIP_00731] [PRS_SOMEIP_00732] [PRS_SOMEIP_00733] [PRS_SOMEIP_00734] [PRS_SOMEIP_00735] [PRS_SOMEIP_00736] [PRS_SOMEIP_00736] [PRS_SOMEIP_00740] [PRS_SOMEIP_00741] [PRS_SOMEIP_00742] [PRS_SOMEIP_00743]  |
| [RS_SOMEIP_00051] | support for segmented transmission | [PRS_SOMEIP_00231] [PRS_SOMEIP_00367] [PRS_SOMEIP_00729] [PRS_SOMEIP_00730] [PRS_SOMEIP_00731] [PRS_SOMEIP_00732] [PRS_SOMEIP_00733] [PRS_SOMEIP_00734] [PRS_SOMEIP_00736] [PRS_SOMEIP_00736] [PRS_SOMEIP_00738] [PRS_SOMEIP_00740] [PRS_SOMEIP_00741] [PRS_SOMEIP_00742] [PRS_SOMEIP_00743] [PRS_SOMEIP_00744]   |
| [RS_SOMEIP_00051] | support for segmented transmission | [PRS_SOMEIP_00231] [PRS_SOMEIP_00367] [PRS_SOMEIP_00729] [PRS_SOMEIP_00730] [PRS_SOMEIP_00731] [PRS_SOMEIP_00732] [PRS_SOMEIP_00733] [PRS_SOMEIP_00734] [PRS_SOMEIP_00735] [PRS_SOMEIP_00736] [PRS_SOMEIP_00736] [PRS_SOMEIP_00740] [PRS_SOMEIP_00740] [PRS_SOMEIP_00741] [PRS_SOMEIP_00742] [PRS_SOMEIP_00743] [PRS_SOMEIP_00744] [PRS_SOMEIP_00744] [PRS_SOMEIP_00744]  |
| [RS_SOMEIP_00051] | support for segmented transmission | [PRS_SOMEIP_00231] [PRS_SOMEIP_00367] [PRS_SOMEIP_00729] [PRS_SOMEIP_00730] [PRS_SOMEIP_00731] [PRS_SOMEIP_00732] [PRS_SOMEIP_00733] [PRS_SOMEIP_00734] [PRS_SOMEIP_00735] [PRS_SOMEIP_00736] [PRS_SOMEIP_00736] [PRS_SOMEIP_00740] [PRS_SOMEIP_00740] [PRS_SOMEIP_00741] [PRS_SOMEIP_00742] [PRS_SOMEIP_00743] [PRS_SOMEIP_00744] [PRS_SOMEIP_00744] [PRS_SOMEIP_00746]  |
| [RS_SOMEIP_00051] | support for segmented transmission | [PRS_SOMEIP_00231] [PRS_SOMEIP_00367] [PRS_SOMEIP_00729] [PRS_SOMEIP_00730] [PRS_SOMEIP_00731] [PRS_SOMEIP_00732] [PRS_SOMEIP_00733] [PRS_SOMEIP_00734] [PRS_SOMEIP_00736] [PRS_SOMEIP_00736] [PRS_SOMEIP_00738] [PRS_SOMEIP_00740] [PRS_SOMEIP_00741] [PRS_SOMEIP_00742] [PRS_SOMEIP_00744] [PRS_SOMEIP_00744] [PRS_SOMEIP_00744] [PRS_SOMEIP_00744] [PRS_SOMEIP_00744] [PRS_SOMEIP_00746] [PRS_SOMEIP_00746] [PRS_SOMEIP_00747]                                       |
| [RS_SOMEIP_00051] | support for segmented transmission | [PRS_SOMEIP_00231] [PRS_SOMEIP_00367] [PRS_SOMEIP_00729] [PRS_SOMEIP_00730] [PRS_SOMEIP_00731] [PRS_SOMEIP_00732] [PRS_SOMEIP_00733] [PRS_SOMEIP_00734] [PRS_SOMEIP_00735] [PRS_SOMEIP_00736] [PRS_SOMEIP_00736] [PRS_SOMEIP_00740] [PRS_SOMEIP_00741] [PRS_SOMEIP_00741] [PRS_SOMEIP_00742] [PRS_SOMEIP_00744] [PRS_SOMEIP_00744] [PRS_SOMEIP_00746] [PRS_SOMEIP_00746] [PRS_SOMEIP_00747] [PRS_SOMEIP_00748]  |
| [RS_SOMEIP_00051] | support for segmented transmission | [PRS_SOMEIP_00231] [PRS_SOMEIP_00367] [PRS_SOMEIP_00729] [PRS_SOMEIP_00730] [PRS_SOMEIP_00731] [PRS_SOMEIP_00732] [PRS_SOMEIP_00733] [PRS_SOMEIP_00734] [PRS_SOMEIP_00735] [PRS_SOMEIP_00736] [PRS_SOMEIP_00736] [PRS_SOMEIP_00740] [PRS_SOMEIP_00741] [PRS_SOMEIP_00741] [PRS_SOMEIP_00742] [PRS_SOMEIP_00744] [PRS_SOMEIP_00744] [PRS_SOMEIP_00746] [PRS_SOMEIP_00746] [PRS_SOMEIP_00747] [PRS_SOMEIP_00748] [PRS_SOMEIP_00749]                                       |
| [RS_SOMEIP_00051] | support for segmented transmission | [PRS_SOMEIP_00231] [PRS_SOMEIP_00367] [PRS_SOMEIP_00729] [PRS_SOMEIP_00730] [PRS_SOMEIP_00731] [PRS_SOMEIP_00731] [PRS_SOMEIP_00732] [PRS_SOMEIP_00734] [PRS_SOMEIP_00734] [PRS_SOMEIP_00736] [PRS_SOMEIP_00736] [PRS_SOMEIP_00740] [PRS_SOMEIP_00740] [PRS_SOMEIP_00741] [PRS_SOMEIP_00742] [PRS_SOMEIP_00744] [PRS_SOMEIP_00744] [PRS_SOMEIP_00746] [PRS_SOMEIP_00746] [PRS_SOMEIP_00747] [PRS_SOMEIP_00748] [PRS_SOMEIP_00749] [PRS_SOMEIP_00750]                    |
| [RS_SOMEIP_00051] | support for segmented transmission | [PRS_SOMEIP_00231] [PRS_SOMEIP_00367] [PRS_SOMEIP_00729] [PRS_SOMEIP_00730] [PRS_SOMEIP_00731] [PRS_SOMEIP_00732] [PRS_SOMEIP_00733] [PRS_SOMEIP_00734] [PRS_SOMEIP_00734] [PRS_SOMEIP_00736] [PRS_SOMEIP_00736] [PRS_SOMEIP_00740] [PRS_SOMEIP_00740] [PRS_SOMEIP_00741] [PRS_SOMEIP_00742] [PRS_SOMEIP_00743] [PRS_SOMEIP_00744] [PRS_SOMEIP_00746] [PRS_SOMEIP_00746] [PRS_SOMEIP_00747] [PRS_SOMEIP_00748] [PRS_SOMEIP_00749] [PRS_SOMEIP_00750] [PRS_SOMEIP_00751] |
| [RS_SOMEIP_00051] | support for segmented transmission | [PRS_SOMEIP_00231] [PRS_SOMEIP_00367] [PRS_SOMEIP_00729] [PRS_SOMEIP_00730] [PRS_SOMEIP_00731] [PRS_SOMEIP_00732] [PRS_SOMEIP_00732] [PRS_SOMEIP_00734] [PRS_SOMEIP_00735] [PRS_SOMEIP_00736] [PRS_SOMEIP_00736] [PRS_SOMEIP_00740] [PRS_SOMEIP_00740] [PRS_SOMEIP_00741] [PRS_SOMEIP_00743] [PRS_SOMEIP_00744] [PRS_SOMEIP_00744] [PRS_SOMEIP_00746] [PRS_SOMEIP_00746] [PRS_SOMEIP_00747] [PRS_SOMEIP_00748] [PRS_SOMEIP_00749] [PRS_SOMEIP_00750] [PRS_SOMEIP_00752] |
| [RS_SOMEIP_00051] | support for segmented transmission | [PRS_SOMEIP_00231] [PRS_SOMEIP_00367] [PRS_SOMEIP_00729] [PRS_SOMEIP_00730] [PRS_SOMEIP_00731] [PRS_SOMEIP_00732] [PRS_SOMEIP_00733] [PRS_SOMEIP_00734] [PRS_SOMEIP_00734] [PRS_SOMEIP_00736] [PRS_SOMEIP_00736] [PRS_SOMEIP_00740] [PRS_SOMEIP_00740] [PRS_SOMEIP_00741] [PRS_SOMEIP_00742] [PRS_SOMEIP_00743] [PRS_SOMEIP_00744] [PRS_SOMEIP_00746] [PRS_SOMEIP_00746] [PRS_SOMEIP_00747] [PRS_SOMEIP_00748] [PRS_SOMEIP_00749] [PRS_SOMEIP_00750] [PRS_SOMEIP_00751] |



## 3 Acronyms and Abbreviations

The glossary below includes acronyms and abbreviations relevant to the SOME/IP specification that are not included in the [1, AUTOSAR glossary].

| Abbreviation / Acronym:          | Description:   |  |
|----------------------------------|--|--|
| Byte Order Mark.                 |  |  |
| Method                           | A method, procedure, function, or subroutine that is called/invoked.   |  |
| Parameters                       | input, output, or input/output arguments of a method or an event   |  |
| Remote Procedure Call (RPC)      | A method call from one ECU to another that is transmitted using messages   |  |
| Request                          | a message of the client to the server invoking a method  |  |
| Response                         | a message of the server to the client transporting results of a method invocation  |  |
| Request/Response communication   | a RPC that consists of request and response  |  |
| Event                            | A uni-directional data transmission that is only invoked on changes or cyclically and is sent from the producer of data to the consumers.                        |  |
| Field                            | A field does represent a status and thus has an valid value at all times on which getter, setter and notifier act upon.  |  |
| Notification Event               | An event message of the notifier of a field.   |  |
| Getter                           | A Request/Response call that allows read access to a field.  |  |
| Setter                           | A Request/Response call that allows write access to a field.   |  |
| Notifier                         | Sends out event message with a new value on change of the value of the field.  |  |
| Service                          | A logical combination of zero or more methods, zero or more events, and zero or more fields.   |  |
| Service Interface                | the formal specification of the service including its methods, events, and fields  |  |
| Eventgroup                       | A logical grouping of events and notification events of fields inside a service in order to allow subscription   |  |
| Service Instance                 | Implementation of a service, which can exist more than once in the vehicle and more than once on an ECU  |  |
| Server                           | The ECU offering a service instance shall be called server in the context of this service instance.  |  |
| Client                           | The ECU using the service instance of a server shall be called client in the context of this service instance.   |  |
| Fire and Forget                  | Requests without response message are called fire&forget.  |  |
| User Datagram Protocol           |  |  |
| Union                            | A data structure that dynamically assumes different data types.  |  |
| non-extensible (standard) struct | A struct which is serialized without tags. At most, new members can be added in a compatible way at the end of the struct and optional members are not possible. |  |
| extensible struct                | A struct which is serialized with tags. New members can be added in a compatible way at arbitrary positions and optional members are possible.                   |  |

**Table 3.1: Acronyms and Abbreviations** 



## 4 Protocol specification

SOME/IP provides service oriented communication over a network. It is based on service definitions that list the functionality that the service provides. A service can consist of combinations of zero or multiple events, methods and fields.

Events provide data that are sent cyclically or on change from the provider to the subscriber.

Methods provide the possibility to the subscriber to issue remote procedure calls which are executed on provider side.

Fields are combinations of one or more of the following three

- a notifier which sends data on change from the provider to the subscribers
- a getter which can be called by the subscriber to explicitly query the provider for the value
- a setter which can be called by the subscriber when it wants to change the value on provider side

The major difference between the notifier of a field and an event is that events are only sent on change, the notifier of a field additionally sends the data directly after subscription.

## 4.1 Specification of SOME/IP on wire-format (Serialization)

Serialization describes the way data is represented in protocol data units (PDUs) as payload of either UDP or TCP messages, transported over an IP-based automotive in-vehicle network.

#### 4.1.1 Header

 $[\mathsf{PRS\_SOMEIP\_00030}] \; \lceil \;$ 



The structure of header layout is as shown in the Figure 4.1. | (RS SOMEIP 00027)

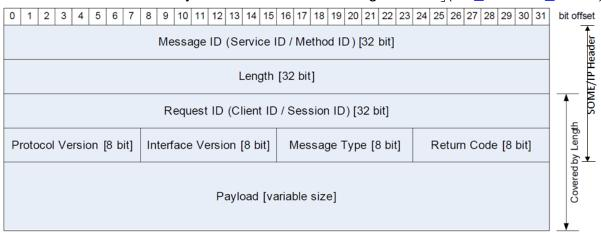


Figure 4.1: SOME/IP Header Format

**[PRS\_SOMEIP\_00031]** For interoperability reasons the header layout shall be identical for all implementations of SOME/IP. The fields are presented in transmission order i.e. the fields on the top left are transmitted first.  $\int (RS_SOMEIP_00027)$ 

## 4.1.1.1 Message ID [32 Bit]

**[PRS\_SOMEIP\_00034]** The Message ID shall be a 32 Bit identifier that is used to identify the RPC call to a method of an application or to identify an event. \( \( \left( RS\_SOMEIP\_00021, RS\_SOMEIP\_00022, RS\_SOMEIP\_00023, RS\_SOMEIP\_00027 \)

**[PRS\_SOMEIP\_00035]** The assignment of the Message ID shall be up to the user. However, the Message ID shall be unique for the whole system (i.e. the vehicle). The Message ID is similar to a CAN ID and should be handled via a comparable process. | (RS\_SOMEIP\_00019, RS\_SOMEIP\_00027)

**[PRS\_SOMEIP\_00038]**  $\lceil$  Message IDs of method calls shall be structured in the ID with  $2^{16}$  services with  $2^{15}$  methods as shown in Table 4.1

(RS SOMEIP 00027)

| Service ID [16 Bit] | 0 [1 Bit] | Method ID [last 15 Bit] |
|---------------------|-----------|-------------------------|
|---------------------|-----------|-------------------------|

Table 4.1: Structure of ID

### 4.1.1.2 Length [32 Bit]

**[PRS\_SOMEIP\_00042]** [Length field shall contain the length in Byte starting from Request ID/Client ID until the end of the SOME/IP message. ](RS\_SOMEIP\_00027, RS\_SOMEIP\_00040)



## 4.1.1.3 Request ID [32 Bit]

The Request ID allows a provider and subscriber to differentiate multiple parallel uses of the same method, event, getter or setter.

**[PRS\_SOMEIP\_00043]** \[ The Request ID shall be unique for a provider- and subscriber-combination (i.e. one subscription) only. \] \( \langle (RS\_SOMEIP\_00002, RS\_SOMEIP\_00027) \]

**[PRS\_SOMEIP\_00704]** When generating a response message, the provider shall copy the Request ID from the request to the response message. (RS\_SOMEIP\_00027) Note:

This allows the subscriber to map a response to the issued request even with more than one request outstanding.

**[PRS\_SOMEIP\_00044]** [ Request IDs must not be reused until the response is arrived or is not expected to arrive anymore (timeout). | (RS\_SOMEIP\_00025)

## 4.1.1.3.1 Structure of the Request ID

**[PRS\_SOMEIP\_00046]** [ In AUTOSAR the Request ID shall be constructed of the Client ID and Session ID as shown in Table 4.2

](RS\_SOMEIP\_00027)

| Client ID [16 Bits] | Session ID [16 Bits] |
|---------------------|----------------------|
|---------------------|----------------------|

**Table 4.2: Structure of Request ID** 

#### Note:

This means that the implementer of an ECU can define the Client-IDs as required by his implementation and the provider does not need to know this layout or definitions because he just copies the complete Request-ID in the response.

**[PRS\_SOMEIP\_00702]** [ The Client ID is the unique identifier for the calling client inside the ECU. The Client ID allows an ECU to differentiate calls from multiple clients to the same method. ] (RS\_SOMEIP\_00025, RS\_SOMEIP\_00027)

**[PRS\_SOMEIP\_00703]** The Session ID is a unique identifier that allows to distinguish sequential messages or requests originating from the same sender from each other. (RS SOMEIP 00002, RS SOMEIP 00025, RS SOMEIP 00027)

**[PRS\_SOMEIP\_00532]** The Client ID shall also support being unique in the overall vehicle by having a configurable prefix or fixed value (e.g. the most significant byte of Client ID being the diagnostics address or a configured Client ID for a given application/SW-C). \( \left( RS\_SOMEIP\_00025, RS\_SOMEIP\_00027 \right) \)

For example:



| Client ID Prefix [8 | Client ID [8 Bits] | Session ID [16 Bits] |
|---------------------|--------------------|----------------------|
| Bits]               |                    |                      |

**Table 4.3: Example of Client ID** 

**[PRS\_SOMEIP\_00932]**  $\lceil$  In case Session Handling is not active, the Session ID shall be set to  $0 \times 00$ . | (RS SOMEIP 00027)

**[PRS\_SOMEIP\_00933]**  $\lceil$  In case Session Handling is active, the Session ID shall be set to a value within the range  $[0x1, 0xffff]. \rfloor$  (RS\_SOMEIP\_00027)

**[PRS\_SOMEIP\_00934]** [ In case Session Handling is active, the Session ID shall be incremented according to the respective use case (detailed information about dedicated use cases is contained in separate specification items (e.g., [PRS\_SOMEIP\_00533]). ] (RS\_SOMEIP\_00027)

**[PRS\_SOMEIP\_00533]** [ Request/Response methods shall use session handling with Session IDs. Session ID should be incremented after each call. ] (RS\_SOMEIP\_00012, RS\_SOMEIP\_00027)

**[PRS\_SOMEIP\_00521]**  $\lceil$  When the Session ID reaches 0xFFFF, it shall wrap around and start again with  $0 \times 01 \mid (RS_SOMEIP_00012, RS_SOMEIP_00027)$ 

**[PRS\_SOMEIP\_00739]** [ For request/response methods, a subscriber has to ignore a response if the Session ID of the response does not match the Session ID of the request | (RS SOMEIP 00012, RS SOMEIP 00027)

**[PRS\_SOMEIP\_00935]** For notification messages, a receiver shall ignore the Session ID in case Session Handling is not active. \( \) (RS\_SOMEIP\_00012, RS\_SOMEIP\_00027)

**[PRS\_SOMEIP\_00936]** For notification messages, a receiver shall treat the Session ID according to the respective use case (detailed information about dedicated use cases is contained in separate specification items (e.g., [PRS\_SOMEIP\_00741]) in case Session Handling is active.  $|(RS_SOMEIP_00012, RS_SOMEIP_00027)|$ 

## 4.1.1.4 Protocol Version [8 Bit]

The Protocol Version identifies the used SOME/IP Header format (not including the Payload format).

**[PRS\_SOMEIP\_00052]** [ Protocol Version shall be an 8 Bit field containing the SOME/IP protocol version. ] (RS\_SOMEIP\_00027, RS\_SOMEIP\_00041)

**[PRS\_SOMEIP\_00050]** The Protocol Version shall be increased, for all incompatible changes in the SOME/IP header. A change is incompatible if a receiver that is based on an older Protocol Version would not discard the message and process it incorrectly. | (RS\_SOMEIP\_00027, RS\_SOMEIP\_00041)



#### Note:

Message processing and error handling is defined in chapter 4.2.6.3 (error processing overview)

#### Note:

The Protocol Version itself is part of the SOME/IP Header, therefore the position of the protocol version in the header shall not be changed.

#### Note:

The Protocol Version shall not be increased for changes that only affect the Payload format.

**[PRS\_SOMEIP\_00051]** [ The Protocol Version shall be 1. ] (RS\_SOMEIP\_00027, RS\_SOMEIP\_00041)

## 4.1.1.5 Interface Version [8 Bit]

**[PRS\_SOMEIP\_00053]** [ Interface Version shall be an 8 Bit field that contains the Major Version of the Service Interface. | (RS\_SOMEIP\_00003, RS\_SOMEIP\_00027)

## 4.1.1.6 Message Type [8 Bit]

**[PRS\_SOMEIP\_00055]** [ The Message Type field is used to differentiate different types of messages and shall contain the following values as shown in Table 4.4 | (RS\_SOMEIP\_00008, RS\_SOMEIP\_00027)

| Number | Value                | Description                                |
|--------|----------------------|--|
| 0x00   | REQUEST              | A request expecting a response (even       |
|        |                      | void)                                      |
| 0x01   | REQUEST_NO_RETURN    | A fire&forget request                      |
| 0x02   | NOTIFICATION         | A request of a notification/event callback |
|        |                      | expecting no response                      |
| 0x80   | RESPONSE             | The response message                       |
| 0x81   | ERROR                | The response containing an error           |
| 0x20   | TP_REQUEST           | A TP request expecting a response (even    |
|        |                      | void)                                      |
| 0x21   | TP_REQUEST_NO_RETURN | A TP fire&forget request                   |
| 0x22   | TP_NOTIFICATION      | A TP request of a notification/event call- |
|        |                      | back expecting no response                 |
| 0x23   | TP_RESPONSE          | The TP response message                    |
| 0x24   | TP_ERROR             | The TP response containing an error        |
|        |                      |  |

**Table 4.4: Message Types** 



**[PRS\_SOMEIP\_00701]** [Regular request (message type 0x00) shall be answered by a response (message type 0x80), when no error occurred. If errors occur an error message (message type 0x81) shall be sent. | (RS\_SOMEIP\_00008, RS\_SOMEIP\_00027)

It is also possible to send a request that does not have a response message (message type 0x01). For updating values through notification a callback interface exists (message type 0x02).

**[PRS\_SOMEIP\_00367]** The 3rd highest bit of the Message Type (=0x20) shall be called TP-Flag and shall be set to 1 to signal that the current SOME/IP message is a segment. The other bits of the Message Type are set as specified in this Section. 

(RS SOMEIP 00027, RS SOMEIP 00051) Note:

Segments of the Message Type Request (0x00) have the Message Type (0x20), segments of the Message Type Response (0x80) have the Message Type (0xa0), and so on. For details see (Chapter 4.2.1.4)

## 4.1.1.7 Return Code [8 Bit]

**[PRS\_SOMEIP\_00058]** The Return Code shall be used to signal whether a request was successfully processed. For simplification of the header layout, every message transports the field Return Code. The allowed Return Codes for specific message types are shown in Table 4.5  $|(RS_SOMEIP_00008, RS_SOMEIP_00027)|$ 

| Message Type      | Allowed Return Codes                                 |
|-------------------|--|
| REQUEST           | N/A set to 0x00 (E_OK)                               |
| REQUEST_NO_RETURN | N/A set to 0x00 (E_OK)                               |
| NOTIFICATION      | N/A set to 0x00 (E_OK)                               |
| RESPONSE          | See Return Codes in [PRS_SOMEIP_00191]               |
| ERROR             | See Return Codes in [PRS_SOMEIP_00191]. Shall not be |
|                   | 0x00 (E_OK).   |

Table 4.5: Allowed Return Codes for spcific Message Types

### 4.1.1.8 Payload [variable size]

In the payload field the parameters are carried. The serialization of the parameters will be specified in the following section.

The size of the SOME/IP payload field depends on the transport protocol used. With UDP the SOME/IP payload shall be between 0 and 1400 Bytes. The limitation to 1400 Bytes is needed in order to allow for future changes to protocol stack (e.g. changing to IPv6 or adding security means). Since TCP supports segmentation of payloads, larger sizes are automatically supported.

Payload might consists of data elements for events or parameters for methods.



## 4.1.2 Event, Field and Eventgroup

Eventgroup is a logical grouping of events and notification events of fields inside a service in order to allow subscription.

**[PRS\_SOMEIP\_00040]** Events and notifications are transported using RPC, Events shall be structured as shown in Table 4.6

(RS SOMEIP 00016, RS SOMEIP 00027)

| Service ID [16 Bit] | 1 [1 Bit] | Event ID [last 15 Bit] |
|---------------------|-----------|------------------------|
|---------------------|-----------|------------------------|

Table 4.6: Structure of Event ID

**[PRS\_SOMEIP\_00365]** [ Empty eventgroups shall not be used. ] (RS\_SOMEIP\_00027, RS\_SOMEIP\_00017)

**[PRS\_SOMEIP\_00366]** [ Events as well as fields are mapped to at least one eventgroup. ](RS\_SOMEIP\_00027, RS\_SOMEIP\_00016, RS\_SOMEIP\_00017, RS\_SOMEIP\_00018)

#### 4.1.3 Endianess

[PRS\_SOMEIP\_00368] [ SOME/IP Header shall be encoded in network byte order (big endian). | (RS\_SOMEIP\_00026)

**[PRS\_SOMEIP\_00369]** The byte order of the parameters inside the payload shall be defined by configuration. | (RS\_SOMEIP\_00026)

#### 4.1.4 Serialization of Data Structures

The serialization is based on the parameter list defined by the interface specification. The interface specification defines the exact position of all data structures in the PDU and has to consider the memory alignment.

Alignment is used to align the beginning of data by inserting padding elements after the data in order to ensure that the aligned data starts at certain memory addresses.

There are processor architectures which can access data more efficiently (i.e. master) when they start at addresses which are multiples of a certain number (e.g multiples of 32 Bit).

**[PRS\_SOMEIP\_00611]** Alignment of data shall be realized by inserting padding elements after the variable size data if the variable size data is not the last element in the serialized data stream. |(RS\_SOMEIP\_00028, RS\_SOMEIP\_00029)

#### Note:

Please note that the padding value is not defined.



Example: Structure with 5 Members

- Member1: UINT16

- Member2: One dimensional variableSize Array with uint8 elements

- Member3: UINT32 - Member4: UINT64

- Member5: One dimensional variableSize Array with uint8 elements

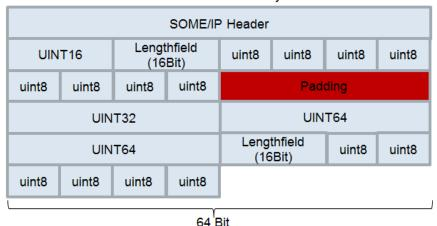


Figure 4.2: SOME/IP Padding Example 01

Example: Structure with 5 Members

- Member1: UINT16

- Member2: One dimensional variableSize Array with uint8 elements

Member3: UINT32Member4: UINT64

- Member5: One dimensional variableSize Array with uint8 elements

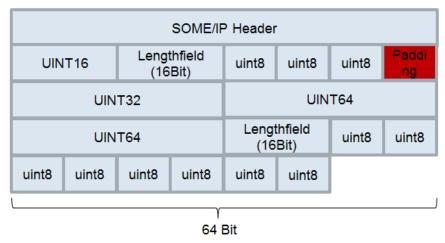


Figure 4.3: SOME/IP Padding Example 02

**[PRS\_SOMEIP\_00569]** Alignment shall always be calculated from start of SOME/IP message.  $](RS_SOMEIP_00028, RS_SOMEIP_00029)$ 

**[PRS\_SOMEIP\_00612]** \[ There shall be no padding behind fixed length data elements to ensure alignment of the following data. \[ \] \( (RS\_SOMEIP\_00028, RS\_SOMEIP\_00029) \]



#### Note:

If data behind fixed length data elements shall be padded, this has to be explicitly considered in the data type definition.

**[PRS\_SOMEIP\_00613]** The alignment of data behind variable length data elements shall be a multiple of 8, 16 or 32 Bits. | (RS\_SOMEIP\_00028, RS\_SOMEIP\_00029)

## 4.1.4.1 Basic Datatypes

**[PRS\_SOMEIP\_00065]** The following basic datatypes as shown in Table 4.7 shall be supported:

(RS SOMEIP 00030, RS SOMEIP 00031, RS SOMEIP 00032)

| Туре    | Description           | Size [bit] | Remark                               |
|---------|-----------------------|------------|--------------------------------------|
| boolean | TRUE/FALSE value      | 8          | FALSE (0), TRUE (1)                  |
| uint8   | unsigned Integer      | 8          |                                      |
| uint16  | unsigned Integer      | 16         |                                      |
| uint32  | unsigned Integer      | 32         |                                      |
| sint8   | signed Integer        | 8          |                                      |
| sint16  | signed Integer        | 16         |                                      |
| sint32  | signed Integer        | 32         |                                      |
| float32 | floating point number | 32         | IEEE 754 binary32 (Single Precision) |
| float64 | floating point number | 64         | IEEE 754 binary64 (Double Precision) |

**Table 4.7: Supported basic Data Types** 

The Byte Order is specified for each parameter by configuration.

**[PRS\_SOMEIP\_00615]** For the evaluation of a Boolean value only the lowest bit of the uint8 is interpreted and the rest is ignored. \( \( \lambda RS\_SOMEIP\_00030, \) RS\_SOMEIP\_00031, RS\_SOMEIP\_00032)

## 4.1.4.2 Structured Datatypes (structs)

The serialization of a struct shall be close to the in-memory layout. This means, only the parameters shall be serialized sequentially into the buffer. Especially for structs it is important to consider the correct memory alignment.



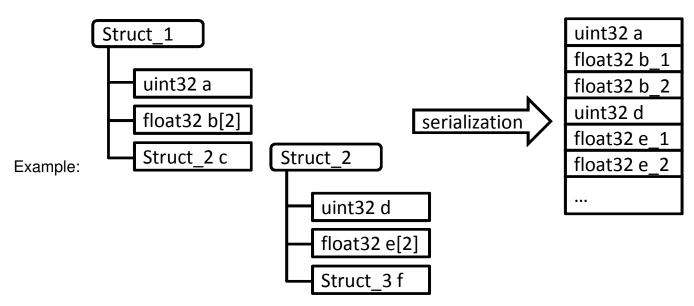


Figure 4.4: Serialization of Structs

**[PRS\_SOMEIP\_00077]** The SOME/IP implementation shall not automatically insert dummy/padding data. ](RS\_SOMEIP\_00033)

**[PRS\_SOMEIP\_00079]** An optional length field of 8, 16 or 32 Bit may be inserted in front of the Struct depending on the configuration. \( \( \begin{align\*} \ln \mathbb{SOMEIP\_00033}, \\ \mathbb{RS\_SOMEIP\_00040} \end{align\*} \)

**[PRS\_SOMEIP\_00370]**  $\[ \]$  The length field of the struct shall describe the number of bytes this struct occupies for SOME/IP transport.  $\]$  (RS\_SOMEIP\_00033, RS\_SOMEIP\_00040)

**[PRS\_SOMEIP\_00371]** [ If the length is greater than the length of the struct as specified in the data type definition only the bytes specified in the data type shall be interpreted and the other bytes shall be skipped based on the length field. ] (RS SOMEIP 00033)

**[PRS\_SOMEIP\_00900]** [ If the length is less than the sum of the lengths of all struct members and no substitution for the missing data can be provided locally by the receiver, the descrialization shall be aborted and the message shall be treated as malformed. | (RS SOMEIP 00033)

**[PRS\_SOMEIP\_00712]** The serialization of structs shall follow the depth-first-traversal of the structured data type. | (RS\_SOMEIP\_00028, RS\_SOMEIP\_00033)

# 4.1.4.3 Structured Datatypes and Arguments with Identifier and optional members

To achieve enhanced forward and backward compatibility, an additional Data ID can be added in front of struct members or method arguments. The receiver then can skip unknown members/arguments, i.e. where the Data ID is unknown. New member-



s/arguments can be added at arbitrary positions when Data IDs are transferred in the serialized byte stream.

Moreover, the usage of Data IDs allows describing structs and methods with optional members/arguments. Whether a member/argument is optional or not, is defined in the data definition.

Whether an optional member/argument is actually present in the struct/method or not, must be determined during runtime. How this is realized depends on the used programming language or software platform (e.g. using a special available flag, using a special method, using pointers which might be null, ...).

**[PRS\_SOMEIP\_00201] DRAFT** [ A Data ID shall be unique within the direct members of a struct or arguments of a method. | (RS\_SOMEIP\_00050)

#### Note:

a Data ID does not need to be unique across different structs or methods.

**[PRS\_SOMEIP\_00230] DRAFT** [ A Data ID shall be defined either for all members of the same hierarchical level of a struct or for none of them. | (RS\_SOMEIP\_00050)

**[PRS\_SOMEIP\_00231] DRAFT** [ A Data ID shall be defined either for all arguments of a method or for none of them. | (RS SOMEIP 00050)

In addition to the Data ID, a wire type encodes the datatype of the following member. Data ID and wire type are encoded in a so-called tag.

[PRS\_SOMEIP\_00202] DRAFT [ The length of a tag shall be two bytes. (RS SOMEIP 00050)

[PRS\_SOMEIP\_00203] DRAFT [ The tag shall consist of

- reserved (Bit 7 of the first byte)
- wire type (Bit 6-4 of the first byte)
- Data ID (Bit 3-0 of the first byte and bit 7-0 of the second byte)

(RS SOMEIP 00050)

Refer to the Figure 4.5 for the layout of the tag. Bit 7 is the highest significant bit of a byte, bit 0 is the lowest significant bit of a byte.



Figure 4.5: Tag Layout

**[PRS\_SOMEIP\_00204] DRAFT** The lower significant part of the Data ID of the member shall be encoded in bits 7-0 of the second byte of the tag. The higher significant



part of the Data ID of the member shall be encoded in bits 3-0 of the first byte.  $|RS\_SOMEIP\_00050|$ 

## **Example:**

The Data ID of the member is 1266 (dec). Then bits 3-0 of the first byte are set to 0x4. The second byte is set to 0xF2.

**[PRS\_SOMEIP\_00205] DRAFT** [ The wire type shall determine the type of the following data of the member. The value shall be assigned as shown in Table 4.8. ] (RS\_SOMEIP\_00050)

| Wire Type | Following Data  |
|-----------|---|
| 0         | 8 Bit Data Base data type   |
| 1         | 16 Bit Data Base data type  |
| 2         | 32 Bit Data Base data type  |
| 3         | 64 Bit Data Base data type  |
| 4         | Complex Data Type: Array, Struct,<br>String, Union with length field of<br>static size (configured in data defi-<br>nition) |
| 5         | Complex Data Type: Array, Struct,<br>String, Union with length field size 1<br>byte (ignore static definition)              |
| 6         | Complex Data Type: Array, Struct,<br>String, Union with length field size 2<br>byte (ignore static definition)              |
| 7         | Complex Data Type: Array, Struct,<br>String, Union with length field size 4<br>byte (ignore static definition)              |

**Table 4.8: Message Types** 

#### Note:

wire type 4 ensures the compatibility with the current approach where the size of length fields is statically configured. This approach has the drawback that changing the size of the length field during evolution of interfaces is always incompatible. Thus, wire types 5, 6 and 7 allow to encode the size of the used length field in the transferred byte stream. A serializer may use this, if the statically configured size of the length field is not sufficient to hold the current size of the data struct.

**[PRS\_SOMEIP\_00206] DRAFT** [ If the wire type is set to 5, 6 or 7, the size of the length field defined in the data definition shall be ignored and the size of the length field shall be selected according to the wire type. | (RS SOMEIP 00050)

If a Data ID is configured for a member of a struct/argument of a method, a tag shall be inserted in the serialized byte stream.

#### Note:

regarding the existence of Data IDs, refer to [PRS\_SOMEIP\_00230] and [PRS\_SOMEIP\_00231].



**[PRS\_SOMEIP\_00212] DRAFT** [ If the datatype of the serialized member/argument is a basic datatype (wire types 0-3) and a Data ID is configured, the tag shall be inserted directly in front of the member/argument. No length field shall be inserted into the serialized stream. | (RS\_SOMEIP\_00028, RS\_SOMEIP\_00050)

**[PRS\_SOMEIP\_00213] DRAFT** [ If the datatype of the serialized member/argument is not a basic datatype (wire type 4-7) and a Data ID is configured, the tag shall be inserted in front of the length field. |(RS\_SOMEIP\_00028, RS\_SOMEIP\_00050)

**[PRS\_SOMEIP\_00214] DRAFT** [ If the datatype of the serialized member/argument is not a basic datatype and a Data ID is configured, a length field shall always be inserted in front of the member/argument. | (RS\_SOMEIP\_00028, RS\_SOMEIP\_00050)

#### Rationale:

The length field is required to skip unknown members/arguments during deserialization.

**[PRS\_SOMEIP\_00221] DRAFT** ☐ The length field shall always contain the length up to the next tag of the struct. ](RS\_SOMEIP\_00040, RS\_SOMEIP\_00050)

**[PRS\_SOMEIP\_00208] DRAFT** [ If the member itself is of type struct, there shall be exactly one length field. The length field is added according to requirements [PRS\_SOMEIP\_00079] and [PRS\_SOMEIP\_00370]. ](RS\_SOMEIP\_00040, RS\_SOMEIP\_00050)

[PRS\_SOMEIP\_00225] DRAFT [ If the member itself is of type dynamic length string, there shall be exactly one length field. The length field is added according to requirements [PRS\_SOMEIP\_00089], [PRS\_SOMEIP\_00090], [PRS\_SOMEIP\_00093], [PRS\_SOMEIP\_00094] and [PRS\_SOMEIP\_00095]. | (RS\_SOMEIP\_00050)

**[PRS\_SOMEIP\_00224] DRAFT** [ If the member itself is of type fixed length string, there shall be exactly one length field corresponding to dynamic length strings. ] (RS\_SOMEIP\_00050)

#### Note:

when serialized without tag, fixed length strings do not have a length field. For the serialization with tag, a length field is also required for fixed length strings in the same way as for dynamic length strings.

[PRS\_SOMEIP\_00227] DRAFT [ If the member itself is of type dynamic length array, there shall be exactly one length field. The length field is added according to requirements [PRS\_SOMEIP\_00376], [PRS\_SOMEIP\_00107], [PRS\_SOMEIP\_00377] with a size of 8, 16 or 32 bit. 

] (RS\_SOMEIP\_00050)

**[PRS\_SOMEIP\_00226] DRAFT** [ If the member itself is of type fixed length array, there shall be exactly one length field corresponding to dynamic length arrays. ] (RS SOMEIP 00050)

[PRS\_SOMEIP\_00228] DRAFT [ If the member itself is of type union, there shall be exactly one length field. The length field is added according to requirements



[PRS\_SOMEIP\_00119], [PRS\_SOMEIP\_00121] with a size of 8,16 or 32 bit. | (RS\_SOMEIP\_00050)

**[PRS\_SOMEIP\_00229] DRAFT** [ If the member itself is of type union, the length field shall cover the size of the type field, data and padding bytes. | (RS SOMEIP 00050)

#### Note:

For the serialization without tags, the length field of unions does not cover the type field (see [PRS\_SOMEIP\_00126]). For the serialization with tags, it is required that the complete content of the serialized union is covered by the length field.

**[PRS\_SOMEIP\_00210] DRAFT** [ A member of a non-extensible (standard) struct which is of type extensible struct, shall be serialized according to the requirements for extensible structs. | (RS SOMEIP 00028, RS SOMEIP 00050)

**[PRS\_SOMEIP\_00211] DRAFT** [ A member of an extensible struct which is of type non-extensible (standard) struct, shall be serialized according to the requirements for standard structs. |(RS\_SOMEIP\_00028, RS\_SOMEIP\_00050)

**[PRS\_SOMEIP\_00222] DRAFT**  $\lceil$  The alignment of variable length data according to [PRS\_SOMEIP\_00611] shall always be 8 bit.  $\rfloor$  (RS\_SOMEIP\_00029, RS\_SOMEIP\_00050)

#### Rationale:

When alignment greater 8 bits is used, the serializer may add padding bytes after variable length data. The padding bytes are not covered by the length field. If the receiver does not know the Data ID of the member, it also does not know that it is variable length data and that there might be padding bytes.

**[PRS\_SOMEIP\_00215] DRAFT** [ If length fields of static size are used (wire type 4), the size of the length field for arrays, structs and strings shall be identical and shall be greater than 0 in the configuration. Moreover, the size of the length field shall be configured for the top-level struct or method request/response. All arrays, structs and strings used within a struct or all arguments within a method shall inherit the size of the length field from the top-level definition. | (RS\_SOMEIP\_00050)

### Rationale:

In case of an unknown member or argument, the deserializer cannot determine the actual datatype of the member/argument.

**[PRS\_SOMEIP\_00216] DRAFT** The serializer shall not include optional member-s/arguments in the serialized byte stream if they are marked as not available. (RS\_SOMEIP\_00028, RS\_SOMEIP\_00050)

**[PRS\_SOMEIP\_00223] DRAFT** [ The deserializer shall ignore if optional members/arguments are not available in the serialized bye stream. | (RS\_SOMEIP\_00050)

**[PRS\_SOMEIP\_00217] DRAFT** [ If the deserializer reads an unknown Data ID (i.e. not contained in its data definition), it shall skip the unknown member/argument by using the information of the wire type and length field. | (RS\_SOMEIP\_00050)



**[PRS\_SOMEIP\_00218] DRAFT** [ If the deserializer cannot find a required (i.e. non-optional) member/argument defined in its data definition in the serialized byte stream, the deserialization shall be aborted and the message shall be treated as malformed. ] (RS\_SOMEIP\_00050)

**[PRS\_SOMEIP\_00220] DRAFT** [ If the serialization with tags will be introduced for an existing service interface where tags not have been used, the major interface version shall be incremented and used to indicate this. ](RS\_SOMEIP\_00028, RS\_SOMEIP\_00050)

#### Note:

The receiver only handles received messages that match all configured values of Message ID, Protocol Version, Interface Version and Message-Type (see [PRS\_SOMEIP\_00195]).

## 4.1.4.3.1 Example for serializing structures with tags

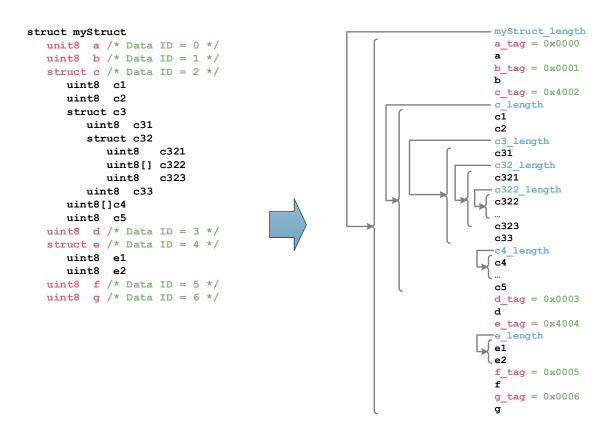


Figure 4.6: Example 01 for serializing structures with tags



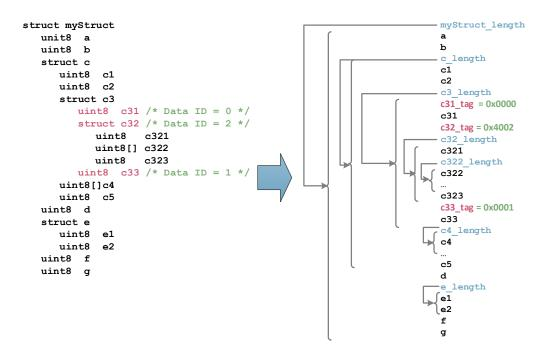


Figure 4.7: Example 02 for serializing structures with tags

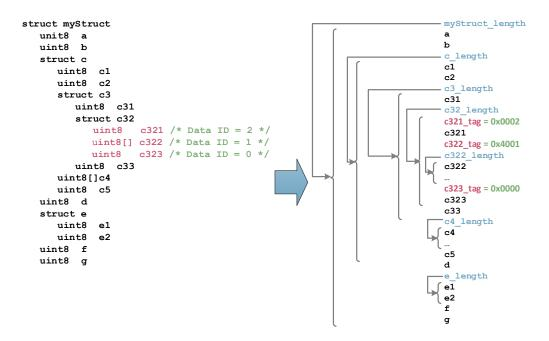


Figure 4.8: Example 03 for serializing structures with tags

#### Note:

In the examples Figure 4.6, Figure 4.7 and Figure 4.8 the top-level struct has a length field because it is assumed that the size of the length field is statically configured.



According to [PRS\_SOMEIP\_00215], the size of length field is configured for the top-level struct and is passed on to the sub elements. Thus, the top-level struct itself has a length field due to [PRS\_SOMEIP\_00925] and [PRS\_SOMEIP\_00926].

When the size of the length field is not statically configured (i.e. using wire types 5-7), the top-level struct would not have a length field.

## 4.1.4.3.2 Example for serialization of arguments with tags

Figure 4.9: Example for serialization of arguments with tags

#### Note:

In the example Figure 4.9 there is no additional length field between the end of the SOME/IP header and the first tag. This would be redundant to the message length field in the SOME/IP header.

## 4.1.4.4 Strings

Following requirements are common for both fixed length and dynamic legth strings.

**[PRS\_SOMEIP\_00372]** [ Different Unicode encoding shall be supported including UTF-8, UTF-16BE and UTF-16LE. | (RS\_SOMEIP\_00038)

**[PRS\_SOMEIP\_00084]** [ UTF-16LE and UTF-16BE strings shall be zero terminated with a "\0" character. This means they shall end with (at least) two 0x00 Bytes. ] (RS\_SOMEIP\_00038)

**[PRS\_SOMEIP\_00085]** [ UTF-16LE and UTF-16BE strings shall have an even length. | (RS\_SOMEIP\_00038)



**[PRS\_SOMEIP\_00086]** [ UTF-16LE and UTF-16BE strings having a odd length the last byte shall be ignored. The two bytes before shall be 0x00 bytes (termination). ] (RS\_SOMEIP\_00038)

**[PRS\_SOMEIP\_00087]** All strings shall always start with a Byte Order Mark (BOM). The BOM shall be included in fixed-length-strings as well as dynamic-length strings. BOM allows the possibility to detect the used encoding.  $(RS_SOMEIP_00038)$ 

## 4.1.4.4.1 Strings (fixed length)

**[PRS\_SOMEIP\_00373]** Strings shall be terminated with a "\0"-character despite having a fixed length. |(RS SOMEIP 00038)

**[PRS\_SOMEIP\_00374]** The length of the string (this includes the "\0") in Bytes has to be specified in the data type definition. Fill unused space using "\0". BOM is included in the length. |(RS\_SOMEIP\_00038)

**[PRS\_SOMEIP\_00911]** \[ If the length of a string with fixed length is greater than expected (expectation shall be based on the data type definition), the descrialization shall be aborted and the message shall be treated as malformed. \( (RS\_SOMEIP\_00038) \)

**[PRS\_SOMEIP\_00912]** [ If the length of a string with fixed length is less than expected (expectation shall be based on the data type definition) and it is correctly terminated using "\0", it shall be accepted. | (RS SOMEIP 00038)

**[PRS\_SOMEIP\_00913]** [ If the length of a string with fixed length is less than expected (expectation shall be based on the data type definition) and it is not correctly terminated using "\0", the deserialization shall be aborted and the message shall be treated as malformed. | (RS SOMEIP 00038)

## 4.1.4.4.2 Strings (dynamic length)

**[PRS\_SOMEIP\_00089]** Strings with dynamic length shall start with a length field. The length is measured in Bytes.  $(RS_SOMEIP_00039)$ 

**[PRS\_SOMEIP\_00090]** The length field is placed before the BOM, and the BOM is included in the length. | (RS\_SOMEIP\_00039)

[PRS SOMEIP 00091] [String are terminated with a "\0". | (RS SOMEIP 00039)

#### Note:

The maximum number of bytes of the string (including termination with "\0") shall also be derived from the data type definition.

**[PRS\_SOMEIP\_00092]** [ [PRS\_SOMEIP\_00084], [PRS\_SOMEIP\_00085] and [PRS\_SOMEIP\_00086] shall also be valid for strings with dynamic length. ] (RS\_SOMEIP\_00039)



**[PRS\_SOMEIP\_00093]** [ Dynamic length strings shall have a length field of 8, 16 or 32 Bit. This length is defined by the Interface Specification. | (RS SOMEIP 00039)

**[PRS\_SOMEIP\_00094]** [ If not specified otherwise in the interface specification the length of the length field is 32 Bit (default length of length field). ] (RS\_SOMEIP\_00039, RS\_SOMEIP\_00040)

**[PRS\_SOMEIP\_00095]**  $\[$  The length of the Strings length field is not considered in the value of the length field; i.e. the length field does not count itself.  $\]$   $(RS_SOMEIP_00039)$ 

**[PRS\_SOMEIP\_00914]** [ If the length of a string with variable length is greater than expected (expectation shall be based on the data type definition), the descrialization shall be aborted and the message shall be treated as malformed. | (RS\_SOMEIP\_00039)

Instead of transferring application strings as SOME/IP strings with BOM and "\0" termination, strings can also be transported as plain dynamic length arrays without BOM and "\0" termination (see chapter 4.1.4.6). Please note that this requires the full string handling (e.g. endianness conversion) to be done in the applications.

## 4.1.4.5 Arrays (fixed length)

The length of fixed length arrays is defined by the data type definition. They can be seen as repeated elements. In chapter 4.1.4.6 dynamic length arrays are shown, which can be also used. Fixed length arrays are easier for use in very small devices. Dynamic length arrays might need more resources on the ECU using them.

**[PRS\_SOMEIP\_00917]** [ If the length of an fixed length array is greater than expected (expectation shall be based on the data type definition) only the elements specified in the data type shall be interpreted and the other bytes shall be skipped based on the length field. | (RS\_SOMEIP\_00036)

**[PRS\_SOMEIP\_00918]** [ If the length of a fixed length array is less than expected (expectation shall be based on the data type definition) and no substitution for the missing data can be provided locally by the receiver, the deserialization shall be aborted and the message shall be treated as malformed. | (RS\_SOMEIP\_00036)

## 4.1.4.5.1 One-dimensional

### [PRS SOMEIP 00099] [

The one-dimensional arrays with fixed length "n" shall carry exactly "n" elements of the same type. The layout is shown in Figure 4.10. \( \](RS\_SOMEIP\_00035, RS\_SOMEIP\_00036)



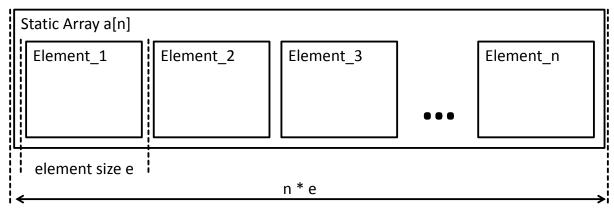


Figure 4.10: One-dimensional array (fixed length)

#### 4.1.4.5.2 Multidimensional

## [PRS\_SOMEIP\_00101] [

The serialization of multidimensional arrays follows the in-memory layout of multidimensional arrays in the programming language (row-major order) and is shown in Figure 4.11. | (RS\_SOMEIP\_00028, RS\_SOMEIP\_00035, RS\_SOMEIP\_00036)

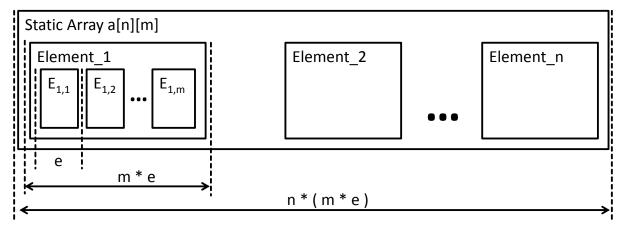


Figure 4.11: Multidimensional array (fixed length)

## 4.1.4.6 Dynamic Length Arrays

**[PRS\_SOMEIP\_00375]** The layout of arrays with dynamic length shall be based on the layout of fixed length arrays. | (RS\_SOMEIP\_00037)

**[PRS\_SOMEIP\_00376]** An optional length field at the beginning of an array should be used to specify the length of the array in Bytes. *(RS\_SOMEIP\_00037)* 

**[PRS\_SOMEIP\_00107]** The length field shall have a length of 0, 8, 16 or 32 Bits. This shall be determined by configuration. | (RS\_SOMEIP\_00037)



**[PRS\_SOMEIP\_00377]** The length does not include the size of the length field. ] (RS\_SOMEIP\_00037)

### Note:

If the length of the length field is set to 0 Bits, the number of elements in the array has to be fixed; thus, being an array with fixed length.

The layout of dynamic arrays is shown in Figure 4.12 and Figure 4.13.

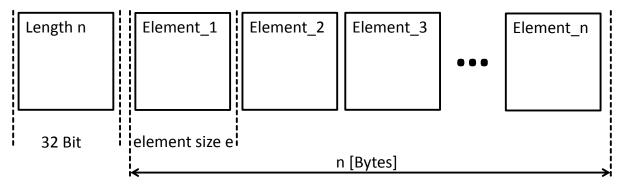


Figure 4.12: One-dimensional array (dynamic length)

In the one-dimensional array one length field is used, which carries the number of bytes used for the array.

The number of static length elements can be easily calculated by dividing by the size of an element.

In the case of dynamical length elements the number of elements cannot be calculated, but the elements must be parsed sequentially.

Figure 4.13 shows the structure of a Multidimensional Array of dynamic length.

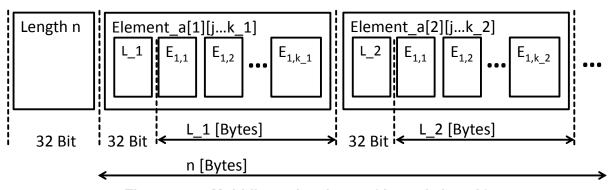


Figure 4.13: Multidimensional array (dynamic length)

**[PRS\_SOMEIP\_00114]** [ In multidimensional arrays every sub array of different dimensions shall have its own length field. | (RS SOMEIP 00037)

If static buffer size allocation is required, the data type definition shall define the maximum length of each dimension.



Rationale: When measuring the length in Bytes, complex multi-dimensional arrays can be skipped over in deserialization.

SOME/IP also supports that different length for columns and different length for rows in the same dimension. See  $k\_1$  and  $k\_2$  in Figure 4.13. A length indicator needs to be present in front of every dynamic length array. This applies for both outer and all inner/nested arrays.

**[PRS\_SOMEIP\_00919]** \[ If the length of an variable length array is greater than expected (expectation shall be based on the data type definition) only the elements specified in the data type shall be interpreted and the other bytes shall be skipped based on the length field. \[ \( (RS\_SOMEIP\_00037) \) \]

#### 4.1.4.7 Enumeration

**[PRS\_SOMEIP\_00705]** [ Enumerations are not considered in SOME/IP. Enumerations shall be transmitted as unsigned integer datatypes. ](RS\_SOMEIP\_00030, RS\_SOMEIP\_00033)

#### 4.1.4.8 Bitfield

**[PRS\_SOMEIP\_00300]** [ Bitfields shall be transported as unsigned datatypes uint8/uint16/uint32. | (RS SOMEIP 00033, RS SOMEIP 00030)

The data type definition will be able to define the name and values of each bit.

## 4.1.4.9 Union / Variant

There are use cases for defining data as unions on the network where the payload can be of different data types.

A union (also called variant) is such a parameter that can contain different types of data. For example, if one defines a union of type uint8 and type uint16, the union shall carry data which are a uint8 or a uint16.

Which data type will be transmitted in the payload can only be decided during execution. In this case, however, it is necessary to not only send the data itself but add an information about the applicable data type as a form of "meta-data" to the transmission.

By the means of the attached meta-data the sender can identify the applicable data type of the union and the receiver can accordingly access the data properly.

**[PRS\_SOMEIP\_00118]** A union shall be used to transport data with alternative data types over the network. | (RS\_SOMEIP\_00034)



**[PRS\_SOMEIP\_00119]** A union shall consist of a length field, type selector and the payload as shown in Table 4.9: |(RS\_SOMEIP\_00034)

| Length field [32 bit]  |
|--|
| Type field [32 bit]  |
| Data including padding [sizeof(padding) = length - sizeof(data)] |

**Table 4.9: Default Serialization of Unions** 

**[PRS\_SOMEIP\_00126]** [ The length field shall define the size of the data and padding in bytes and does not include the size of the length field and type field. ] (RS SOMEIP 00034)

#### Note:

The padding can be used to align following data in the serialized data stream if configured accordingly.

**[PRS\_SOMEIP\_00121]** The length of the length field shall be defined by configuration and shall be 32, 16, 8, or 0 bits | (RS SOMEIP 00034)

**[PRS\_SOMEIP\_00122]** A length of the length field of 0 Bit means that no length field will be written to the PDU. | (RS\_SOMEIP\_00034)

**[PRS\_SOMEIP\_00123]**  $\lceil$  If the length of the length field is 0 Bit, all types in the union shall be of the same length.  $|(RS\ SOMEIP\ 00034)|$ 

**[PRS\_SOMEIP\_00129]** [ The type field shall specify the data type of the data. ] (RS SOMEIP 00034)

**[PRS\_SOMEIP\_00127]**  $\lceil$  The length of the type field shall be defined by configuration and shall be 32, 16, or 8 bits.  $|(RS\_SOMEIP\_00034)|$ 

**[PRS\_SOMEIP\_00906]** [ Possible values of the type field shall be defined by the configuration for each union separately. ] (RS\_SOMEIP\_00034)

**[PRS\_SOMEIP\_00907]** The value 0 of the type field shall be reserved for the NULL type. | (RS\_SOMEIP\_00024, RS\_SOMEIP\_00034)

#### Note:

This denotes an empty union.

**[PRS\_SOMEIP\_00908]** [ Whether NULL is allowed for a union or not shall be defined by configuration. | (RS SOMEIP 00034)

**[PRS\_SOMEIP\_00130]**  $\lceil$  The payload is serialized depending on the type in the type field.  $|(RS\_SOMEIP\_00028, RS\_SOMEIP\_00034)$ 

In the following example a length of the length field is specified as 32 Bits. The union shall support a uint8 and a uint16 as data. Both are padded to the 32 bit boundary (length=4 Bytes).

A uint8 will be serialized like shown in Table 4.10.



| Length = 4 Bytes |              |              |              |
|------------------|--------------|--------------|--------------|
| Type = 1         |              |              |              |
| uint8            | Padding 0x00 | Padding 0x00 | Padding 0x00 |

Table 4.10: Example: uint8

A uint16 will be serialized like shown in Table 4.11.

| Length = 4 Bytes |              |              |
|------------------|--------------|--------------|
| Type = 2         |              |              |
| uint16           | Padding 0x00 | Padding 0x00 |

Table 4.11: Example: uint16

**[PRS\_SOMEIP\_00915]** [ If the length of a union is greater than expected (expectation shall be based on the data type definition) only the bytes specified in the data type shall be interpreted and the other bytes shall be skipped based on the length field. ] (RS\_SOMEIP\_00034)

**[PRS\_SOMEIP\_00916]** [ If the length of a union is less than expected (expectation shall be based on the data type definition) it shall depend on the inner data type whether valid data can be deserialized or the deserialization shall be aborted and the message shall be treated as malformed. ] (RS\_SOMEIP\_00034)

# 4.2 Specification of SOME/IP Protocol

This chapter describes the Remote Procedure Call(RPC), Event Notifications and Error Handling of SOME/IP.

## 4.2.1 Transport Protocol Bindings

In order to transport SOME/IP messages different transport protocols may be used. SOME/IP currently supports UDP and TCP. Their bindings are explained in the following sections, while Chapter 6 discusses which transport protocol to choose.

**[PRS\_SOMEIP\_00138]** [ If a server runs different instances of the same service, messages belonging to different service instances shall be mapped to the service instance by the transport protocol port on the server side. For details see Chapter 4.2.1.3 [ (RS\_SOMEIP\_00015)

**[PRS\_SOMEIP\_00535]** All Transport Protocol Bindings shall support transporting more than one SOME/IP message in a Transport Layer PDU (i.e. UDP packet or TCP segment). ](RS\_SOMEIP\_00010)



**[PRS\_SOMEIP\_00142]** [ The receiving SOME/IP implementation shall be capable of receiving unaligned SOME/IP messages transported by UDP or TCP. ] (RS SOMEIP 00010)

#### Rationale:

When transporting multiple SOME/IP payloads in UDP or TCP the alignment of the payloads can be only guaranteed, if the length of every payloads is a multiple of the alignment size (e.g. 32 bits).

# 4.2.1.1 UDP Binding

**[PRS\_SOMEIP\_00139]** [ The UDP binding of SOME/IP shall be achieved by transporting SOME/IP messages in UDP packets. | (RS SOMEIP 00010)

**[PRS\_SOMEIP\_00137]** [ SOME/IP protocol shall not restrict the usage of UPD fragmentation. | (RS SOMEIP 00010)

**[PRS\_SOMEIP\_00140]** [ The header format allows transporting more than one SOME/IP message in a single UDP packet. The SOME/IP implementation shall identify the end of a SOME/IP message by means of the SOME/IP length field. Based on the UDP length field, SOME/IP shall determine if there are additional SOME/IP messages in the UDP packet. | (RS SOMEIP 00010)

**[PRS\_SOMEIP\_00141]** [ Each SOME/IP payload shall have its own SOME/IP header. ] (RS\_SOMEIP\_00010, RS\_SOMEIP\_00027)

## 4.2.1.2 TCP Binding

The TCP binding of SOME/IP is heavily based on the UDP binding. In contrast to the UDP binding, the TCP binding allows much bigger SOME/IP messages and uses the robustness features of TCP (coping with loss, reorder, duplication, etc.).

In order to lower latency and reaction time, Nagle's algorithm should be turned off (TCP\_NODELAY).

**[PRS\_SOMEIP\_00706]**  $\lceil$  When the TCP connection is lost, outstanding requests shall be handled as timeouts.  $\rfloor$  (RS\_SOMEIP\_00010) Since TCP handles reliability, additional means of reliability are not needed.

**[PRS\_SOMEIP\_00707]** The client and server shall use a single TCP connection for all methods, events, and notifications of a service instance. When having more than one instance of a service a TCP connection per services instance is needed. 

(RS\_SOMEIP\_00010)

**[PRS\_SOMEIP\_00708]**  $\[ \]$  The TCP connection shall be opened by the client, when the first method call shall be transported or the client tries to receive the first notifications.  $\]$  (RS\_SOMEIP\_00010)



The client is responsible for reestablishing the TCP connection whenever it fails.

**[PRS\_SOMEIP\_00709]** [ The TCP connection shall be closed by the client, when the TCP connection is not required anymore. | (RS SOMEIP 00010)

**[PRS\_SOMEIP\_00710]** The TCP connection shall be closed by the client, when all Services using the TCP connections are not available anymore (stopped or timed out). | (RS\_SOMEIP\_00010)

**[PRS\_SOMEIP\_00711]** The server shall not stop the TCP connection when stopping all services. Give the client enough time to process the control data to shutdown the TCP connection itself. |(RS\_SOMEIP\_00010)

#### Rational:

When the server closes the TCP connection before the client recognized that the TCP is not needed anymore, the client will try to reestablish the TCP connection.

# 4.2.1.2.1 Allowing resync to TCP stream using Magic Cookies

**[PRS\_SOMEIP\_00154]** [ In order to allow testing tools to identify the boundaries of SOME/IP Message transported via TCP, the SOME/IP Magic Cookie Message (Figure 4.14) may be inserted into the SOME/IP messages over TCP message stream at regular distances. ] (RS\_SOMEIP\_00010)

# [PRS\_SOMEIP\_00160] [

The layout of the Magic Cookie Messages is shown in Figure 4.14. (RS SOMEIP 00010)



# Client → Server:

| 0 1 2 3 4 5 6 7                   | 8 9 10 11 12 13 14 15              | 16 17 18 19 20 21 22 23              | 24 25 26 27 | 28 29 30 31        | bit offset          |
|-----------------------------------|------------------------------------|--------------------------------------|-------------|--------------------|---------------------|
|                                   | Message ID (Service I<br>(= 0xFFF  | D / Method ID ) [32 bit]<br>F 0000 ) |             |                    |                     |
|                                   | Length<br>= 0x000                  | [32 bit]                             |             |                    |                     |
|                                   | Request ID (Client ID = 0xDEA      | / Session ID) [32 bit]<br>AD BEEF    |             |                    | red 🔻               |
| Protocol Version [8 bit]<br>=0x01 | Interface Version [8 bit]<br>=0x01 | Message Type [8 bit] =0x01           |             | ode [8 bit]<br>x00 | ▲ Covered by Length |

#### Server → Client

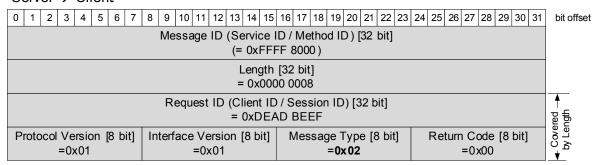


Figure 4.14: SOME/IP Magic Cookie Message for SOME/IP

## 4.2.1.3 Multiple Service-Instances

**[PRS\_SOMEIP\_00162]** [ Service-Instances of the same Service are identified through different Instance IDs. It shall be supported that multiple Service-Instances reside on different ECUs as well as multiple Service-Instances of one or more Services reside on one single ECU. | (RS\_SOMEIP\_00015)

**[PRS\_SOMEIP\_00163]** [ While different Services shall be able to share the same port number of the transport layer protocol used, multiple Service-Instances of the same service on one single ECU shall listen on different ports per Service-Instance. ] (RS\_SOMEIP\_00015) Rationale: While Instance IDs are used for Service Discovery, they are not contained in the SOME/IP header.

A Service Instance can be identified through the combination of the Service ID combined with the socket (i.e. IP-address, transport protocol (UDP/TCP), and port number). It is recommended that instances use the same port number for UDP and TCP. If a service instance uses UDP port x, only this instance of the service and not another instance of the same service should use exactly TCP port x for its services.



# 4.2.1.4 Transporting large SOME/IP messages of UDP (SOME/IP-TP)

The UDP binding of SOME/IP can only transport SOME/IP messages that fit directly into an IP packet. If larger SOME/IP messages need to be transported over UDP (e.g. of 32 KB) the SOME/IP Transport Protocol (SOME/IP-TP) shall be used. The SOME/IP message too big to be transported directly with the UDP binding shall be called "original" SOME/IP message. The "pieces" of the original SOME/IP message payload transported in SOME/IP-TP messages shall be called "segments".

Use TCP only if very large chunks of data need to be transported (> 1400 Bytes) and no hard latency requirements in the case of errors exists

**[PRS\_SOMEIP\_00720]** SOME/IP messages using SOME/IP-TP shall activate Session Handling (Session ID must be unique for the original message). (RS\_SOMEIP\_00010, RS\_SOMEIP\_00012)

**[PRS\_SOMEIP\_00721]**  $\lceil$  All SOME/IP-TP segments shall carry the Session ID of the original message; thus, they have all the same Session-ID.  $\rfloor$  (RS\_SOMEIP\_00010, RS\_SOMEIP\_00012)

**[PRS\_SOMEIP\_00722]**  $\lceil$  SOME/IP-TP segments shall have the TP-Flag of the Message Type set to 1.  $|(RS\_SOMEIP\_00010, RS\_SOMEIP\_00011)|$ 

# [PRS\_SOMEIP\_00723] [

SOME-IP-TP-Header is as shown in Figure 4.15. SOME/IP-TP segments shall have a TP header right after the SOME/IP header (i.e. before the SOME/IP payload) with the following structure (bits from highest to lowest):

- Offset [28 bits]
- Reserved Flag [1 bit]
- Reserved Flag [1 bit]
- Reserved Flag [1 bit]
- More Segments Flag [1 bit]

(RS SOMEIP 00010, RS SOMEIP 00027)



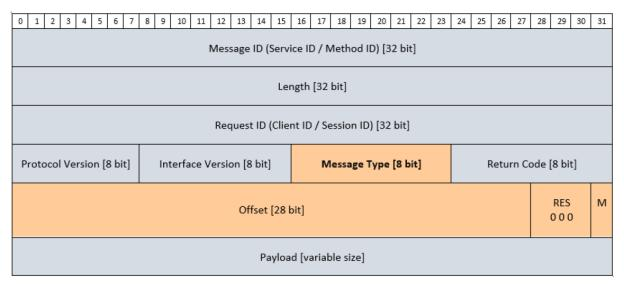


Figure 4.15: SOME/IP TP header

**[PRS\_SOMEIP\_00931]** SOME/IP-TP Header shall be encoded in network byte order (big endian). | (RS\_SOMEIP\_00027)

**[PRS\_SOMEIP\_00724]** [ The Offset field shall transport the upper 28 bits of a uint32. The lower 4 bits shall be always be interpreted as 0. ](RS\_SOMEIP\_00010, RS\_SOMEIP\_00027) Note:

This means that the offset field can only transport offset values that are multiples of 16 bytes.

**[PRS\_SOMEIP\_00725]** The Offset field of the TP header shall be set to the offset in bytes of the transported segment in the original message. \( \( (RS\_SOMEIP\_00010, RS\_SOMEIP\_00027) \)

**[PRS\_SOMEIP\_00726]**  $\[$  The Reserved Flags shall be set to 0 by the sender and shall be ignored (and not checked) by the receiver.  $\]$  (RS\_SOMEIP\_00010, RS\_SOMEIP\_00027)

**[PRS\_SOMEIP\_00727]**  $\[ \]$  The More Segments Flag shall be set to 1 for all segments but the last segment. For the last segment it shall be set to 0.  $\]$  (RS\_SOMEIP\_00010, RS\_SOMEIP\_00027)

**[PRS\_SOMEIP\_00728]** The SOME/IP length field shall be used as specified before. This means it covers the first 8 bytes of the SOME/IP header and all bytes after that. (RS\_SOMEIP\_00010, RS\_SOMEIP\_00027) **Note:** 

This means that for a SOME/IP-TP message transporting a segment, the SOME/IP length covers 8 bytes of the SOME/IP header, the 4 bytes of the TP header, and the segment itself.

**[PRS\_SOMEIP\_00729]** The length of a segment must reflect the alignment of the next segment based on the offset field. Therefore, all but the last segment shall have a length that is a multiple of 16 bytes.  $\[ (RS_SOMEIP_00010, RS_SOMEIP_00051) \]$ 



**[PRS\_SOMEIP\_00730]** Since UDP-based SOME/IP messages are limited to 1400 bytes payload, the maximum length of a segment that is correctly aligned is 1392 bytes. | (RS\_SOMEIP\_00010, RS\_SOMEIP\_00029, RS\_SOMEIP\_00051)

[PRS\_SOMEIP\_00731] [ SOME/IP-TP messages shall use the same Message ID (i.e. Service ID and Method ID), Request ID (i.e. Client ID and Session ID), Protocol Version, Interface Version, and Return Code as the original message. ] (RS SOMEIP 00010, RS SOMEIP 00051) Note:

As described above the Length, Message Type, and Payload are adapted by SOME/IP-TP.

# 4.2.1.4.1 Example

This example describes how an original SOME/IP message of 5880 bytes payload has to be transmitted. The Length field of this original SOME/IP message is set to 8 + 5880 bytes.




Figure 4.16: Example: Header of Original SOME/IP message

This original SOME/IP message will now be segmented into 5 consecutive SOME/IP segments. Every payload of these segments carries at most 1392 bytes in this example.

For these segments, the SOME/IP TP module adds additional TP fields (marked red). The Length field of the SOME/IP carries the overall length of the SOME/IP segment including 8 bytes for the Request ID, Protocol Version, Interface Version, Message Type and Return Code. Because of the added TP fields (4 bytes), this Length information is extended by 4 additional SOME/IP TP bytes.

The following figure provides an overview of the relevant SOME/IP header settings for every SOME/IP segment:



|                         | Length (Bytes)      | Message Type [TP-Flag] | Offset Value | More Segment Flag |
|-------------------------|---------------------|------------------------|--------------|-------------------|
|                         | 8 + 4 + 1392 = 1404 | _                      | 0            | 1                 |
| _                       | 8 + 4 + 1392 = 1404 | _                      | 87           | 1                 |
| 3 <sup>rd</sup> segment | 8 + 4 + 1392 = 1404 | TP-Flag = '1'          | 174          | 1                 |
| _                       | 8 + 4 + 1392 = 1404 | _                      | 261          | 1                 |
| 5th segment             | 8 + 4 + 312 = 324   | TP-Flag = '1'          | 348          | 0                 |

Figure 4.17: Example: Overview of relevant SOME/IP TP headers

#### Note:

Please be aware that the value provided within the Offset Field is given in units of 16 bytes, i.e.: The Offset Value of 87 correspond to 1392 bytes Payload.

The complete SOME/IP headers of the SOME/IP segments message will look like this in detail:

• The first 4 segments contain 1392 Payload bytes each with "More Segments Flag" set to '1':

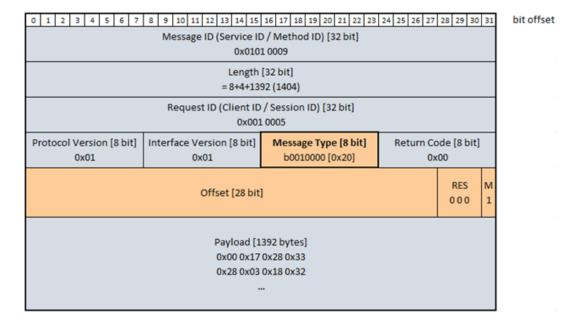


Figure 4.18: Example: Header of the SOME/IP segments

• The last segment (i.e. #5) contains the remaining 312 Payload bytes of the original 5880 bytes payload. This last segment is marked with "More Segments flag" set to '0'.



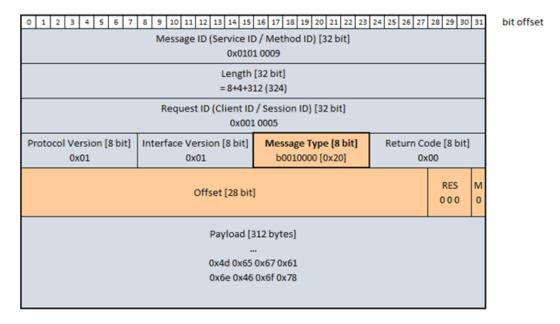


Figure 4.19: Example: Header of the last SOME/IP segment

# 4.2.1.4.2 Sender specific behavior

**[PRS\_SOMEIP\_00732]** [ The sender shall segment only messages that were configured to be segmented. | (RS\_SOMEIP\_00010, RS\_SOMEIP\_00051)

**[PRS\_SOMEIP\_00733]** [ The sender shall send segments in ascending order. ] (RS SOMEIP 00010, RS SOMEIP 00051)

**[PRS\_SOMEIP\_00734]**  $\[ \]$  The sender shall segment in a way that all segments with the More Segment Flag set to 1 are of the same size.  $\]$  (RS\_SOMEIP\_00010, RS\_SOMEIP\_00051)

**[PRS\_SOMEIP\_00735]** The sender shall try to maximize the size of segments within limitations imposed by this specification. | (RS\_SOMEIP\_00010, RS\_SOMEIP\_00051)

**[PRS\_SOMEIP\_00736]** [ The sender shall not send overlapping or duplicated segments. | (RS\_SOMEIP\_00010, RS\_SOMEIP\_00051)

# 4.2.1.4.3 Receiver specific behavior

**[PRS\_SOMEIP\_00738]** The receiver shall match segments for reassembly based on the configured values of Message-ID, Protocol-Version, Interface-Version and Message-Type (w/o TP Flag).  $](RS_SOMEIP_00010, RS_SOMEIP_00051)$ 

[PRS\_SOMEIP\_00740] \[ \text{ It shall be supported to reassemble multiple messages with the same Message ID but sent from different clients (difference in Sender IP, Sender



Port, or Client ID) in parallel. This should be controlled by configuration and determines the amount of "reassembly buffers". |(RS\_SOMEIP\_00010, RS\_SOMEIP\_00051)

**[PRS\_SOMEIP\_00741]** [ The Session ID shall be used to detect the next original message to be reassembled. | (RS SOMEIP 00010, RS SOMEIP 00051)

**[PRS\_SOMEIP\_00742]** The receiver shall start a new reassembly (and may be throw away old segments that were not successfully reassembled), if a new segment with a different Session-ID is received. |(RS\_SOMEIP\_00010, RS\_SOMEIP\_00051)

**[PRS\_SOMEIP\_00743]** The receiver should only reassemble up to its configured buffer size and skip the rest of the message. \( \( \lambda RS\_SOMEIP\_00010, \) \( RS\_SOMEIP\_00051 \)

**[PRS\_SOMEIP\_00744]**  $\[ \]$  Only correctly reassembled message of up to the configured size shall be passed to an application.  $\]$  (RS\_SOMEIP\_00010, RS\_SOMEIP\_00051) **Note:** 

This means that the implementation must make sure that all bytes of the message must be bytes that were received and reassembled correctly. Counting non-overlapping, non-duplicated bytes and comparing this to the length could be a valid check.

**[PRS\_SOMEIP\_00745]**  $\[ \]$  The Return Code of the last segment used for reassembly shall be used for the reassembled message.  $\]$  (RS\_SOMEIP\_00010, RS\_SOMEIP\_00051)

**[PRS\_SOMEIP\_00746]** During reassembling the SOME/IP TP segments into a large unsegmented message, the Message Type shall be adapted, the TP Flag shall be reset to 0.  $|(RS_SOMEIP_00010, RS_SOMEIP_00051)|$ 

**[PRS\_SOMEIP\_00747]**  $\[ \]$  The receiver shall support reassembly of segments that are received in ascending and descending order.  $\]$  (RS\_SOMEIP\_00010, RS\_SOMEIP\_00051)

**[PRS\_SOMEIP\_00748]** The receiver should use limited resources to support reassembly of reordered segments of a single original message. At least a reorder distance of 3 shall be supported (i.e. segments are allowed up to 3 positions away from their correct place in sequence).  $\[ |(RS_SOMEIP_00010, RS_SOMEIP_00051) \]$  **Note:** 

This could mean for example that the receiver can only desegment if segments are in order but it stores the last 4 segments and sorts them before trying to deserialize. Or it could mean that all segments are written into a buffer and 4 meta-data structures (e.g. start and length) to store which data of the buffer is valid are present.

**[PRS\_SOMEIP\_00749]** The receiver shall cancel desegmentation for a single original message, if missing segments of this original message are detected and resources do not permit to further wait on the segment (e.g. because the next message already starts or reorder distance is higher than expected).  $\[ |RS_SOMEIP_00010, RS_SOMEIP_00051 | Note: \]$ 

This means that reordering inside a single original message is allowed, if ressources permit this.



**[PRS\_SOMEIP\_00750]** [ Interleaving of different segmented messages using the same buffer (e.g. only the Session-ID and payload are different) is not supported. | (RS\_SOMEIP\_00010, RS\_SOMEIP\_00051)

# Note:

ing code.

This prohibits that equal events (same Message-ID, IP-Addresses, ports numbers, and transport protocol) arrive in the wrong order, when some of their segments get reordered.

**[PRS\_SOMEIP\_00751]** Reordering of segments of completely different original messages (e.g. Message ID is different) is not of concern since those segments go to different buffers. |(RS\_SOMEIP\_00010, RS\_SOMEIP\_00051)

**[PRS\_SOMEIP\_00752]** [ The receiver shall correctly reassemble overlapping and duplicated segments by overwriting based on the last received segment. ] (RS\_SOMEIP\_00010, RS\_SOMEIP\_00051)

**[PRS\_SOMEIP\_00753]** The receiver may cancel reassembly, if overlapping or duplicated segments change already written bytes in the buffer, if this feature can be turned off by configuration. |(RS\_SOMEIP\_00010, RS\_SOMEIP\_00051)

**[PRS\_SOMEIP\_00754]** The receiver shall be able to detect and handle obvious errors gracefully. E.g. cancel reassembly if segment length of a segment with MS=1 is not a multiple of 16.  $\int (RS_SOMEIP_00010, RS_SOMEIP_00051)$  **Note:** This means that buffer overflows or other malfunction shall be prevented by the receiv-

4.2.2 Request/Response Communication

# One of the most common communication patterns is the request/response pattern.

One communication partner (Client) sends a request message, which is answered by another communication partner (Server).

**[PRS\_SOMEIP\_00920]** \[ \text{For the SOME/IP request message the client has to do the following for payload and header:

- Construct the payload
- Set the Message ID based on the method the client wants to call
- Set the Length field to 8 bytes (for the part of the SOME/IP header after the length field) + length of the serialized payload
- Optionally set the Request ID to a unique number (shall be unique for client only)
- Set the Protocol Version according [PRS SOMEIP 00052]
- Set the Interface Version according to the interface definition
- Set the Message Type to REQUEST (i.e. 0x00)



• Set the Return Code to 0x00

(RS SOMEIP 00007)

**[PRS\_SOMEIP\_00921]** To construct the payload of a request message, all input or inout arguments of the method shall be serialized according to the order of the arguments within the signature of the method. | (RS\_SOMEIP\_00028, RS\_SOMEIP\_00007)

**[PRS\_SOMEIP\_00922]** The server builds the header of the response based on the header of the client's request and does in addition:

- Construct the payload
- take over the Message ID from the corresponding request
- Set the length to the 8 Bytes + new payload size
- take over the Request ID from the corresponding request
- Set the Message Type to RESPONSE (i.e. 0x80) or ERROR (i.e. 0x81)
- set Return Code to the return code of called method or in case of an Error message to a valid error code (see Table 4.12)

(RS SOMEIP 00007)

**[PRS\_SOMEIP\_00923]** \[ \text{To construct the payload of a response message, all output or inout arguments of the method shall be serialized according to the order of the arguments within the signature of the method. \( \] (RS\_SOMEIP\_00028, RS\_SOMEIP\_00007)

**[PRS\_SOMEIP\_00928]** A client shall ignore the reception of a response message with a specific Request ID, when the corresponding request message has not yet been sent completely. |(RS\_SOMEIP\_00007)

# 4.2.3 Fire&Forget Communication

Requests without response message are called fire&forget.

**[PRS\_SOMEIP\_00924]** For the SOME/IP request-no-return message the client has to do the following for payload and header:

- Construct the payload
- Set the Message ID based on the method the client wants to call
- Set the Length field to 8 bytes (for the part of the SOME/IP header after the length field) + length of the serialized payload



- Optionally set the Request ID to a unique number (shall be unique for client only)
- Set the Protocol Version according [PRS SOMEIP 00052]
- Set the Interface Version according to the interface definition
- Set the Message Type to REQUEST\_NO\_RETURN (i.e. 0x01)
- Set the Return Code to 0x00

(RS SOMEIP 00006)

**[PRS\_SOMEIP\_00171]** Fire & Forget messages shall not return an error. Error handling and return codes shall be implemented by the application when needed. *(RS\_SOMEIP\_00006)* 

#### 4.2.4 Notification Events

Notifications describe a general Publish/Subscribe-Concept. Usually the server publishes a service to which a client subscribes. On certain cases the server will send the client an event, which could be for example an updated value or an event that occurred.

SOME/IP is used only for transporting the updated value and not for the publishing and subscription mechanisms. These mechanisms are implemented by SOME/IP-SD.

**[PRS\_SOMEIP\_00925]** For the SOME/IP notification message the client has to do the following for payload and header:

- Construct the payload
- Set the Message ID based on the event the server wants to send
- Set the Length field to 8 bytes (for the part of the SOME/IP header after the length field) + length of the serialized payload
- Set the Client ID to  $0 \times 00$ . Set the Session ID according to [PRS\_SOMEIP\_00932], [PRS\_SOMEIP\_00933], and [PRS\_SOMEIP\_00521]. In case of active Session Handling the Session ID shall be incremented upon each transmission.
- Set the Protocol Version according [PRS\_SOMEIP\_00052]
- Set the Interface Version according to the interface definition
- Set the Message Type to NOTIFICATION (i.e. 0x02)
- Set the Return Code to 0x00

(RS SOMEIP 00004)

**[PRS\_SOMEIP\_00926]** The payload of the notification message shall consist of the serialized data of the event. | (RS SOMEIP 00004)



**[PRS\_SOMEIP\_00930]** \[ \text{ When more than one subscribed client on the same ECU exists, the system shall handle the replication of notifications in order to save transmissions on the communication medium. \( \leftilde{(RS SOMEIP 00042)} \)

This is especially important, when notifications are transported using multicast messages.

# 4.2.4.1 Strategy for sending notifications

For different use cases different strategies for sending notifications are possible. The following examples are common:

- Cyclic update send an updated value in a fixed interval (e.g. every 100 ms for safety relevant messages with Alive)
- Update on change send an update as soon as a "value" changes (e.g. door open)
- Epsilon change only send an update when the difference to the last value is greater than a certain epsilon. This concept may be adaptive, i.e. the prediction is based on a history; thus, only when the difference between prediction and current value is greater than epsilon an update is transmitted.

### 4.2.5 Fields

A field represents a status and has a valid value. The consumers subscribing for the field instantly after subscription get the field value as an initial event.

**[PRS\_SOMEIP\_00179]** A field shall be a combination of getter, setter and notification event. | (RS\_SOMEIP\_00009)

**[PRS\_SOMEIP\_00180]** A field without a setter and without a getter and without a notifier shall not exist. The field shall contain at least a getter, a setter, or a notifier. (RS\_SOMEIP\_00009)

**[PRS\_SOMEIP\_00181]** The getter of a field shall be a request/response call that has an empty payload in the request message and the value of the field in the payload of the response message. |(RS\_SOMEIP\_00009)

**[PRS\_SOMEIP\_00182]** The setter of a field shall be a request/response call that has the desired value of the field in the payload of the request message and the value that was set to the field in the payload of the response message. 

[RS\_SOMEIP\_00009]

## Note:

If the value of the request payload was adapted (e.g. because it was out of limits) the adapted value will be transported in the response payload.



**[PRS\_SOMEIP\_00909]** [ The notifier shall send an event message that transports the value of the field to the client when the client subscribes to the field. ] (RS SOMEIP 00002, RS SOMEIP 00009)

**[PRS\_SOMEIP\_00183]** The notifier shall send an event message that transports the value of a field on change and follows the rules for events.  $\ \ |(RS_SOMEIP_00005, RS_SOMEIP_00009)|$ 

# 4.2.6 Error Handling

Error handling can be done in the application or the communication layer below. Therefore SOME/IP supports two different mechanisms:

- Return Codes in the Response Messages of methods
- Explicit Error Messages

Which one of both is used, depends on the configuration.

**[PRS\_SOMEIP\_00901]** \( \text{Return Codes in the Response Messages of methods shall be used to transport application errors and the response data of a method from the provider to the caller of a method. \( (RS SOMEIP 00008) \)

#### Note:

Please be aware that return codes of the Request and Response methods are not treated as errors from the point of view of SOME/IP. This means that the message type is still  $0 \times 80$  if a request/response method exits with a return code not equal to  $0 \times 00$  (message type is still  $0 \times 80$  if ApplicationError of AUTOSAR ClientServerOperation is different from E OK).

**[PRS\_SOMEIP\_00902]** [ Explicit Error Messages shall be used to transport application errors and the response data or generic SOME/IP errors from the provider to the caller of a method. |(RS\_SOMEIP\_00008)

**[PRS\_SOMEIP\_00903]**  $\lceil$  If more detailed error information need to be transmitted, the payload of the Error Message (Message Type  $0 \times 81$ ) shall be filled with error specific data, e.g. an exception string. Error Messages shall be sent instead of Response Messages.  $\rfloor$  (RS\_SOMEIP\_00008)

This can be used to handle all different application errors that might occur in the server. In addition, problems with the communication medium or intermediate components (e.g. switches) may occur, which have to be handled e.g. by means of reliable transport.

All messages have a return code field in their header. (See chapter 4.1.1)

**[PRS\_SOMEIP\_00904]**  $\lceil$  Only responses (Response Messages (message type  $0 \times 80$ ) and Error Messages (message type  $0 \times 81$ ) shall use the return code field to carry a return code to the request (Message Type  $0 \times 00$ ) they answer. |(RS SOMEIP 00008)|



**[PRS\_SOMEIP\_00905]**  $\lceil$  All other messages than 0x80 and 0x81 (see Chapter 4.1.1.6) shall set this field to 0x00.  $\rfloor$  (RS\_SOMEIP\_00008)

#### **4.2.6.1 Return Code**

[PRS\_SOMEIP\_00187] [ The return code shall be UINT8. ] (RS\_SOMEIP\_00008) [PRS\_SOMEIP\_00191] [ Currently defined Return Codes are shown in Table 4.12 | (RS\_SOMEIP\_00008, RS\_SOMEIP\_00024)

| ID     | Name                          | Description   |
|--------|-------------------------------|---|
| 0x00   | E_OK                          | No error occurred   |
| 0x01   | E_NOT_OK                      | An unspecified error occurred   |
| 0x02   | E_UNKNOWN_SERVICE             | The requested Service ID is unknown.  |
| 0x03   | E_UNKNOWN_METHOD              | The requested Method ID is unknown. Service ID is known.  |
| 0x04   | E_NOT_READY                   | Service ID and Method ID are known. Application not running.                                      |
| 0x05   | E_NOT_REACHABLE               | System running the service is not reachable (internal error code only).                           |
| 0x06   | E_TIMEOUT                     | A timeout occurred (internal error code only).  |
| 0x07   | E_WRONG_PROTOCOL_<br>VERSION  | Version of SOME/IP protocol not supported   |
| 0x08   | E_WRONG_INTERFACE_<br>VERSION | Interface version mismatch  |
| 0x09   | E_MALFORMED_MESSAGE           | Deserialization error, so that payload cannot be deserialized.                                    |
| 0x0a   | E_WRONG_MESSAGE_TYPE          | An unexpected message type was received (e.g. REQUEST_NO_RETURN for a method defined as REQUEST.) |
| 0x0b - | RESERVED                      | Reserved for generic SOME/IP errors. These errors   |
| 0x1f   |                               | will be specified in future versions of this document.  |
| 0x20 - | RESERVED                      | Reserved for specific errors of services and meth-  |
| 0x5E   |                               | ods. These errors are specified by the interface specification.                                   |

**Table 4.12: Return Codes** 

Generation and handling of return codes shall be configurable.

**[PRS\_SOMEIP\_00539]**  $\lceil$  A SOME/IP error message (i.e. return code  $0 \times 01 - 0 \times 1f$ ) shall not be answered with an error message.  $\rfloor$  (RS\_SOMEIP\_00008)

## 4.2.6.2 Error Message

For more flexible error handling, SOME/IP allows a different message layout specific for Error Messages instead of using the message layout of Response Messages.



The recommended layout for the exception message is the following:

- Union of specific exceptions. At least a generic exception without fields needs to exist.
- Dynamic Length String for exception description.

Rationale: The union gives the flexibility to add new exceptions in the future in a typesafe manner. The string is used to transport human readable exception descriptions to ease testing and debugging.

**[PRS\_SOMEIP\_00188]** [ The receiver of a SOME/IP message shall not return an error message for events/notifications. | (RS\_SOMEIP\_00008)

**[PRS\_SOMEIP\_00189]** The receiver of a SOME/IP message shall not return an error message for fire&forget methods. | (RS\_SOMEIP\_00008)

**[PRS\_SOMEIP\_00537]** The receiver of a SOME/IP message shall not return an error message for events/notifications and fire&forget methods if the Message Type is set incorrectly to Request or Response. | (RS\_SOMEIP\_00008)

**[PRS\_SOMEIP\_00190]** For Request/Response methods the error message shall copy over the fields of the SOME/IP header (i.e. Message ID, Request ID, and Interface Version) but not the payload. In addition Message Type and Return Code have to be set to the appropriate values. | (RS\_SOMEIP\_00008)

# 4.2.6.3 Error Processing Overview

[PRS\_SOMEIP\_00576] [ Error handling shall be based on the message type received (e.g. only methods can be answered with a return code) and shall be checked in a defined order of [PRS\_SOMEIP\_00195]. | (RS\_SOMEIP\_00008, RS\_SOMEIP\_00014)

**[PRS\_SOMEIP\_00910]** \[ \text{For SOME/IP messages received over UDP, the following shall be checked:

- The UDP datagram size shall be at least 16 Bytes (minimum size of a SOME/IP message)
- The value of the length field shall be less than or equal to the remaining bytes in the UDP datagram payload

If one check fails, a malformed error shall be issued. \( \] (RS\_SOMEIP\_00008, RS SOMEIP 00014)

# [PRS\_SOMEIP\_00195] [

shall SOME/IP be checked based messages on the error process-4.20. shown in Figure This does not include the ina as application handling based error but just covers the error handling



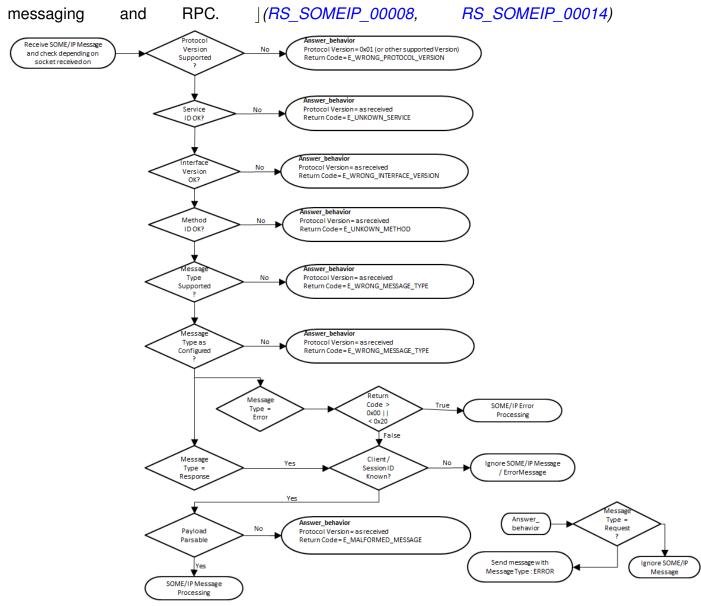


Figure 4.20: Message Validation and Error Handling in SOME/IP

**[PRS\_SOMEIP\_00614]** [ When one of the errors specified in [PRS\_SOMEIP\_00195] occurs while receiving SOME/IP messages over TCP, the receiver shall check the TCP connection and shall restart the TCP connection if needed. ] (RS\_SOMEIP\_00008, RS\_SOMEIP\_00014) Rational:

Checking the TCP connection might include the following:

- Checking whether data is received for e.g. other Eventgroups.
- Sending out a Magic Cookie message and waiting for the TCP ACK.
- Reestablishing the TCP connection



# 4.2.6.4 Communication Errors and Handling of Communication Errors

When considering the transport of RPC messages different reliability semantics exist:

- Maybe the message might reach the communication partner
- At least once the message reaches the communication partner at least once
- Exactly once the message reaches the communication partner exactly once

When using the above terms, in regard to Request/Response the term applies to both messages (i.e. request and response or error).

While different implementations may implement different approaches, SOME/IP currently achieves "maybe" reliability when using the UDP binding and "exactly once" reliability when using the TCP binding. Further error handling is left to the application.

For "maybe" reliability, only a single timeout is needed, when using request/response communication in combination of UDP as transport protocol. Figure 4.21 shows the state machines for "maybe" reliability. The client's SOME/IP implementation has to wait for the response for a specified timeout. If the timeout occurs SOME/IP shall signal E TIMEOUT to the client application.

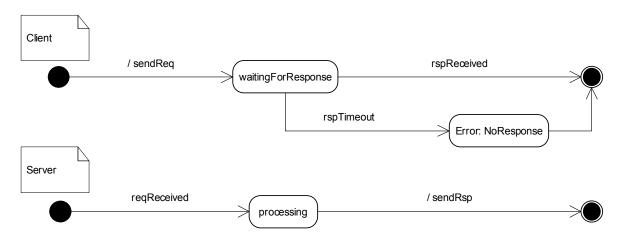


Figure 4.21: State Machines for Reliability "Maybe"

For "exactly once" reliability the TCP binding may be used, since TCP was defined to allow for reliable communication.

# 4.3 Compatibility Rules for Interface Version

The Interface Version identifies the Payload format. The Payload format is affected by

- the Service Interface specification
- the serialization configuration (e.g. usage of variable size arrays, size of length fields, padding, TLV, SOME/IP-TP).



**[PRS\_SOMEIP\_00937]**  $\lceil$  The Interface Version shall be increased for any of the following reasons:

- incompatible changes in the Payload format
- incompatible changes in the service behaviour
- required by application design

](RS\_SOMEIP\_00003)

Note: The Interface Version shall not be increased for compatible changes in the Payload format.

**[PRS\_SOMEIP\_00938]**  $\lceil$  The rules in Table 4.13 shall define the compatibility of changes of the payload format. For complex data types the rules shall be applied recursively.  $\times$  denotes a compatible change, an empty cell denotes an incompatible change.  $\mid$  (RS\_SOMEIP\_00003)

#### Note:

This table is based on the specification of the SOME/IP protocol. As a rule of thumb, interfaces are compatible if the receiver of data finds all expected information on the expected locations.

|   |         | Classes of Protocol / Serialization bilities |         |                                 |         |                       |         |         |
|---|---------|--|---------|---------------------------------|---------|-----------------------|---------|---------|
|   |         | Serialization withoutlength fields           |         | Serialization withlength fields |         | Serialization withTLV |         |         |
| Change of Interface   | Provide | Require                                      | Provide | Require                         | Provide | Require               | Provide | Require |
| Add a struct member <b>not</b> to the end of the struct     |         |  |         |                                 | Х       |                       | Х       | Х       |
| Add a struct member to the end of the toplevel struct       | Х       |  | Х       |                                 | Х       |                       | Х       | Х       |
| Add a struct member to the end of a sub-struct              |         |  | Х       |                                 | Х       |                       | Х       | Х       |
| Remove struct member <b>not</b> from the end of the struct  |         |  |         |                                 |         | Х                     | Х       | Х       |
| Remove struct member from the end of the toplevel struct    |         | Х  |         | Х                               |         | Х                     | Х       | Х       |
| Remove struct member from the end of a sub-struct           |         |  |         | Х                               |         | Х                     | Х       | Х       |
| Reorder struct members                                      |         |  |         |                                 | Х       | Х                     | Х       | Х       |
| Change the non-highest union member (redefine or remove)    |         |  |         |                                 |         |                       |         |         |
| Add a new union member with previously unused type selector |         | Х  |         | Х                               |         | Х                     |         | Х       |
| Remove union member with highest type selector              | Х       |  | Х       |                                 | Х       |                       | Х       |         |



|   |                                    | Classes of Protocol / Serialization Cabilities |          |        |                    |     |                                     |   |
|---|------------------------------------|--|----------|--------|--------------------|-----|-------------------------------------|---|
|   | Serialization withoutlength fields |  |          |        | ., .,              |     | oriolisasion with TI V and outlined | ספרומונגמווטוו שונוו ובע מווט טףנוטוומו ווופוווטפוס |
|   | Provide                            | Require<br>Provide<br>Require                  |          | equire | Provide<br>Require |     | Provide                             | Require   |
| Change of Interface   | ā                                  | ď  | <u> </u> | ď      | ٩                  | ď   | - ي                                 | ď   |
| Change of data type:  |                                    |  |          |        |                    |     |                                     |   |
| to a larger one (e.g. uint8 to uint16)  |                                    |  |          |        |                    |     |                                     |   |
| to a smaller one (e.g. uint16 to uint8  |                                    |  |          |        |                    |     |                                     |   |
| to a semantically different one (e.g. integer to struct, integer to float, string to string with different character size)                                      |                                    |  |          |        |                    |     |                                     |   |
| byte order  |                                    |  |          |        |                    |     |                                     |   |
| <ul> <li>number of dimensions of arrays</li> </ul>  |                                    |  |          |        |                    |     |                                     |   |
| size of length field of array, struct or union type selector  |                                    |  |          |        |                    |     |                                     |   |
| Add new enumeration values  |                                    | Х  |          | Х      |                    | Х   |                                     | Х   |
| Change existing enumeration values  |                                    |  |          |        |                    |     |                                     |   |
| Remove enumeration values   | Х                                  |  | Х        |        | Х                  |     | Х                                   |   |
| Change length of fixed size string or array   |                                    |  | N/A      | N/A    | N/A                | N/A | N/A                                 | N/A   |
| Decrease maximum length of variable size string   | N/A                                | N/A  | Х        |        | Х                  |     | Х                                   |   |
| Increase maximum length of variable size string   | N/A                                | N/A  |          | Х      |                    | Х   |                                     | X   |
| Change maximum length of variable size array  | N/A                                | N/A  | Х        | Х      | Х                  | Х   | Х                                   | Х   |
| Add argument <b>not</b> to the end of the argument list of a method request Remove argument <b>not</b> from the end of the argument list of a method reponse    |                                    |  |          |        |                    | Х   | Х                                   | Х   |
| Add argument to the end of the argument list of a method request Remove argument from the end of the argument list of a method reponse                          |                                    | Х  |          | Х      |                    | Х   | Х                                   | Х   |
| Remove argument <b>not</b> from the end of the argument list of a method request Add argument <b>not</b> from the end of the argument list of a method response |                                    |  |          |        | Х                  |     | Х                                   | Х   |
| Remove argument from the end of the argument list of a method request Add argument from the end of the argument list of a method response                       | х                                  |  | Х        |        | Х                  |     | Х                                   | Х   |
| Reorder arguments of methods  |                                    |  |          |        | Х                  | Х   | Х                                   | Х   |
| Change optionality of argument  | N/A                                | N/A  | N/A      | N/A    | N/A                | N/A |                                     |   |
| Change the return type of a method (e.g void to uint8)  |                                    |  |          |        |                    |     |                                     |   |
| Add return codes of a method  |                                    | Х  |          | Х      |                    | Х   |                                     | Х   |
| Remove return codes of a method   | Х                                  |  | Х        |        | Χ                  |     | Х                                   |   |
| Change of the name of a service interface, method or event  | Х                                  | Х  | Х        | Х      | Х                  | Х   | Х                                   | Х   |
| Add event ot eventgroup   | Х                                  |  | Х        |        | Х                  |     | Х                                   |   |
| Remove event from eventgroup  |                                    | Х  |          | Х      |                    | Х   |                                     | Х   |
| Add setter or getter to a field Remove notifier from a field  | Х                                  |  | Х        |        | Х                  |     | Х                                   |   |



|  | Classes of Protocol / Serialization bilities |         |                                 |         |                        |         |   | apa-  |
|--|--|---------|---------------------------------|---------|------------------------|---------|---|---|
|  | Serialization withoutlength fields           |         | Serialization withlength fields |         | Serialization with TLV |         | Socialistic bus With TI V and continual | ספוומווצמווסו אוווו דע מווס סטווסוומו ווופוווספוט |
| Change of Interface  | Provide                                      | Require | Provide                         | Require | Provide                | Require | Provide                                 | Require   |
| Remove setter or getter from a field<br>Add notifier to a field            |  | х       |                                 | Х       |                        | Х       |   | х   |
| Extend service interface by new method, event or field                     | Х  |         | Х                               |         | Х                      |         | Х                                       |   |
| Remove method, event or field from a service interface                     |  | Х       |                                 | Х       |                        | Х       |   | Х   |
| Change Method ID or Event ID   |  |         |                                 |         |                        |         |   |   |
| Change data ID of argument<br>Reuse data ID of repviously removed argument | N/A  | N/A     | N/A                             | N/A     |                        |         |   |   |

**Table 4.13: Payload Compatibility Rules** 



# 5 Configuration Parameters

Configuration Parameters are not handled and described in this document.



# 6 Protocol usage and guidelines

# 6.1 Choosing the transport protocol

SOME/IP supports User Datagram Protocol (UDP) and Transmission Control Protocol (TCP). While UDP is a very lean transport protocol supporting only the most important features (multiplexing and error detecting using a checksum), TCP adds additional features for achieving a reliable communication. TCP not only handles bit errors but also segmentation, loss, duplication, reordering, and network congestion.

Inside a vehicle many applications requires very short timeout to react quickly. These requirements are better met using UDP because the application itself can handle the unlikely event of errors. For example, in use cases with cyclic data it is often the best approach to just wait for the next data transmission instead of trying to repair the last one. The major disadvantage of UDP is that it does not handle segmentation. Hence, only being able to transport smaller chunks of data.

#### Guideline:

- Use TCP only if very large chunks of data need to be transported (> 1400 Bytes) and no hard latency requirements in the case of errors exists
- Use UDP if very hard latency requirements (<100ms) in case of errors is needed
- Use UDP together with SOME/IP-TP if very large chunks of data need to be transported (> 1400 Bytes) and hard latency requirements in the case of errors exists
- Try using external transport or transfer mechanisms (Network File System, APIX link, 1722, ...) when they are more suited for the use case. In this case SOME/IP can transport a file handle or a comparable identifier. This gives the designer additional freedom (e.g. in regard to caching).

The transport protocol used is specified by the interface specification on a per-message basis. Methods, Events, and Fields should commonly only use a single transport protocol.

# 6.2 Transporting CAN and FlexRay Frames

SOME/IP should allow to tunnel CAN and FlexRay frames. However, the Message ID space needs to be coordinated between both use cases. The full SOME/IP Header shall be used for transporting/tunneling CAN/FlexRay.



# 6.3 Insert Padding for structs

If padding is necessary, the designer of the interface shall Insert reserved/padding elements in the the definition of the data types if needed for alignment, since the SOME/IP implementation shall not automatically add such padding.



# 7 References

# **Bibliography**

[1] Glossary AUTOSAR\_TR\_Glossary